

### Quick Start Guide

Smart Motion Sensor

Setup Video

Scan QR code or visit https://www.tp-link.com/support/ setup-video/#smart-sensors



App Store

Google Play

A Tapo Hub is required. Make sure your Tapo Hub is successfully added via the Tapo app.

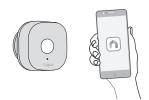
#### 1 Power Up Your Sensor

Remove the battery insulation tab to power up your sensor. The LED should blink. Note: If the LED is not blinking, refer to the reverse side for reset instructions.

# 

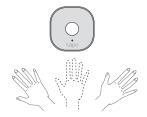
#### 2 Set Up Your Sensor

Open the Tapo app and tap the ⊕ button. Select **Sensors** and then your model. Follow the app instructions to complete setup.



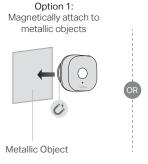
## 3 Test Your Sensor

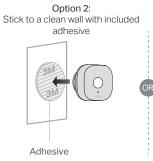
Take your sensor to the preferred location and wave your hand in front of the sensor to test it. The Tapo app should show if the sensor is triggered.



#### 4 Place Your Sensor

The installation height should not be higher than 6.56 ft (2 m).



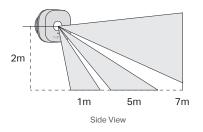


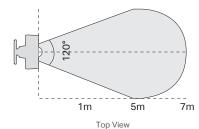
Option 3: Place it on a shelf or table



#### Detection Area

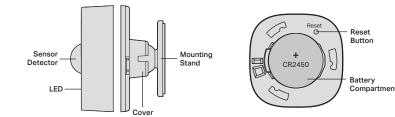
The sensor should be aligned with the detection area and placed as close as possible to the edge of a table or cabinet.

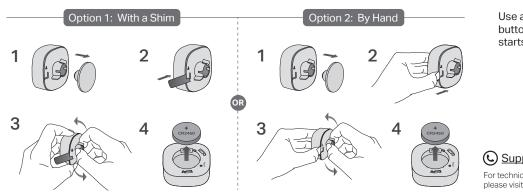




#### Meet Your Motion Sensor

The Motion Sensor detects movement in a certain area and triggers different actions in response. This makes your home safer and smarter.





How to replace the battery

#### How to reset your sensor

Use a pin to press and hold the Reset button for 5 seconds until the front LED starts blinking.



Support

## 

- INGESTION HAZARD: This product contains a button cell or coin batter
- **DEATH** or serious injury can occur if ingested.
- A swallowed button cell or coin battery can cause Internal Chemical Burns in as little as 2 hours.
- KEEP new and used batteries OUT OF REACH of CHILDREN
- Seek immediate medical attention if a battery is suspected to be swallowed or inserted inside any part of the body.
- If the battery compartment does not close securely, stop using the product and keep it away from children.



Explanation of the symbol on the product

Warning! This product contains a button cell or coin battery. Avoid ingestion hazard. Death or serious injury can occur if ingested.

CAUTION!

replacement of a battery with an incorrect type that can defeat a

Avoid disposal of a battery into fire or a bot oven, or mechanically crushin cutting of a battery, that can result in an explosion

or the leakage of flammable liquid or gas

#### CAUTION!

ŧ

Risk of explosion if the battery is replaced by an incorrect type

to local regulations and keep away from children. Do NOT dispose of natteries in household trash or incineral

 Even used batteries may cause severe injury or death This product includes button/coin cell batteries of type CR2450 e) The nominal voltage of the button/coin cell batteries is +3 f) Non-rechargeable batteries are not to be recharged.
g) Do not force discharge, recharge, disassemble, heat above 60°C/140°F or incinerate. Doing so may result in injury due to venti Do not mix old and new batteries, different brands or types of batteries, suc as alkaline, carbon-zinc, or rechargeable batteries emove and immediately recycle or dispose of batteries from equipment p used for an extended period of time according to local regulation

not close securely, stop using the product, remove the batteries from children.

#### Safety Information

Keep the device away from water, fire, humidity or hot environment Do not attempt to disassemble, repair, or modify the device. If you need service, please

To not use the device where wireless devices are not allowed cannot guarantee that no accidents or damage will occur due to improper use of the device. Please use this product with care and operate at your own ris

For EU/UK Region:

Operating Frequency / Nominal Operating Frequency / Max Output Power 863~865MHz / 863 35MHz / 25mW (ern) 868~868 6MHz / 868.35MHz / 25mW (e.r.p)

TP-Link hereby declares that the device is in compliance with the essentia requirements and other relevant provisions of directives 2014/53/EU. 2011/65/EU and (EU) 2015/863. The original EU declaration of conformity may be found at

https://www.tapo.com/en/support/c

2-Link hereby declares that the device is in compliance with the essentia quirements and other relevant provisions of the Radio Equipmen. The original UK declaration of conformity may be found at https://www.tapo.com/support/ukca

