

Contents



II. Event Information

Agenda

Requirement Dead-Line

Set Up & Preparation Time

Booth Design & Item

FAQ

Contact Info



I. OVERVIEW

Samsung Foundry Forum & SAFE™ Forum 2024 KR

- Date: 9th July 2024 (SAFE™ Forum 08:30-13:20 / SFF 13:30-17:30)
- Venue: Coex Auditorium(3F)

* The partner booth will be operated all day, from SAFE Forum to SFF.(Lunch meal provided.)







AGENDA (SAFE™ Forum)

- Attendees will visit booth during the blue-colored time slot

Time		Agenda	
08:30 ~ 09:30	60′	Registration	
09:30 ~ 09:40	10′	Welcome Remarks	
09:40 ~ 09:55	15′	Guest Speech	* _ * _ * _ * _ * _ * _ * _ * _ * _ * _
09:55 ~ 10:55	60′	Tech Session	+ 1
10:55 ~ 11:10	15′	Break	
11:10 ~ 12:25	75′	Tech Session	* + 1 + 1
12:25 ~ 12:30	5′	Closing Remarks	
12:30 ~ 13:20	50′	Registration & Networking Lunch	

- The program may be subject to change
- Please remain occupied your booth during that time

AGENDA (SFF)

- Attendees will visit booth during the blue-colored time slot

Time		Agenda
13:30 ~ 13:35	5′	Welcome Remarks
13:35 ~ 13:50	15′	Samsung Keynote
13:50 ~ 14:00	10′	Guest Speech I to The Company of the
14:00 ~ 14:10	10′	Guest Speech II
14:10 ~ 14:20	10′	Guest Speech III
14:20 ~ 14:55	35′	Samsung Al Solutions
14:55 ~ 15:15	20′	Break
15:15 ~ 15:55	40′	Process Technology
15:55 ~ 16:10	15′	Manufacturing Excellence
16:10 ~ 16:25	15′	Design Platform
16:25 ~ 16:35	10′	Business & Customers
16:35 ~ 16:40	5′	Closing Remarks
16:40 ~ 17:30	50′	Partner Pavilion & Networking

- The program may be subject to change
- Please remain occupied your booth during that time

REQUIREMENT DEAD-LINE

- Submit the company logo and booth material by 20th June to partner portal Partner Portal URL: https://samsungfoundryevent.atlassian.net/servicedesk/customer/portals

Logo should be . Al, . PSD (higher than CS4) format , CMYK type Alternative . JPG (higher than 5000x2000px, 140dpi) format

SET UP / PREPARATION TIME

- Set up / Preparation / Maintenance 9th July, 07:00-08:00
- Clean-up 9th July, 18:00-19:00
- We recommend bring the backup version on the event day by yourself through USB or laptop.
- All partner booths must be ready by 8:00 a.m. Set-up and clean-up should be done in scheduled time.

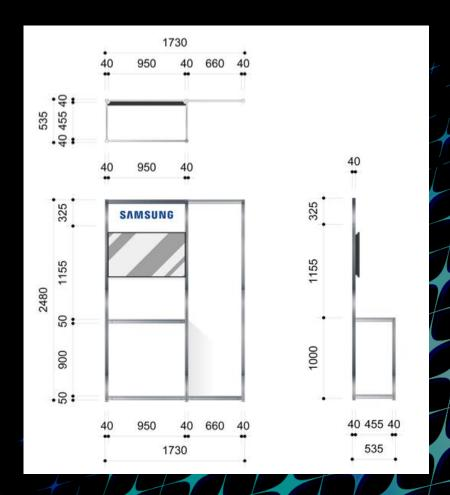
BOOTH DETAILS



BOOTH DETAILS

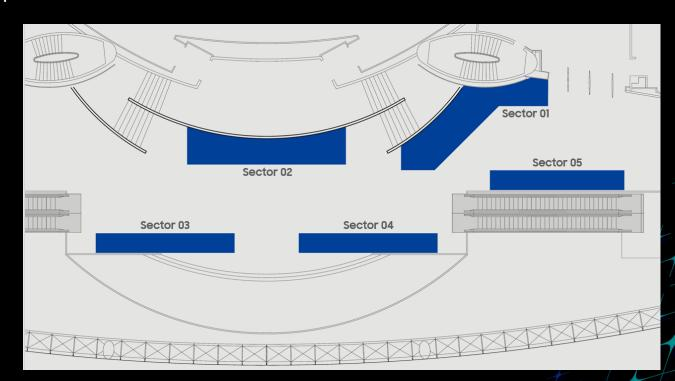
- Please bring your own laptop and mouse to connect to the monitor.
- Please check if your laptop supports HDMl connection.
- Please bring any adapters or dongle your laptop computer may need.

Provided booth equipment	Detail	What you need to bring
Partner Booth	W990mm x L495mm H:2480mm * Table : W990mm x L495mm	1. Laptop
LCD TV	1. 43inch 2. HDMI cable / HDMI to C type cable 3. USB connection 4. Power Strip	2. Adapters or dongle for your laptop3. USB drive with backup presentation4. Giveaway in your booth (optional)



BOOTH DETAILS

- Partner booth is placed in a blue area



- Your booth location will be assigned by Samsung.
- Please be mindful of the space provided. No use of any space other than the provided booth will be allowed.
- No standalone banner stands or literature stands. All activities must be contained on the booth countertop.

FAQ

Q: Parking availability

Available. We will provide the all-day parking ticket.

Q: Wireless Internet availability

Available. But public Wi-Fi may be slow, a portable hotspot is recommended.

Q: Registration

We will register all booth duties for SAFE™ Forum.

Q: Can I select the booth position?

Sorry, the booth will be positioned in advance.

Q: Set-up Deadline

All partner booths must be ready by 8:00 a.m.



Contact Info

Taeil Kim


ti1207.kim@samsung.com

Seojoung Park

sjsj522.park@samsung.com

Don Kim

eastsky.kim@samsung.com



SAMSUNG