

NEW YORK JETS MEDIA INFORMATION

Published by the New York Jets LLC. Copyright 2024 New York Jets LLC. All Rights Reserved.

CONTRIBUTORS: Kweku Achenie, Nicole Boldrin, Danielle Bonnett, Patrick Campbell, Nick Filis, MacKenzie Fuller, Eric Gelfand, Meghan Gilmore, Elijah Hodges, Jesse Linder, Faythe Mundell, Jose Rey, Julianna Smith, Ryan Stefanacci, Jared Winley

PHOTOGRAPHY: Shari Blige, Sarah Snyder, Dan Szpakowski

ADDITIONAL PHOTOS: AP Images, Getty Images, Al Pereira, Jose Rey, Matthew Swensen, Pro Football Hall of Fame. Every effort has been made to properly credit the source of the photography.

DESIGN: Danielle Bonnett, Jose Rey

COMMUNICATIONS CENTER

To assist in covering the team, the Jets communications staff established the New York Jets Communications Center (https://nfl.omgsports.com/).

Username: jetsmedia

Password: nyiets

A convenient, easy-to-use resource for media, the site will provide regularly updated access to:

- Media Schedules
- Press Releases
- Jets in the Community News
- · Rosters & Pronunciations
- Player & Coach Bios
- New York Jets Media Information
- NFL Record & Fact Book
- · Player/Coach Availability Video & Transcripts
- Statistics
- Game Releases

The Communications Center also serves as a gameday resource, where media can access flip cards, in-game stats as well as gamebooks, postgame notes and quotes.

CREDENTIAL INFORMATION

To request credentials for single games, please reach out to nyjcommunications@jets.nfl.com.

The deadline for requests is Tuesday at noon of that particular game week.

COMMUNICATIONS STAFF



SENIOR VICE PRESIDENT



VICE PRESIDENT



SENIOR DIRECTOR



BONNETT



MANAGER

COORDINATOR



KWEKU ACHENIE SEASONAL ASSISTANT



BOLDRIN

SEASONAL
ASSISTANT



PATRICK CAMPBELL SEASONAL



JULIANNA SMITH



NYJCOMMUNICATIONS@JETS.NFL.COM



NEWYORKJETS.COM





@NYJETSPR





@NYJETS



jetBlue

PRESEASON







REGULAR SEASON





































BUY TICKETS NYJETS.COM/TICKETS



| JETS IN THE COMMUNITY5 | ATHLETIC CARE & |
|---|--------------------------|
| ATLANTIC HEALTH JETS TRAINING CENTER 12 | |
| METLIFE STADIUM14 | PERFORMANCE ST |
| STAFF DIRECTORY18 | MIKE NICOLINI |
| EXECUTIVE STAFF | DAVID ZUFFELATO |
| | DR. OMAR AHMAD |
| ROBERT WOOD JOHNSON22 | ALEXANDER CARNALL |
| CHRISTOPHER JOHNSON23 | ROBERT DAPLYN |
| HYMIE ELHAI24 | FORREST HIGHTOWER |
| BRIAN FRIEDMAN | DANIEL MARANT |
| ERIC GELFAND | THOMAS MYSLINSKI |
| IAN LASHER26 | PIERRE NESBIT |
| PERSONNEL STAFF | GREGORY ROSEQUIST |
| JOE DOUGLAS28 | CARMEN SPENCER |
| PHIL SAVAGE30 | DI AVED DIOC |
| DAVID SOCIE30 | PLAYER BIOS |
| NICK SABELLA31 | ISRAEL ABANIKANDA |
| CHRISTINA WEDDING31 | TONY ADAMS |
| JON CARR32 | BRAELON ALLEN |
| DAN ZBOJOVSKY32 | ZAIRE BARNES |
| GREG NEJMEH | SHEMAR BARTHOLOMEW |
| KEVIN MURPHY | JARRICK BERNARD-CONVERSE |
| BRIAN SHIELDS34 | AL BLADES JR |
| JAY WHITMIRE34 | JASON BROWNLEE |
| BENJAMIN HOSHAL34 | MICHAEL CARTER II |
| EVAN ARDOIN | IRVIN CHARLES |
| RAY AGNEW35 | JIMMY CIARLO |
| DOMINIC ESPOSITO36 | CHUCK CLARK |
| RYAN DARCEY36 | MICHEAL CLEMONS |
| JORDAN BURTON36 | BRANDON COORINGTON |
| THOMAS WHITTY36 | TYLER CONKLIN |
| DOM GREEN37 | MALACHI CORLEY |
| JASON MANDOLESI37 | ASHTYN DAVIS |
| JASON MANDOLESI37 | ISAIAH DAVIS |
| ANDY DAVIS38 | AUSTIN DECULUS |
| ANDREW DOLLAK | BRANDIN ECHOLS |
| DREW MORRIS39 | SAMUEL EGUAVOEN |
| CHRIS NOLAN40 | HAMZE EL ZAYAT |
| | OBINNA EZE |
| COACHING STAFF | OLU FASHANU |
| ROBERT SALEH42 | ANTHONY FIRKSER |
| BRANT BOYER45 | KEVIN FOELSCH |
| KEITH CARTER47 | LEKI FOTU |
| RYAN DAVS48 | SAUCE GARDNER |
| TONY DEWS49 | XAVIER GIPSON |
| TODD DOWNING50 | CHRIS GLASER |
| NATHANIEL HACKETT51 | BREECE HALL |
| SHAWN JEFFERSON52 | JAKE HANSON |
| WALTER KUSMEIREK53 | TYLER HARRELL |
| MAROUAND MANUEL54 | BRUCE HECTOR |
| RON MIDDLETON55 | THOMAS HENNESSY |
| TONY ODEN56 | JALYN HOLMES |
| MIKE RUTENBERG58 | JERMAINE JOHNSON |
| DAN SHAMASH59 | MYLES JONES |
| JUNIOR TAYLOR60 | JAYLEN KEY |
| JEFF ULBRICH61 | JAVON KINLAW |
| BILLY VANDEMERKT62 | ZACK KUNTZ |
| AARON WHITECOTTON64 | BRADY LATHAM |
| BEN WILKERSON65 | ALLEN LAZARD |
| NATHANIEL WILLINGHAM66 | KOHL LEVAO |
| SHAQ WILSON67 | ADRIAN MARTINEZ |
| STINY WILDON | MARCELINO MCCRARY-BALL |
| | LANCE MCCUTCHEON |
| | |

| PERFORMANCE STAFF | |
|---------------------------------------|-------|
| MIKE NICOLINI | 69 |
| DAVID ZUFFELATO | |
| DR. OMAR AHMAD | 70 |
| ALEXANDER CARNALL | |
| ROBERT DAPLYN | 70 |
| FORREST HIGHTOWER | 70 |
| DANIEL MARANT | 70 |
| THOMAS MYSLINSKI | |
| PIERRE NESBIT | 71 |
| GREGORY ROSEQUIST | 71 |
| CARMEN SPENCER | 71 |
| PLAYER BIOS | |
| ISRAEL ABANIKANDA | 73 |
| TONY ADAMS | |
| BRAELON ALLEN | |
| ZAIRE BARNES | |
| SHEMAR BARTHOLOMEW | |
| JARRICK BERNARD-CONVERSE | 80 |
| AL BLADES JR | |
| JASON BROWNLEE | 82 |
| MICHAEL CARTER II | 83 |
| IRVIN CHARLES | 85 |
| JIMMY CIARLO | |
| CHUCK CLARK | 87 |
| MICHEAL CLEMONS | 89 |
| BRANDON COORINGTON | 91 |
| TYLER CONKLIN | 92 |
| MALACHI CORLEY | 95 |
| ASHTYN DAVIS | 96 |
| ISAIAH DAVIS | 99 |
| AUSTIN DECULUS | .100 |
| BRANDIN ECHOLS | |
| SAMUEL EGUAVOEN | .103 |
| HAMZE EL ZAYAT | .105 |
| OBINNA EZE | |
| OLU FASHANU | . 107 |
| ANTHONY FIRKSER | |
| KEVIN FOELSCH | |
| LEKI FOTU | |
| SAUCE GARDNER | 113 |
| XAVIER GIPSON | |
| CHRIS GLASER | |
| BREECE HALL | |
| JAKE HANSON | |
| TYLER HARRELL | . 123 |
| BRUCE HECTOR | |
| THOMAS HENNESSY | |
| JALYN HOLMES | |
| JERMAINE JOHNSON | |
| MYLES JONES | |
| JAYLEN KEY | |
| JAVON KINLAW | |
| ZACK KUNTZ | |
| BRADY LATHAM | |
| ALLEN LAZARD | |
| KOHL LEVAO | |
| ADRIAN MARTINEZMARCELINO MCCRARY-BALL | |
| | |
| LANCE MCCUTCHEONWILL McDONALD IV | |
| BRAIDEN MCGREGOR | |
| TAKKARIST MCKINLEY | |
| IANNAKIDI MILKINLEY | . 145 |

| MAX MITCHELL | |
|---------------------------|-----|
| JARIUS MONROE | |
| THOMAS MORSTEAD | |
| MORGAN MOSES | |
| CJ MOSLEY | 154 |
| XAVIER NEWMAN | |
| ISAIAH OLIVER | |
| ANDREW PEASLEY | |
| HAASON REDDICK | |
| DJ REED | |
| MARCUS RILEY | |
| AARON RODGERS | |
| JEREMY RUCKERT | 173 |
| WES SCHWEITZER | |
| LINCOLN SEFCIK | |
| AUSTIN SEIBERT | |
| KENDALL SHEFFIELD | |
| JAMIEN SHERWOOD | |
| MOZAMIS NHOL | |
| JACKSON SIRMON | |
| TANZEL SMART | |
| TYRON SMITH | 187 |
| QWAN'TEZ STIGGERS | |
| CHAZZ SURRATT | |
| MALIK TAYLOR | |
| TYROD TAYLOR | |
| LEONARD TAYLOR III | |
| SOLOMON THOMAS | |
| JOE TIPPMANN | |
| JORDAN TRAVIS | |
| WILLIE TYLER | |
| XAZAVIEN VALLADAY | |
| ALIJAH VERA-TUCKER | |
| CARTER WARREN | |
| ERIC WATTS | |
| MIKE WILLIAMS | |
| QUINCY WILLIAMS | |
| QUINNEN WILLIAMS | |
| GARRETT WILSON | |
| KENNY YEBOAH | |
| GREG ZUERLEIN | 218 |
| 2023 SEASON IN REVIEW | |
| 2023 SEASON STATISTICS | 223 |
| 2023 DEFENSIVE STATISTICS | 224 |
| | |

| 2022 2EA20N 2 IA11211C2 | ∠∠: |
|----------------------------|-----|
| 2023 DEFENSIVE STATISTICS | 224 |
| 2023 PLAYER PARTICIPATION | 225 |
| 2023 GAME-BY-GAME STARTERS | 22 |
| ROSTER TRANSACTIONS | 228 |



We create impactful programing that leaves lasting legacies for our community. Initiatives funded by the New York Jets Foundation positively influence the lives of young people in the tri-state area and provide opportunity for disadvantaged communities.

JETS PLAY FOOTBALL

The New York Jets are committed to growing the game of football, removing barriers of access, and improving safety through a comprehensive outreach program designed to provide opportunities for underserved communities to play football.

GIRLS HIGH SCHOOL FLAG FOOTBALL

PRESENTED BY NKE AND SUPPORTED BY GATORADE, VISA & AUDI

The New York Jets, in partnership with Nike, Gatorade, Visa, and Audi continue to support the global growth of High School Girls Flag Football. We have helped launch over 200 girls flag teams in New York, New Jersey, and London. As leaders in girls flag football since 2011, we began the first NFL Club led High School Flag Football League with the Public Schools Athletic League in New York City. In 2021, the Jets introduced a league in New Jersey which rapidly expanded leading to the sport achieving official 2-year pilot status throughout the state. New York State, in two short years, officially recognized girls flag football as a varsity sport in 2024 because of Jets created leagues on Long Island and in the Hudson Valley. Finally with our London based league, the Jets have given the opportunity for girls to experience flag football internationally.

We believe that girls deserve the opportunity to play football and experience everything the greatest game in the world has to offer. Throughout the High School Girls Flag Football season, the Jets host a Media Day, Pre-Season Invitational, produce the award winning #EmpowHER presented by Audi docuseries and award both a Visa Coach of the Week and Gatorade Player of the Week to elevate the sport to same level as high school boys tackle. Opportunities created by the Jets, provide character building, perseverance, teamwork, and dedication skills that will empower these girls throughout every



JETS NFL FLAG REGIONAL CHAMPIONS

Each year, the New York Jets host an NFL FLAG Regional Tournament with Reigning Champs Experiences for 11 age groups from 8U Coed to 17U Girls. The 11 winning teams earn a spot in the NFL FLAG National Championships. All teams receive tickets to a Jets home game, where they were recognized in-game, \$5k travel grants, invitations to practice at the Atlantic Health Jets Training Center, Jets swag bags, and a private party in at NFL Championship where they are surprised with alternate playoff Jets flag jersey.

FLAG FOOTBALL X COMMUNITY AGENCIES

The Jets fund and create flag football opportunities for children ages 5-18 to enjoy America's favorite sport. Players benefit by being physically active through non-contact, continuous action while learning the fundamentals of football, lessons in teamwork and sportsmanship. The New York Jets annually support the NYC Police Athletic League (PAL), NYC Parks and Rec, NYC Department of education CHAMPS After School Sports Program, and several Boys and Girls Clubs to operate NFL FLAG Football programs. Over 5,000 New York Metro Area youth can play flag football at no cost and participants are given a free Jets NFL FLAG Football jersey.



JETS UNIFIED FLAG FOOTBALL

The New York Jets, in collaboration with Special Olympics New Jersey, launched the Unified High School Flag Football League. Four participating high schools, Morris Knolls, Morristown, Roxbury, and West Orange competed in a five-week inaugural regular season that culminated in in semifinal and championship games at Atlantic Health Jets Training Center. Unified Sports® joins individuals with and without disabilities (known as Unified partners) on the same team. Dedicated to promoting social inclusion through shared sports training and competition experiences, it was inspired by a simple principle: training together and playing together is a quick path to friendship and understanding. Each team received uniforms, footballs, flag belts, and practice jerseys along with grants to help off-set any costs associated with participating. The Jets and Special Olympics New Jersey hope this league serves as a pilot for the state to offer Unified Flag Football as an official sport for high schools in the future. The Jets will look to expand and add teams to the league in 2025.

PLAY 60 IN-SCHOOL FLAG FOOTBALL PROGRAM

The Jets PLAY 60 Flag Football Program compasses 6th Grade students from 12 local middle schools where the Jets provide flag belts. jerseys and footballs to operate a flag football unit. All participating schools: Chatham Middle School, Dover Middle School, Frelinghuysen Middle School, Harding Middle School, LC Johnson Middle School, Madison Jr. School, Paterson Public School 13, Renaissance Middle School, Ridgedale Middle School, and St. Vincent The Martyr School encouraged students to participate in at least 60 minutes of physical activity every day while learning the game of football. As a culmination, each school will compete in a tournament at the Atlantic Health Jets Training Center. Two students, 1 boy and 1 girl, from each participating school, will receive tickets to a Jets home game on to lead the team out of the



PUBLIC SCHOOLS ATHLETIC LEAGUE

In 2001, the New York Jets formed a community partnership with the Public Schools Athletic League (PSAL) to provide support to New York City public school football programs. Through an annual matching grant from the NFL's Youth Football Fund, the New York Jets now donate \$100,000 to the PSAL's football programs. The funding offsets the cost of reconditioning every student-athletes' helmet and has helped to create 15 new and developmental football teams. Beyond these grants, the Jets support the PSAL in a variety of other ways including honoring the PSAL football champions at a home game during the NFL season.

GAME CHANGER HIGH SCHOOL COACH OF THE WEEK

PRESENTED BY VISA

During the boys tackle and girls flag football seasons, the Jets announce a High School Coach of the Week Game Changer presented by Visa for a coach in the tri-state area. This coach serves the best interests of the game through the teaching of sound football fundamentals, the motivation of young players to achieve, and the promotion of youth football by way of dedication to their community, their school and their student-athletes. Each week the winner is awarded with a \$2,000 grant for their high school's football program. In addition to the weekly award, a Coach of the Year is selected at the end of the high school season and awarded 45,000. All winners are honored on-field during a Jets home game.



NEW YORK JETS HIGH SCHOOL PLAYER OF THE WEEK

FUELED BY GATORADE

Throughout the boys tackle and girls flag football seasons, the Jets and Gatorade honor a high school player of the week. The player will receive a \$1,000 donation from the Jets and Gatorade in their name to support their high school tackle or girls flag football program. The player is recognized throughout the Jets social media platforms and instadium during Jets home games. All winners are honored on-field during a Jets home game.

NEW YORK JETS 11-ON TOURNAMENT

PRESENTED BY NIKE AND FUELED BY GATORADE

Annually, the Jets and Nike host a high school 11-ON football tournament for 40 schools over the course of three days in the summer and is comprised of both a traditional 7v7 tournament, as well as a linemen challenge. The tournament is free of charge to all schools and participants received a complimentary pair of Jets branded shorts and Gatorade product, courtesy of the Jets, Nike, and Gatorade. The 7v7 and linemen challenge champions are invited to a Jets home game and honored on-field.





JETS HIGH SCHOOL FOOTBALL MEDIA DAY

PRESENTED BY NIKE

Each August, the New York Jets, Nike, and Super Football Conference (SFC) kickoff the High School Football season with our annual Media Day MetLife Stadium. The event has more than 450 players and coaches from over 100 teams in the conference. Each head coach and three players from participating schools field questions from the media throughout the program. Additionally, coaches and players are made available for one-on-one interviews. Finally, all players attend a media training and sportsmanship session with Jets Legends and Media personalities. The SFC is composed of 114 high schools and is the largest football conference in the country.



INSPIRE CHANGE

As part of the New York Jets social justice, inclusion and diversity efforts, the Jets annually support five partner organizations with the goal of reducing barriers and creating opportunities for individuals in need. These organizations - All Stars Project, Innocence Project, New York Urban League, STOMP Out Bullying, and Year Up - each receive critical funding and resources from the Jets to further their missions.

In August of 2020, the Jets Social Justice, Diversity and Inclusion Team (SJDIT) was formed to represent and help steer the entire organization as it relates to the process and execution of the club's social justice efforts as well as internal diversity and inclusion practices. The group is comprised of employees from across business and football staff that meet regularly to evaluate and provide feedback on issues surrounding the organization as well as the team's social justice outreach. The SJDIT, along with club ownership, senior executives

and player leadership, identified focus areas in which to make an impact: economic advancement, racial equality, diversity and inclusion, criminal justice reform, police-community relations, and access to education and healthcare.

Additionally, New York Jets players, coaches and staff have volunteered their time to work with each partner organization in different capacities. Volunteer opportunities include mentorship with students from Year Up and Urban League, a listen and learn with Innocence Project and Operation Conversation with All Stars Project. These opportunities have allowed staff members to be involved and enact change within the community.

CHARITABLE PARTNERSHIPS

The New York Jets are committed to giving back to our community. That is why we partner with numerous charitable organizations throughout the tri-state area. We are proud to help further the mission of these critical programs which truly make a difference in the lives of many people.

LUPUS RESEARCH ALLIANCE

The New York Jets organization is deeply committed to supporting the Lupus Research Alliance, a voluntary health organization cofounded by Robert Wood Johnson IV - a member of the founding family of Johnson & Johnson, and chairman of the New York Jets. The Lupus Research Alliance mission is to improve treatments while advancing research toward a cure for systemic lupus erythematosus (SLE, or lupus), a debilitating autoimmune disease. As the world's leading private funder of lupus research, the Lupus Research Alliance has supported the most promising lupus biomedical research leading to key discoveries that are improving diagnosis and treatment, while helping scientists find mechanisms that will ultimately, prevent and cure the disease. The organization has committed \$259+ million to more than 560+ lupus research projects at the most prestigious universities, medical schools, and hospitals throughout the world. The Lupus Research Alliance believes that scientific research is the most powerful way we can improve the lives of people living with lupus today and over the long term. By pushing the limits of scientific exploration and shepherding new discoveries into potential treatments, we seize every opportunity that will help ease the burden of people living with this difficult

disease. To accomplish this goal, the Board of Directors covers all administrative and fundraising costs of the organization, ensuring that 100% of all donations go directly to funding research programs that can realize our vision of a world free of lupus. Since 2001, the New York Jets continue to increase awareness of lupus and help raise much needed funding for research through the Walk with Us to Cure Lupus program, proceeds from the annual New York Jets Kickoff Luncheon, and other events in the tri-state area. To find a Walk near you, visit walk.lupusresearch.org or call toll free, (866) 925-5257. Together, no individual alone can find a cure, but together, ManyOne Can (www.lupusresearch.



JETS WOMEN'S ORGANIZATION

PRESENTED BY ATLANTIC HEALTH SYSTEM

The Jets Women's Organization encompasses the many women who are affiliated with the team, including staff members, significant others of coaches, players and football personnel. These women are dedicated to giving back through varied efforts on a year-round basis. From being active volunteers in our tri-state community to creating career & mentoring opportunities, the JWO serves as a unique outlet for the women of the Jets to positively impact our workplace, our industry, and our community.

CRUCIAL CATCH

The New York Jets and Atlantic Health System are continuing their fight against pediatric cancer as part of the NFL and American Cancer Society's "Crucial Catch: Intercept Cancer" campaign. Each year the Jets recognize children who are undergoing or have completed treatment at the Valerie Center at Goryeb Children's Hospital, part of Atlantic Health System, as virtual honorary captains. For more information on how to help the Jets and Atlantic Health System fight pediatric cancer, please go to AtlanticHealth.org/Jets.



GORYEB CHILDREN'S HOSPITAL

Located on the campus of Morristown Medical Center and part of Atlantic Health System Children's Health, Goryeb Children's Hospital is a nonprofit, state-designated "Children's Hospital" - an earned recognition from New Jersey and the national Children's Hospital Association. With more than 250 community pediatricians on staff and more than 100 board-certified pediatric specialists, they're northern New Jersey's leading specialized pediatric hospital and number one in the state for the treatment of pediatric cancer. To meet high demand, Goryeb Children's Hospital is currently expanding its pediatric intensive care unit (PICU) and adding inpatient beds. These spacious private patient suites will feature the latest equipment and rooming-in accommodations for parents, as well as a dedicated pharmacy for improved safety and quality of care. Throughout the year, Jets players visit patients at Goryeb Children's Hospital on the off-days.

SALUTE TO SERVICE

Salute to Service is the Jets and League's yearround effort to Honor, Empower, and Connect with our nation's service members, veterans and their families. Salute to Service is highlighted in NFL games during Weeks 10 - 12, where the Jets traditionally give complimentary tickets to service members, host an enlistment ceremony, display a military themed National Anthem and donate proceeds from the 50/50 raffle to the Stephen Siller Tunnel to Towers Foundation smart home program for disabled veterans. Additionally, the Jets recognize and celebrate First Responders at a selected regular season home game. Workers from local hospitals, fire departments and police stations are honored throughout the game and integrated into the game presentation.



SOLDIERS TO SIDELINES

PRESENTED BY VERIZON

The New York Jets and Verizon have pledged their ongoing support to Soldiers To Sidelines to develop service members and veterans to become excellent coaches and connect them to teams in their communities. During the week leading up to the Jets Salute to Service Game, the team will host a New York Jets Virtual Football Coaching Certification Seminar for over 100 participants. Then prior to the game, the Jets will host over 30 of these participants in-person for a full day of strategic coaching seminars and classes. Over the course of the program, they will learn the process of becoming a football coach. All participants will earn coaching certificates following the seminar. The Soldier Coaches will be armed with coaching knowledge and techniques along with connections to the athletic community. Soldiers to Sidelines is a non-profit organization who believes that our service members can have a meaningful and lasting impact on others through athletics.



UNITED WAY

Since 1973, United Way, the NFL and the New York Jets have had the most visible and longest-running charitable collaboration of its kind. Every year, thanks to community service projects and public service announcements, millions of Americans learn about United Way's vital work and the volunteer spirit of the NFL.

Combining their rich histories of active community involvement, United Way of New York City, United Way of Northern New Jersey, United Way of Essex, and West Hudson and the New York Jets have teamed up to drive home the importance of community involvement. Their community outreach efforts include the Hometown Huddle, an annual hands-on volunteer project with players, the Gridiron Gala, New York City's premier charity event, Character Playbook, an innovative digital learning experience that uses evidence-based strategies to educate students on how to cultivate and maintain healthy relationships during their critical middle school years and Tix for Kids, a charitable ticket turn-back program for season ticket holders.

The New York Jets implement Tix For Kids with the United Way of New York City. The charitable ticket distribution program was created in 2003 to give season ticket holders an opportunity to donate their tickets to underprivileged children. This program allows numerous children to experience the excitement of the NFL first-hand as many of them have never attended a professional football game.

United Way of New York City makes these donated tickets available to children and youth participating in their programs via community-based organizations throughout New York City, including Children's Aid Society, East Side House, Good Shepherd Services, Partnership with Children, Sports & Arts in Schools Foundation and many others.

Log in to your My Jets Account at am.ticketmaster. com/nyjets. There is no charge for this service. Upon receipt of your ticket donation, United Way will issue a written letter of confirmation recognizing your charitable donation for tax purposes.

HOMETOWN HUDDLE

The Jets and United Way's Hometown Huddle is an annual service project that provides the Jets Women's Organization and Jets rookie class the opportunity to participate in a community service project together. Each year, the Jets Hometown Huddle consists of building a Jets PLAY 60 fitness zone in New Jersey. Last year's recipient was Head Start of Morris County. Since 2008, the New York Jets have donated over \$1,195,000 to complete sixteen PLAY 60 Fitness Zones.





UNITED WAY GRIDIRON GALA HOMETOWN HERO

Each May, the United Way recognizes and honors a Hometown Hero at the Gala from the New York Jets who has made outstanding contributions to community service. Established in 1994, the Gala has raised more than \$2 million annually to help fund United Way of New York City's impactful initiatives in strengthening the quality of early childhood education, reducing high school dropout rates, and supporting at-risk youth in achieving academic success throughout our five boroughs of New York City.



JETS WALTER PAYTON MAN OF THE YEAR AWARD

Since 1970, the NFL has awarded the Walter Payton NFL Man of the Year award to recognize a player's off-the-field community service, as well as his playing excellence. The Jets award winner will receive \$50,000 to donate to the 501(c)(3) organization of his choice. The team's recipient is eligible to win the national Walter Payton Man of the Year Award and be recognized at a press conference during Super Bowl Week. The national winner will receive \$500,000 to donate to the 501(c) (3) organization of his choice. The Jets have had two national winners, Marty Lyons in 1984 and Boomer Esiason in 1995.

MARTY LYONS COMMUNITY SERVICE AWARD

Named after 2013 Ring of Honor inductee, Marty Lyons, the Marty Lyons Award is presented each year to a New York Jets player that gives from the heart through charity and community involvement (as voted by Jets staff). Lyons played the entirety of his 12-year NFL career with the New York Jets as a member of the feared "Sack Exchange." In 1984, Lyons was named the National Football League's Man of the Year and in 1990 the New York Jets renamed their Outstanding Community Service Award because of Lyons' commitment to the community.



RECIPIENTS

1990 - Marty Lyons, DL 1991 - Rob Moore, WR 1992 - Brad Baxter, FB 1993 - Bobby Houston, LB 1994 – Boomer Esiason, OB 1995 - Adrain Murrell, RB 1996 – John Paci, QB 1997 - Lorenzo Neal, FB 1998 – Leon Johnson, RB 1999 – Dwight Stone, WR 2000 - Ray Lucas, QB 2001 - Kevin Mawae, OL 2002 - Damien Robinson, S 2003 – Marvin Jones, LB 2004 - Kareem McKenzie, OL 2005 – Kevin Mawae, OL 2006 – Erik Coleman, S

2007 - Jerricho Cotchery, WR 2008 - Tony Richardson, FB 2009 - D'Brickashaw Ferguson, OL 2010 - Brad Smith, WR 2011 - Dustin Keller, TE 2012 - Mike DeVito, DL 2013 - Kyle Wilson, CB 2014 - Kyle Wilson, CB 2015 - Willie Colon, OL 2016 - Quincy Enunwa, WR 2017 - Bryce Petty, QB 2018 - Jonotthan Harrison, OL 2019 - Matthias Farley, S 2020 - Matthias Farley, S 2021 - Quinnen Williams, DL 2022 - Solomon Thomas, DL

2023 - Justin Hardee, CB

Located at **ONE JETS DRIVE** in Florham Park, NJ, the Atlantic Health Jets Training Center has been the headquarters of the Jets since its official ribbon cutting on September 2, 2008. Designed by Skidmore Owings + Merrill, the 224,000 square-foot complex sits on nearly 100 acres of open space and provides players, coaches, and staff with a best-inclass facility to learn, practice, and work within 30 minutes of both MetLife Stadium and Newark Liberty International Airport.





UNDER THE SAME ROOF

Prior to the opening of the Atlantic Health Jets Training Center, the team's operations were split between two locations. Located on the campus of Hofstra University, Weeb Ewbank Hall housed the players, coaches, and football support staff, while the business operations staff were located in New York City.

In the creation of the new facility, Chairman Woody Johnson looked to unite all elements of the franchise under one roof. In the Atlantic Health Jets Training Center, the organization now has a building that seamlessly combines the operations of both the football and business departments. Equipped with open-concept workstations and state-of-the-art technology to create an efficient and friendly work environment, the training center was a major contributing factor in the team being named one of Inc. Magazine's Top Small Company Workplaces in 2010. An outdoor terrace, which overlooks the practice fields, provides a business entertainment area for both the team and its corporate partners.

FOOTBALL FACILITIES

Featuring state-of-the-art training and medical facilities that combine the latest advances in rehabilitation pools, high-performance equipment, and nutrition, the Atlantic Health Jets Training Center also has five full-size football fields: three natural grass and two Sportexe synthetic turf fields, one outdoors and another indoors in the Field House, each with a permanent scoreboard. Additionally, the goalposts on two of the natural grass fields can be repositioned 90 degrees to help minimize some of the wear throughout the season. With a first floor that is all football, the facility houses a 5,500-square-foot locker room, an 11,000-square-foot weight room, and a 10,000-square-foot cafeteria.

As a "graduate school for football" – an element that was important in the design of the building – the Atlantic Health Jets Training Center has more than 25,000 square feet of space dedicated to classrooms and instruction space, including 10 classrooms. The classrooms also provide direct access to both the indoor and outdoor practice field, allowing for seamless transition between classroom and practice.





With a relationship that began in 2006, the New York Jets and Atlantic Health Systems agreed on a 12-year naming deal for the new facility in 2007. The agreement was renewed by both parties in 2018, lasting until 2029.

HIGHLIGHTS

- · 224,000-square-foot facility on a 27-acre campus
- · Five full-length fields
- · Permanent scoreboards for each field
- · More than 75 miles of data cabling
- · 5,500-square-foot locker room
- 11,000-square-foot weight room
- · 10 state-of-the-art classrooms
- 60 large-screen TV monitors



TRAINING CAMP

For the eighth consecutive year, the New York Jets will host training camp at the Atlantic Health Jets Training Center, in addition to all team mini-camps and organized team activities.

From 2017–24, with the exception of closed practices in 2020 due to the COVID–19 pandemic, the facility has welcomed over 35,000 Jets fans to camp. Fans are able to take advantage of bleachers for enhanced viewing, a shuttle service to and from the parking lot, water and sunscreen stations close to the field, cooling zones, and a fan zone fully equipped with family–friendly activities. Additionally, Jets Fest, a training camp tradition since 1997, features kids activities and experiences, the Jets Shop merchandise tent, interactive games, photo opportunities, music, and a concession with food and beverage for purchase. Admission and parking are free.







METLIFE STADIUM is the home of the New York Jets and one of the largest stadiums in the NFL (82,500). The stadium hosts the world's biggest events on the world's biggest stage and will host the FIFA World Cup 26[™] Final and seven other matches throughout the tournament. The venue annually ranks as one of the busiest stadiums in the world and has received multiple honors including "Highest Grossing Stadium of the Year" nine times by Billboard, and "2017 Venue of the Year" by StadiumBusiness. Event highlights include Super Bowl XLVIII, NHL Stadium Series, WrestleMania, Copa America Centenario Final, 2021 Army-Navy Game, and many concerts, college football games, and international soccer matches.

MetLife Stadium bleeds green on Jets game days and offers fans a wide array of options for entertainment and tailgating before the game. Fans can catch the ESPN New York - 98.7FM pregame radio show broadcast live from the west plaza, head to the Kids Zone for family-fun activities and enjoy a vast array of food and beverages on the Stadium's multiple concourses. Fans can also find the latest gear at the team's 10,000 square-foot Flagship Store. The intimate seating bowl, uncompromised sight lines, video boards, LED signage, and sound system all enhance the game-watching experience.

In 2021, MetLife Stadium became the first and is still the only NFL stadium to join the United Nations Framework Convention on Climate Change's Sports for Climate Action Framework, which aims to achieve global greenhouse gas (GHG) emissions reductions goals.

MetLife Stadium was the first NFL stadium to receive SAFETY Act certification by the US Department of Homeland Security in 2013 and has ranked No. 1 for Safety by Security magazine's "Security 500" in the Spectator Sports Facility division for 10 straight years.





AT A GLANCE

Venue Size: 2.1 million square feet

Capacity: 82,500

Surface: FieldTurf CORE (Installed in 2023)

Suites: 222; on four levels; 16-24 seat capacity

Club Seating Capacity: 10,000 seats **Suite Designer:** David Rockwell Group

Parking: 27,500 spaces

Transportation: MetLife Stadium is easily accessible by NJ TRANSIT rail on game days. Fans throughout the tri-state area connect through Secaucus Junction and arrive at the Meadowlands Rail Station, located steps away from the Stadium entrance.

Architects: 360 Architects, Ewing Cole, David Rockwell, and Bruce Mau Designs

Food Service / Merchandise Partner: Delaware
North

NOTABLE ACHIEVEMENTS & AWARDS

MetLife Stadium will host the FIFA World Cup 2026™ Final and seven other matches throughout the tournament.

Since MetLife Stadium opened, it has hosted over 700 major events and 3,500 special events.

Super Bowl XLVIII was the first outdoor, cold-weather Super Bowl (Feb. 2, 2014).

The Army-Navy Game was played at MetLife Stadium for the first time on December 11, 2021.

Since opening in 2010, MetLife Stadium has hosted over 450 non-NFL major events, including:

124 concerts – Coldplay, Luke Combs, Lady Gaga, The Rolling Stones, U2, BTS, Kenny Chesney, Paul McCartney, Beyonce & Jay-Z, Metallica, Morgan Wallen, Bruce Springsteen and The E Street Band, Taylor Swift, Elton John, Ed Sheeran, Bon Jovi, Romeo Santos, P!nk, etc.

34 International soccer matches, including Chile-Argentina in Copa America 2024, a rematch of the 2016 Copa America Centenario Final, Spanish soccer powers Real Madrid and FC Barcelona, and multiple International Champions Cup, Gold Cup and National Team matches.

18 college football games – 2021 Army-Navy Game, HBCU New York Classic, Navy-Notre Dame, Penn State, Syracuse, Rutgers, NY Urban League Classic, etc. Ithaca and Cortland set the Division III football attendance record (45,161) at the 2019 Cortaca Jug at MetLife Stadium.

12 Monster Jam® and 6 Supercross; in 2014, Supercross returned to NJ for first time since 1991, setting an all-time attendance record in the New York metro area

- 4 Big City Lacrosse tournaments
- 2 WWE WrestleManias WM35 (April 7, 2019) and WM29 (April 7, 2013)
- 1 NHL Stadium Series featuring four longtime division rivals NJ Devils, Philadelphia Flyers, NY Rangers and NY Islanders

Numerous high school football games and NJSIAA State Championships, religious events, State Fair Meadowlands, graduations, band competitions, and more

Named "2017 Venue of the Year" at The StadiumBusiness Awards in Dublin, Ireland.

Ranked No. 1 Highest Grossing Stadium in the world nine times by Billboard Magazine.

MetLife Stadium is a must-play for many acts and has played host to multiple "Top Grossing Tours of the Year" including Taylor Swift (2023, 2015), The Rolling Stones (2019), Ed Sheeran (2018), U2 (2017, 2011), Bruce Springsteen and The E Street Band (2016), One Direction (2014) and Bon Jovi (2013, 2010) – Pollstar.

In 2021, MetLife Stadium became the first and is still the only NFL stadium to join the United Nations Framework Convention on Climate Change's Sports for Climate Action Framework, which aims to achieve global greenhouse gas (GHG) emissions reductions goals.

Ranked No. 1 for safety by Security magazine's "Security 500" in the Arenas/Stadiums/Leagues/ Entertainment division for 10 straight years.

International Association of Venue Managers (IAVM) - 2014 Venue Excellence Award

Robert Wood Johnson IV was honored by the Natural Resource Defense Council (NRDC) in 2013 as a leader in the professional sports' greening movement and his commitment to building and operating a sustainable stadium.

MetLife Stadium is the first NFL stadium to receive SAFETY Act certification by the US Department of Homeland Security (December 2013).

"Outstanding Achievement in Recycling" - New Jersey Department of Environmental Protection (2010).


The EPA (U.S. Environmental Protection Agency) named MetLife Stadium the "Greenest Stadium" in the NFL (2009).



TAYLOR SWIFT is the No. 1-selling artist at MetLife Stadium and the first female to headline and sellout three consecutive shows. She did it in 2018 and again in 2023.




KENNY CHESNEY was the first country artist to perform at MetLife Stadium and has played at the venue seven times.



SUPERCROSS AND MONSTER JAM are only some of the many family-friendly entertainment events at MetLife Stadium.



WRESTLEMANIA 35 drew a sold-out crowd of 82,265 fans from all 50 states and 68 countries. MetLife Stadium also hosted WrestleMania 29 which generated \$101.2 million in economic impact for the New York/New Jersey region.



SUPER BOWL XLVIII MetLife Stadium hosted the first outdoor, cold-weather Super Bowl XLVIII between the Denver Broncos and Seattle Seahawks in 2014.



COPA AMERICA CENTENARIO SOCCER FINAL Chile defeated Argentina in the Copa America Final in 2016 in front of 82,026 fans.



124 CONCERTS MetLife Stadium has hosted 124 concerts including sold out shows by Ed Sheeran, The Rolling Stones, U2, Paul McCartney, Romeo Santos, Beyonce, Morgan Wallen, and more.



BRUCE SPRINGSTEEN AND THE E STREET BAND have performed nine times at MetLife Stadium.

CHAIRMAN VICE CHAIRMAN

Robert Wood Johnson Christopher W. Johnson

EXECUTIVE STAFF

General Manager Joe Douglas Hymie Elhai President Brian Friedman Executive V.P. / Chief Operations Officer Senior V.P., Communications & Content Eric Gelfand Senior V.P., Corporate Partnerships Ian Lasher

COACHING STAFF

Head Coach Robert Saleh Chief of Staff to the Head Coach Kevin Anderson Special Teams Coordinator Brant Boyer Offensive Line & Run Game Coordinator Keith Carter Defensive Assistant Ryan Davis Running Backs Coach Tony Dews Passing Game Coordinator Todd Downing Offensive Coordinator Nathaniel Hackett Wide Receivers Coach Shawn Jefferson Coordinator, Coaching Operations Maddie Johnson Offensive Assistant Walter Kusmirek Defensive Backs/Safeties Marguand Manuel Tight Ends Coach Ron Middleton Senior Defensive Assistant/Corners Anthony Oden Michael Rutenberg Linebackers Coach Offensive Assistant Junior Taylor **Defensive Coordinator** Jeffery Ulbrich Billy Vandemerkt Offensive Assistant Defensive Line Coach Aaron Whitecotton Assistant Offensive Line Coach Ben Wilkerson Defensive Backs/Nickels Coach Nathaniel Willingham Assistant Defensive Line Shaq Wilson Instructional Coaching Assistant John Vieira

ATHLETIC CARE & PERFORMANCE

Assistant, Strength & Conditioning Coach Omar Ahmad Sports Science Coordinator Alexander Carnall Senior Associate Athletic Trainer Robert Daplyn Assistant Stregth and Conditioning Coach Assistant Athletic Trainer Assistant Stregth and Conditioning Coach Assistant Athletic Trainer Head Strength & Conditioning Coach Coordinator of Rehab Team Dietician Head Athletic Trainer Fellow, Athletic Care & Performance Seasonal Intern, Athletic Training Seasonal Intern, Strength & Conditioning Seasonal Intern, Athletic Training Seasonal Intern, Athletic Training Seasonal Intern, Athletic Training Seasonal Intern, Athletic Training

Seasonal Intern, Nutrition COMMUNICATIONS

Seasonal Intern, Athletic Training

Vice President, Communications Manager, Communications Senior Director, Communications Coordinator, Communcations Seasonal Intern, Communications Seasonal Intern. Communications Seasonal Intern, Communications Seasonal Intern, Communications Forrest Hightower Daniel Marant Thomas Myslinski Pierre Nesbit Mike Nicolini **Gregory Rosequist** Carmen Spencer David Zuffelato Kevin Ivers Vaishwan Dave Dalton Elliott Tyler Ha Dalton Leightner Melanie Louis Bryce Mundy Njeri Robinson Madison Spence

Jared Winley

Danielle Bonnett

Meghan Gilmore

Ryan Stefanacci

Kweku Achenie

Patrick Campbell Julianna Smith

Nicole Boldrin

COMMUNITY RELATIONS

Vice President, Community Relations Jesse Linder Assistant, Community Relations Mackenzie Fuller Director, Community Relations & Youth Football Elijah Hodges Seasonal Intern. Community Relations Meredith Bunting

CONTENT • MULTIMEDIA

Vice President, News Strategy Eric Allen Vice President, Content Strategy & Marketing Jessica Ciccone Production Assistant, Communication & Content Sarah Conti Producer/Editor **Bobby Dougherty** Coordinator, Social Media Brittany Ehrlich Team Reporter/Producer Ethan Greenberg Team Reporter/Producer Caroline Hendershot Director, Digital Media Operations Tony Mancuso Social Media Content Producer Pablo Mondragon Assistant, Social Media Nadia Pacheco Assistant, Digital Media Operations Gretchen Peters Coordinator, Feature Progamming & Cinematographer Austin Seabolt Assistant, Social Media Joey Simon Manager, Photography and Digital Archival Services Sarah Snyder Coordinator, Social Media Kylie Sturgill Senior Director, Content and Production Daniel Szpakowski Seasonal Production Assistant Brendan Alvino Seasonal Intern, Photo Jashari Blige Seasonal Production Assistant Victor Coustan Editorial Contributor John Pullano Seasonal Studio Operations Assistant Katie Weirdo

CORPORATE PARTNERSHIPS

Vice President, Business Development + Ventures Jeffrey Fernandez VP, Partner Management & Sponsorships Jennifer Linn Senior Director, Corporate Sales Andrew Agro Kevin Bian Coordinator, Corporate Sales Assistant, Corporate Partnerships Francesca Bua Manager, Corporate Partnership Activation Alexa Canas Senior Director, Corp Partnership Activation Sandra Cashin Robert Mastroddi Coordinator, Corporate Partnership Activation Senior Director, Corporate Sales Brooks Neal Direcror, Corporate Partnerships Michael Nuciforo Presentation Specialist, Corporate Partnerships Kristen Ong Senior Manager, Corporate Partnership Business Insights Thomas Pugliese Director, Corporate Sales **Bradley Rittle** Director, Corporate Partnership Activation Kelli Sargenti Coordinator, Corporate Partnerships Eleni Sourlis Senior Director, Corporate Sales Daniel Tonelli

EQUIPMENT

Senior Manager, Equipment Vito Contento Manager Equipment James Gallione Director Equipment August Granneman Assistant Equipment Armando Taddei Assistant, Equipment Josiah Tuggle Seasonal Intern, Equipment **Andrew Clucas** Esteban Zuniga Seasonal Intern, Equipment

FACILITIES

Manager, Mail & Office Services Mark Garcia Facility Technician - Electrician Mike Gogoski James Hadzimichalis Facility Technician Senior Director, Facility Operations Michael Lebet Facility Technician Eugene Martel

FAN COMMERCE

Vice President, Fan Commerce Christopher Pierce Thomas Ginn Assistant, Fan Commerce

FAN ENGAGEMENT

Vice President, Events & Game Operations
Senior Director, Fan Engagement and Game Presentation
Assistant, Fan Engagement and Game Presentation
Manager, Fan Engagement and Game Presentation

Brian Mulligan
Jack Holmgren
Traci Kieffer
Olivia Sherman

FIELDS & GROUNDS

Assistant, Field and Grounds
Senior Manager, Field and Grounds
Director, Fields & Grounds
Assistant, Field and Grounds
Blake Hoerr
Benjamin Yozwiak

FINANCE • ANALYTICS

Vice President, Finance Elaine Chen Vice President, Finance & Analytics John MacCarter Director, Finance JD Abbott Director, Strategy & International Diana Berkovits Senior Analyst, Business Intelligence and Analytics Maura Cerow **CRM Analyst** Dominique Coiro Senior CRM Analyst Andrew Connor Director, Accounting Edward Feelev Director, Analytics Ashley Goodin Administrator Accounts Payable Theresa Hunziker Manager, International Katie LaFemina **Business Analyst** Matthew Reinhart Manager, Accounting Justin Schain Senior Data Analyst Omkar Shinde Seasonal Intern, International Will Agathis

FOOTBALL OPERATIONS

Senior Manager, Football Operations

Director, Football Operations

Assistant Director, Football Operations

Assistant Director, Football Operations

Seasonal Intern, Football Operations

Seasonal Intern, Football Operations

Alyssa LaBelle

GROUP SALES

Account Executive, Group Sales Kara Cannarozzi Account Executive, Ticket Sales & Service Carl Casperson Manager, Group Sales Lauren Krug Senior Director, Group Sales William Lamont Senior Account Executive, Group Sales Patrick McInerney Manager, Group Sales & Operations Lindsey Osowski Manager, Group Sales Christopher Ruoff Manager, Group Sales Kailyn Touhey Sales Associate, Group Sales Keeley Himmelreich Sales Associate, Group Sales Miranda Morrone

HUMAN RELATIONS

Vice President, Human Resources
Coordinator, Human Resources
Executive Assistant to the President & COO
Assistant, Business Operations
Director, Payroll and Benefits
Courtney Anderson
Meg Brown
Jocelyn Gaskins
Faythe Mundell
Kachana Wilder

IT

Vice President, IT Thomas Murphy Senior Director, Application Development Paul Marsh Senior Developer, Football Systems Christopher Miller Senior Director, Network Services Steven Piazza Jesse Pierson Date Engineer Tyler Pumper Junior Developer Director, Information Security/Infrastructure **Donald Schnaars** Manager, Lead System Support Specialist Jazmin Severino System Support Specialist Hari Singh Nattapat Sovikul System Support Specialist Manager, Systems Administrator Michael Susin

LEGAL

Contracts Manager Paralegal Cara Quinones

MARKETING

Vice President, Marketing Timothy Kemp Graphic Designer Ted Betsy Senior Director, Marketing Jessica Blank-Zeffren Coordinator, Marketing Karis Felton Manager, Creative Services Daniel Frazier Graphic Designer Keira Kinney Graphic Designer Yash Patel Senior Director, Creative Services Jose Rev Seasonal Intern, Social Media Graphic Design Bianca Colagreco Seasonal Intern, Marketing Sydni Henley

MEDICAL

Chief Medical Officer Dr. Damion Martins Head Orthopedist Dr. Amdrew Willis Team Orthopedist Dr. Elliott Hershman Team Orthopedist Dr. Stephen Hunt Team Orthopedist Dr. Ken Montgomery Team Internist Dr. Dean Padavan Mental Health Clinician Dr. Derek Suite Chiropractor Dr. Jason Levy **Dentist** Dr. John Carollo Oral Surgeon Dr. Ken Press Ophthalmologist Dr. David Chu Ophthalmologist Dr. Peter Hersh Dr. Steven Greenstein Ophthalmologist Neuropsychologist Dr. Joel Morgan

PLAYER DEVELOPMENT

Manager, Player Development Bryce Bevill
Director, Player Development Dave Szott

PREMIUM PARTNERSHIPS

Vice President, Premium Partnership Timothy Reinhart Stephanie Chaves Manager, Premium Partnerships, Service and Retention Director, Premium Partnerships John Ehrline Senior Manager, Premium Partnerships Drew Felsenthal Senior Manager, Premium Partnerships Nicola Gregory Manager, Premium Partnerships Jalal Hodges Mary Cate McGillicuddy Director, Premium Partnerships, Service and Retention Senior Manager, Premium Partnerships Service & Operations Stacey Murad Senior Manager, Premium Partnerships Ryan Polsinello Vice President, Premium Partnership Timothy Reinhart Senior Manager, Premium Partnerships Jonathan Smaldon Director, Premium Partnerships Paul Suchomel Manager, Premium Manager John Timmins Sales Development Representative Carly Chlodnicki Sales Development Representative Matthew Clark Sales Development Representative Matthew Rosen Sales Development Representative John Zoeties Seasonal Intern, Premium Partnerships Service Marissa Fabian Seasonal Intern, Premium Partnerships Service William Schreer

SECURITY

Vice President Security & Facilities Operation Senior Manager, Facilities Security Director, Security Security

SCOUTING

Pro Scout Senior Pro Scout NFS Scout Director College Scouting Assistant, Personnel Operations College Scout College Scout Pro Scout National Scout Assistant, Football Analytics National Scout College Scout Assistant Director of Pro Personnel Director, Pro Personnel College Scout Senior Director, Football Administration Senior Football Advisor Director, Football Analytics Senior Director, Football Strategy Senior Regional Scout Assistant Director, Personnel Operations Manager, Football Analytics Assistant, Personnel Operations Director of Personnel Operations Seasonal Intern, Football Analytics Seasonal Intern, Personnel Operations Seasonal Intern, Personnel Operations

TICKET OPERATIONS

Vice President, Ticketing Operations Director, Ticket Operations Seasonal Intern, Ticketing Operations

Robert Mastroddi Thomas D'Ambola Robert Treiber Anthony Aviles Tracy Bennett Kenneth Burmeister Bill Carroll Ralph Chambliss Ed Cocozza Tony DeMaio Dominick Di Andrea Curtis Jones Thomas McCauley Danny McNamara Ed Mitchko Daniel Nunn Mike Panepinto Craig Perrelli Joe Pizzi

Ray Agnew Evan Ardoin Jordan Burton Johnathan Carr Ryan Darcey **Andrew Davis** Andrew Dollak Dominic Esposito Dominic Green Benjamin Hoshal Jason Mandolesi John Morris Kevin Murphy Greg Nejmeh Christopher Nolan Nicholas Sabella Phillip Savage Brian Shields David Socie Johnathon Stigall Christina Wedding Jeremiah Whitmire Thomas Witty Daniel Zbojovsky Arjun Menon Ashleigh Wick Matt Yustin

Jeffrey Hecker

Scott West

Michele Spadavecchia

TICKET SALES

Vice President, Ticket Sales and Service Assistant, Client Relations & Retention Senior Director, Ticket Sales Operations & Service Senior Account Executive. Ticket Sales & Service Senior Account Executive, Ticket Sales & Service Director, Group Sales Manager, Flight Academy Account Executive, Ticket Sales & Service Coordinator, Ticket Sales Operations & Service Vice President, Ticket Sales and Service Manager, Ticket Sales Operations & Service Senior Manager, Client Relations and Retention Manager, Ticket Sales & Service Manager, Flight Academy Manager, Ticket Sales & Service Account Executive, Group Sales Coordinator, Client Relations & Retention Assistant, Client Relations & Retention Senior Director, Client Relations & Retention Director, Client Retention & Service Account Executive, Ticket Sales & Service Assistant, Client Relations & Retention Sales Associate Sales Associate Sales Associate Associate, Client Relations Sales Associate Sales Associate Sales Associate Sales Associate Sales Associate Sales Associate Associate, Client Relations Sales Associate Sales Associate Seasonal Intern, Ticket Sales & Serivce Sales Associate Associate, Client Relations Sales Associate Sales Associate

VIDEO

Assistant, Video Director Video Assistant, Video Manager, Video Seasonal Intern, Video Seasonal Intern, Video Lawrence Fitzpatrick Doug Akerstrom Jared Angelozzi Matthew Bell Nicholas Burbella Jason Cohen Brooke Cohen Brendan Dyer Anders Ericson Lawrence Fitzpatrick Matthew Goldberg Richard Guralnik Roberto Luciano Kenneth Maley Theodore Mangione Bobby McGuinness Shawntain North Weston Osburn Nadege Pluviose Jason Solomon Rory Sullivan **Edward Whitman** Shant Alashaian Joey Baldino Alyssa Bergstrom Matthew Bernardo Zach Chmiel Megan Connolly Kaitlyn Cumiskey Peter DiMeglio William Duggan Lily Emlong Sydney Evans **Christian Hayes** Annmarie Keller Julia McCarthy Kenny Soule Joshua Szott Bridget Welch Ryan Windram

Joseph Lozito Ryan O'Heir Jordan Washington Michael Zeoli Kavi Dhammapala Matthew Kiras

EXECUTIVE STAFF



NEW YORK JETS MEDIA INFORMATION



ROBERT WOOD JOHNSON, a member of the founding family of Johnson & Johnson, has built upon his family's proud legacy of achievement as a successful businessman, compassionate philanthropist, civic leader, and diplomat.

Upon purchasing the team in 2000, Johnson established his commitment to a culture of success built on three key elements: passionate players, supportive fans, and a new stadium. Under his leadership, the Jets entered their new home field, MetLife Stadium, an award-winning venue that has been ranked as the #1 highest grossing venue in the world and recognized by Billboard as stadium of the decade. He also moved the Jets into the Atlantic Health Jets Training Center, a world-class 224,000 square-foot complex that united the entire organization, and provided the perfect facility for everyone—players, coaches, and staff—to continually improve and excel.

In 2017, Johnson was appointed the U.S. Ambassador to the United Kingdom. As ambassador, he strengthened the 'Special Relationship' between the US and the UK, by promoting security and economic prosperity over a range of issues from trade to cyber security policies. While in London, the Ambassador resided in the historic Winfield House, receiving world leaders including Her Majesty Queen Elizabeth II and on multiple occasions, President Donald Trump. Ambassador Johnson led the relocation of over 1,000 employees from the Embassy's historic location at Grosvenor Square to a new state of the art headquarters at Nine Elms. When the pandemic struck London, he then directed those employees in the remote, effective, and efficient operation of the Embassy to continue to serve and promote the United States' interests in the United Kingdom. Throughout his tenure at the Embassy, Ambassador Johnson engaged with government leaders and the British people, traveling extensively throughout the United Kingdom and Northern Ireland to hear local concerns and emphasize the 'Special Relationship.'

Beyond the field, Ambassador Johnson's philosophy of a successful team celebrates the crucial role of fans, as well as the significant role the team plays in the community. In this spirit, the team, through the New York Jets Foundation, positively influences the lives of young people in the area by

expanding youth football, preventing bullying, and promoting social justice, particularly in disadvantaged communities. Among the Foundation's programs is the launch of the first Girls High School Flag Football League in New Jersey and first NFL Girls Flag Football League in the United Kingdom.

In 2022, the Jets announced a \$1 million donation to help aid the people of Ukraine, with the money distributed among various organizations, each receiving \$100,000, over the course of a year. For Johnson, the events in Ukraine are personal; his wife, Suzanne, grew up in a Ukrainian neighborhood in New York. Her mother, Marie, was born to Ukrainian immigrant parents while Suzanne's father, Stefan Ircha, was originally from Ternopil, a town outside of Kyiv, and immigrated to the United States after WWII. In 2022, the Johnson family traveled to Poland to meet with Ukrainian refugees and understand firsthand how the unprovoked invasion has impacted their lives.

Chief among Ambassador Johnson's healthcare initiatives is the support for lupus research. In 1999, he founded the Alliance for Lupus Research (now the Lupus Research Alliance). This was the first organization devoted exclusively to finding new methods to prevent, treat, and ultimately cure lupus. Thanks to his leadership, the organization has dedicated more than \$245 million for research grants and achieved the major milestone of funding research which set the stage for the recent FDA approval of three new treatments for this autoimmune disease.

Over many years, Ambassador Johnson has been active in philanthropy and civic affairs, including past roles as an Honorary Trustee of the Wildlife Conservation Society and a past board member of the National September 11 Memorial & Museum at the World Trade Center and the Peregrine Fund. The Ambassador also served as a Trustee and a Trustee Emeritus of the Robert Wood Johnson Foundation, the nation's largest philanthropic organization devoted exclusively to promoting health and healthcare for Americans.

Currently, the Ambassador is an active member of the NFL's Finance Committee, Investment Committee, and Stadium Committee.



CHRISTOPHER JOHNSON has overseen pivotal changes within the organization and has been a key part of the New York Jets leadership since 2000.

In his time as Chairman and CEO (2017-2021), Johnson implemented the promotion of team President Hymie Elhai, and hired General Manager Joe Douglas and Head Coach Robert Saleh. In these three, Johnson is confident that he found collaborative leaders who will unify the Jets in their shared goal of building a sustained, winning franchise.

Johnson has developed a strong bond with the players. At a particularly critical time of racial strife, Johnson addressed the team and discussed how they all—Johnson, coaches, executives, and players—could use their powerful platform to influence positive change. He proudly stood with the players and worked with them on initiatives promoting more inclusive social justice. These efforts continue today.

Johnson currently serves as an active member of the NFL's Media Owned and Operated committee.

Johnson is active in various educational endeavors and local philanthropy, supporting a range of initiatives, including charter school construction, youth sports and the encouragement of public discourse and exchange of ideas through debating societies.



HYMIE ELHAI begins his sixth season as the president of the New York Jets after his appointment in 2019. Now in his 25th year with the team, Elhai's impact is felt throughout the organization.

Under Elhai, who has garnered League and industry respect by his peers during his tenure, the Jets have solidified their business staff's senior leadership, as he oversees all team business operations. Elhai's leadership has helped the Jets reach unprecedented growth through all aspects of the business, including sponsorship, sales and content leading to several organizational accolades and industry recognition, including a 2023 NJBIZ Best Places to Work honor.

Elhai has remained committed to redefining the culture of the organization through his steady hand of leadership, strategic planning and various organizational initiatives, including the formation of the Social Justice, Diversity, and Inclusion Team (SJDIT) and the expansion of the Jets Women's Organization (JWO).

Most recently, Elhai oversaw the launch of the organization's rebrand ahead of the 2024 season, featuring three versions of the new "Legacy Collection" uniforms, in addition to updated primary and secondary logos. Throughout the process, Elhai emphasized the commitment to progress, remaining innovative, and delivering excellence to players and fans with a timeless look that honor's the team's heritage.

Playing a key role in the hiring of the football leadership, Elhai worked with Vice Chairman Christopher W. Johnson to hire General Manager Joe Douglas in 2019, and with both Johnson and Douglas to hire Head Coach Robert Saleh in 2021.

Entrusted by Chairman Woody Johnson, the collaboration among Elhai, Douglas and Saleh, forms the foundation that has moved the Jets toward their goal of being a sustained, winning, and innovative franchise on and off the field. Throughout his time as president, Elhai has worked closely with the football staff, providing counsel

and support for various organizational-encompassing objectives.

Elhai previously served as the club's senior vice president, business affairs and general counsel, where he was responsible for all legal aspects of the team, including sponsorship, licensing, event, digital media, production and broadcasting agreements, and all employment related matters. Additionally, Elhai helped football administration on all planning initiatives.

A Sports Business Journal Forty Under 40 honoree, Elhai received the Distinguished Alumni Award from Rutgers School of Law at their Alumni Recognition Gala in October 2021. He currently serves as a member of the NFL's CBA player benefits plan committee.

Elhai is a graduate of Rutgers Law School and The Johns Hopkins University.

BRIAN FRIEDMAN

EXECUTIVE VICE PRESIDENT & CHIEF OPERATING OFFICER

JETS 15

BRIAN FRIEDMAN, now in his 15th year with the New York Jets, begins his fifth season as the team's executive vice president & chief operating officer. Previously, Friedman spent nine seasons with the team as their chief financial officer.


Friedman is responsible for the implementation of business operations that are aligned with the team's short-term and long-term business goals. This includes current revenue generation, fan focused initiatives and other strategic growth opportunities for the team and MetLife Stadium. He has oversight of the team's gameday and non-gameday event operations and key vendor relationships. In addition, he oversees information technology, fan commerce and practice facility operations.

Additionally, Friedman oversees all financial aspects of the organization, including business and strategic planning, budgeting, business analytics and financial oversight of the team's interests in MetLife Stadium. He manages all the daily accounting and treasury operations for the organization as well as all internal and external reporting to the NFL and various other agencies. Friedman is also a member of the Finance and Investment Committee for Atlantic Health Systems.

Prior to joining the Jets, Friedman was the Chief Financial Officer of Blissworld, LLC, the owner and operator of Bliss Spas and seller of a full line of skin care products. At Bliss, he was responsible for all financial operations and new business development. Before joining Bliss, he was the senior director of finance for the Columbia House Company and prior to that held several finance roles of increasing responsibility at Polo Ralph Lauren. Friedman began his career at Price Waterhouse and is a certified public accountant.

Friedman currently teaches Sports Accounting and Finance in the Graduate Sports Management
Program at Columbia University. He has a degree in Economics and Business Management from
the Dyson School of Business at Cornell University and an MBA from Columbia University. He lives in Monmouth County, NJ with his wife, Diane, and their





ERIC GELFAND

SENIOR VICE PRESIDENT, COMMUNICATIONS & CONTENT

JETS 9

ERIC GELFAND, now in his ninth season with the New York Jets, is the team's senior vice president, communications and content. He has over 30 years of experience as a brand strategist for some of the most notable sports, media and entertainment properties. Gelfand is responsible for the strategic development and execution of all team communication strategies, oversees the marketing brand and advertising strategies, its digital, social and broadcast platforms and relationships, as well as the organization's multi-faceted community relations programs.

Gelfand serves as the club's primary contact and spokesperson for the team's communications efforts for both football and business operations. He is responsible for the local, national, and international media strategy for the organization, working closely with Team Ownership, President Hymie Elhai, General Manager Joe Douglas and Head Coach Robert Saleh, as well as the club's key executives and players to unify messaging and problem solving.

He has overseen the growth of the Marketing department over the last two seasons as it has sharpened its brand, advertising and creative acumen to synergistically support the expanding needs of the organization. This past season, the department led a complete overhaul of the team's brand, introducing a modernized fan-favorite logo and a family of supporting marks while working collaboratively with stakeholders across the organization to design and launch its new uniforms through a multi-faceted campaign.

In 2023, he oversaw the launch of 1JD Entertainment – a trailblazing content, production and brand division designed to use authentic storytelling, world-class production, and innovative promotion to connect the team, fans and partners. The department has been recognized by multiple organizations for their excellent in production, including 18 Emmys and eight Cynopsis Media awards since 2017.



He has also spearheaded the content department's expansion and focus of episodic franchises across its social and digital platforms through the creation of new, signature series, such as "One Jets Drive" and its off-season spinoff, "Flight," which combined for over 11 million views in 2023. In 2023, the organization's continued social-first mindset, led to 1.3 billion impressions (+23%), 420 million video views (+95%) and revenue across all platforms. In addition, the team saw digital increases of traffic and unique visitors (+50%), live programming (40 million views, +181%) and gameday traffic (+76%). As well, the Jets' Influencer Program earned increases in impressions (+705%), engagements (+445%) and video views (+1185%), including a potential reach of 290 million.

Over the last three years, Gelfand helped guide the Jets and Nike Girl's Flag Football League which has led to it becoming a varsity sport in New York State and a pilot sport in New Jersey, paving the way to varsity status. This program gained numerous nominations and awards, including Cynopsis Sports' Diversity, Equity and Inclusion Award in '23 and Best Expansion Outside of North America in '24 for its UK Girls Flag initiative. Through the organization's community relations department, Gelfand oversees the Jets Foundation which looks to positively influence the lives of young men and women in the tri-state area by supporting youth football and promoting social justice, particularly in disadvantaged communities, while also directing the team's Social Justice, Diversity and Inclusion team. Prior to joining the Jets, Gelfand was the senior vice president of communications and brand strategy for Legends, the venue-solution company co-owned by the New York Yankees and Dallas Cowboys. While there, he was responsible for the development and execution of Legends' communications, public relations, brand strategy and creative services across all the company's divisions. Prior to joining Legends, he served as the senior vice president, communications for SCP Worldwide, where he was responsible for the strategic media positioning and branding for its holdings, including the St. Louis Blues and Real Salt Lake, while also serving as the primary spokesperson for the company. Gelfand's career includes 12 years at Madison Square Garden in a variety of departments as vice president, public relations, including MSG Networks, Corporate Communications and Sports Properties, where he played a key role in the development and growth of the company's media assets, as well as its college basketball and boxing franchises. Gelfand holds a BA in political science from the University of Delaware.

IAN LASHER

SENIOR VICE PRESIDENT, CORPORATE PARTNERSHIPS

JETS 11

IAN LASHER is now entering his 11th season with the New York Jets. His responsibilities include overseeing the corporate partnership sales, partner activation, premium sales and services businesses.

Prior to joining the Jets, Ian spent 21 years in sales and marketing with ESPN and the National Hockey League.

lan holds a bachelor's degree from Adelphi University. He resides in Bergen County, NJ, with his wife, two sons and his two stepdaughters.



PERSONEL STAFF



NEW YORK JETS MEDIA INFORMATION



JOE DOUGLAS begins his sixth season as general manager of the New York Jets after being named to the position in June of 2019. Now in his 25th season in the National Football League, Douglas, a three-time Super Bowl winning executive, has put his stamp on the organization.



You better know what you're looking for and know what you're looking at.

That was advice Douglas recalled from his mentor, former Ravens General Manager Ozzie Newsome, and he has stayed true to his core principle that successful teams are built by people with the right level of commitment, character, and competence, as Douglas looks to develop and sustain to what he characterizes as, "the best culture in sports."

Since taking the position, Douglas has shown that the search for players never stops. He has added starters and contributors in the NFL Draft and undrafted free agency, signed key free agents, both from the onset and throughout the year, and made steadying in-season moves via waiver claims and trades. Heading into the 2024 season, the entire Jets roster was acquired or extended by Douglas.

For Douglas, roster construction isn't a quick fix. "Ultimately, I think when you look at successful organizations, no matter what the sport, you don't see a lot of teams that build long-term success by buying their way out of it," he said in 2020. "You see the teams, the organizations that have long-term success, they draft well, and they develop their players."

Not long after his hiring, Douglas began implementing a variety of programs and initiatives throughout the organization all with the intent of having the "best culture in sports" at One Jets Drive. Five years later, Douglas and his staff have seen that plan come to fruition. After the success on defense the past two seasons, ranking third (2023) and fourth (2022) overall in the NFL, the early contributions of several young offensive players, and a top ranked special teams unit, the culture that Douglas and Saleh have built has become an attractive destination for players around the League, including four-time NFL MVP, Super Bowl XLV MVP, and 10X Pro Bowler Aaron Rodgers.

Since his hire, Douglas has improved the team's financial flexibility and added a number of draft assets, both by trading players with expiring contracts and draft-day deals. Through those deals, most notably the acquisition of two first-round picks and a third-round pick for safety Jamal Adams, as well as a second-round pick, fourth-round pick, and sixth-round pick for quarterback Sam Darnold, the Jets have picked in the first two rounds of the 2021, 2022, 2023, and 2024 drafts 10 times, including seven first-round selections.

Entering any draft, the mission for Douglas is always the same – add difference makers that fit within the culture and scheme. Over his five drafts as the general manager (2020-24), he has done just that, using top 45 picks on both sides of the ball, selecting tackle Olu Fashanu (No. 11, 2024), edge Will McDonald IV (No. 15, 2023), center Joe Tippmann (No. 43, 2023), cornerback Sauce Gardner (No. 4, 2022), wide receiver Garrett Wilson (No. 10, 2022), edge Jermaine Johnson (No. 26, 2022), running back Breece Hall (No. 36, 2022), and offensive lineman Alijah Vera-Tucker (No. 14, 2021), while showing mobility in each draft to target key players via moving up, first with Vera-Tucker and again in 2022 with Hall and Pro Bowler Johnson (2023).

Douglas has added starters and depth throughout the draft, highlighted by the selection of the NFL's 2022 Defensive and Offensive Rookies of the Year in first-team All-Pro cornerback Sauce Gardner and wide receiver Garrett

Wilson. With both Gardner and Wilson's recognitions, the Jets became just the third team in NFL history to win both awards in the same season. Additionally, Douglas' selections in Hall and Wilson helped the Jets become just the sixth team since 1970 with a 1,500-scrimmage yard running back and a 1,000-receiving yard wide receiver in the same season (2023), among players in their rookie or second season.

A key component of Douglas' draft and free agency philosophy is to match character with talent when adding to the roster. Prior to the start of training camp last season (2023), Douglas further exemplified his commitment to players who fit his vision by extending All-Pro and Pro Bowl defensive lineman Quinnen Williams and All-Pro linebacker Quincy Williams who originally joined the Jets as a waiver claim by Douglas (2021).

To help solidify the special teams unit, Douglas re-signed punter Thomas Morstead and kicker Greg Zuerlein this offseason. Morstead, a 15-year veteran, set franchise marks last season for punting average (48.8) and net punting average (41.8), while leading the League in punts inside the five-yard line (seven). Zuerlein, a 13-year veteran, finished last season with a 92.1% field goal percentage, the best mark in franchise history, while his 35 field goals made also set a franchise record.

Since becoming General Manager in 2019, Douglas has overseen a roster that fielded five players who earned First Team All-Pro recognition, an Offensive and Defensive Rookie of the Year, and eight Pro Bowlers.

Whether through free agency, the draft, or League trades, Douglas has remained committed to exploring every avenue for ways to improve the roster. Most recently via trades, Douglas has brought in Rodgers (2023) and defensive lineman Haason Reddick (2024) who have shown to be one of the best at their positions.

Among the priorities for Douglas has been transforming both the lines – offensive and defensive – into deep and talented units. Offensively, in addition to adding first and second round picks through the draft – Fashanu, Vera-Tucker, and Tippmann – has signed free agents, including All-Pro and Pro Bowler Tyron Smith and veterans John Simpson and Morgan Moses. On the defensive side, draft picks Johnson and McDonald, along with acquiring Reddick, and free agent signings Leki Fotu, Javon Kinlaw and Solomon Thomas have teamed with All-Pro Quinnen Williams to form a strength upfront on the Jets defense.

Throughout his time in the League, Douglas has put in the work and paid his dues, working as both a pro and college scout in Baltimore, Chicago, and Philadelphia, and helping shape three different Super Bowl winning rosters. Before joining the Jets, he spent the previous three seasons as the vice president of player personnel with the Eagles. In Philadelphia, he was a key component in acquiring many of the players that helped win Super

Bowl LII, including the game's MVP, quarterback Nick Foles.

Using every avenue to help improve the team, Douglas was part of a front office that acquired the players who scored all but two of the team's postseason touchdowns, including four of the five scores in the Super Bowl. A trio of 2017 unrestricted free agent signings - LeGarrette Blount, Foles and Alshon Jeffery — as well as a pair of street free agents — Patrick Robinson and Torrey Smith — all contributed scores on the team's title run. The Eagles' leading receiver in the Super Bowl, running back Corey Clement, was signed as an undrafted free agent, while the team's leading rusher in the game, running back Jay Ajayi, joined the club as a midseason-trade acquisition.

Prior to joining the Eagles, Douglas spent a season as the director of college scouting for Chicago (2015). Entering the NFL as a player personnel assistant (2000) the year Baltimore won Super Bowl XXXV, Douglas ascended within the Ravens organization, holding various posts in the club's scouting department, serving as a national scout (2012-15), Southeast area scout (2009-11), East Coast area scout (2008) and Northeast area scout (2003-07), helping add a number of prominent players via the draft, including the Super Bowl XLVII MVP, Flacco, as well as a number of Pro Bowl players – Ben Grubbs, C.J. Mosley, Justin Tucker and Marshal Yanda.

An All-Atlantic 10 selection, Douglas started 45-consecutive games at tackle for the University of Richmond. Following his collegiate playing career, he transitioned into a volunteer assistant coach role with the Spiders in 1999. As an offensive and defensive lineman at Mechanicsville (VA) HS, formerly Lee-Davis, Douglas was recognized as a two-time all-state honoree.

He and his wife, Shannon, have two daughters, Addison and Leighton, and a son, Thomas.

FLIGHT PATH

| New York Jets General Manager | 2019-Present 2019-Present |
|---|------------------------------|
| Philadelphia Eagles Vice President of Player Personnel | 2016-18 2016-18 |
| Chicago Bears Director of College Scouting | 2015 2015 |
| Baltimore Ravens National Scout | 2000-14 2012-14 |
| Southeast Area Scout | 2012-14 2009-11 |
| East Coast Area Scout | 2008 |
| Northeast Area Scout | 2003-07 |
| Player Personnel Assistant | 2000-02 |
| University of Richmond | 1999 |
| Volunteer Assistant Coach | 1999 |

PLAYING CAREER

University of Richmond (Tackle)

1995-98

PHIL SAVAGE

SENIOR FOOTBALL ADVISOR

JETS 6

PHIL SAVAGE is in his sixth season with the Jets as the team's senior football advisor. In his role, Savage evaluates college prospects and pro players, while providing valuable insight on the player personnel department's overall philosophy, grading system, and annual approach to building the club's roster and practice squad.

Savage was part of a scouting staff who drafted both the Offensive and Defensive Rookies of the Year in 2022, marking just the third time in NFL history a team has had both in the same year. Joining the team in June 2019, Savage brings over 25 years of NFL front office experience, including four seasons as senior vice president and general manager with the Cleveland Browns (2005-08). Prior to joining the Jets, he worked as the Reese's Senior Bowl executive director (2012-18) and served as the general manager of the Arizona Hotshots in the Alliance of American Football (2018-19).

Savage entered the League as a defensive assistant coach with the Browns (1991), before transitioning to scouting in 1994. He has held several positions with Cleveland (1991-95, 2005-08), Baltimore (1996-04) and Philadelphia (2010-12). During his nine seasons in Baltimore, the Ravens won Super Bowl XXXV and drafted 10 Pro Bowl players, including Pro Football Hall of Fame inductees, Jonathan Ogden, Ray Lewis, and Ed Reed. His tenure with the Browns was highlighted by a 10-win season in 2007 and the selection of perennial Pro Bowl and 2023 Pro Football Hall of Fame inductee Joe Thomas.

Prior to the NFL, Savage worked at the University of Alabama as a graduate assistant (1987) and tight ends coach (1988-89) before transitioning to a similar role at UCLA (1990). From 2009-17, he was the radio color commentator for the Crimson Tide Sports Network, when the Alabama Football program won five National Championships (2009, 2011, 2012, 2015, 2017). At the same time, he was also a front office insider for ESPN (2013-17) and provided analysis for SiriusXM on their NFL and college conference channels (2013-19). In 2017, St. Martin's Press published Savage's first book, 4th and Goal Every Day, Alabama's Relentless Pursuit of Perfection.



During his tenure with the Reese's Senior Bowl, he spearheaded the organization's efforts in securing the current title sponsor through The Hershey Company, while having a number of future All-Pro selections come through Mobile on their way to the NFL, including Josh Allen, Aaron Donald, Lane Johnson, Kyle Jusczcyk, Cooper Kupp, Zach Martin, and Fred Warner among others.

Savage received a degree in English from the University of the South in Sewanee, TN. He played quarterback and was also a three-time all-conference shortstop in baseball. He went on to receive a master's degree in physical education from the University of Alabama in 1989.

DAVID SOCIE

SENIOR DIRECTOR, FOOTBALL STRATEGY

JETS 8

DAVID SOCIE is in his eighth year with the Jets after returning to the organization in 2018 as the senior director, football administration. Socie is entering his first year as senior director, football strategy. His primary responsibilities include advising General Manager Joe Douglas and Jets staff on matters involving player contracts, the team's salary cap, trades, the NFL Collective Bargaining Agreement (CBA) and NFL Rules. He previously worked for the Jets during the 2006 season as the senior director, football administration.

Before rejoining the Jets, Socie worked at the National Football League office for over seven years as the director and then senior director of labor operations in the NFL Management Council. His responsibilities included advising club executives on matters involving player contracts, the salary cap, the CBA and NFL Rules. He also oversaw the approval process of all player contracts, monitored Clubs' compliance with the salary cap, and participated in the CBA negotiation process.

Prior to the NFL Management Council, Socie was an associate at Akin, Gump, Strauss, Hauer, and Feld, LLP, in Washington, D.C., from 1997-2006. He provided extensive legal representation of the NFL Management Council and NFL Clubs on matters involving player contracts, the CBA, and NFL Rules, including numerous arbitration proceedings.

Socie began his NFL career as a scouting intern with the Buffalo Bills in 1991-92. After working as a sports producer at WIVB-TV in Buffalo, NY in 1992-94, he continued his NFL career as a law clerk with the NFL Management Council in 1996-97.

Born in Buffalo, NY, Socie is a graduate of the State University of New York at Buffalo and St. John's University School of Law. He is a member of the New York State Bar.



NICK SABELLA

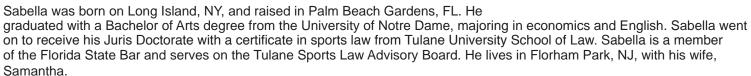
SENIOR DIRECTOR, FOOTBALL ADMINISTRATION

JETS 6

NICK SABELLA, now in his sixth season with the Jets, enters his first year as senior director, football administration. Prior to his promotion, Sabella spent two seasons as the assistant director, football administration and three seasons as the manager, football administration. In his role, Sabella's responsibilities include working with General Manager Joe Douglas on matters regarding salary cap management, player contract negotiations, compliance with the NFL Collective Bargaining Agreement (CBA) and NFL Rules, and strategic planning as it relates to player acquisition and roster construction.

Before joining the Jets, Sabella spent six seasons working for the Chicago Bears as a football administration assistant and then football administration coordinator. In those roles, his responsibilities included assisting with matters relating to the management of the salary cap, player contracts, and serving as a liaison between the NFL and club on CBA related issues.

Sabella began his professional football career as a legal intern while in law school for the New Orleans Saints before interning in the football administration departments for the Jets (2010) and Washington Commanders (2011). He also worked for the National Football League Management Council, serving as a law clerk and labor operations assistant.





CHRISTINA WEDDING


ASSISTANT DIRECTOR, PERSONNEL OPERATIONS

JETS 12

CHRISTINA WEDDING is now in her 12th season with Jets, enters her third as assistant director, personnel operations. In her role, she assists the entire personnel department including pro scouting, college scouting and football administration in the day-to-day logistics, overall planning for the department, communication with the league office, and internal communication among football operations departments.

She previously worked as coordinator, personnel operations for two years, after serving as administrative assistant to player personnel for seven years.

A New Jersey Native, Wedding grew up in Ocean County. She graduated from Marymount Manhattan College with a communication degree. Her and her husband, Chris, reside in Somerville, NJ.



JON CARR

DIRECTOR, COLLEGE SCOUTING

JETS I

JON CARR is in his seventh season as the director, college scouting with the Jets, working with General Manager Joe Douglas through the entire draft process including draft meetings, the scouting combine, pro days, and all-star games, as well as scouting staff evaluations.

Carr also works with Director, Scouting Operations Dan Zbojovsky on the organization and assignment of national and area scouts with their school visit responsibilities. He is responsible for evaluating players in assigned areas and draft board prospects from across the country.

Carr was part of a scouting staff who drafted both the Offensive and Defensive Rookies of the Year in 2022, marking just the third time in NFL history a team has had both in the same year.

Prior to joining the Jets, Carr spent 11 seasons with the Texans, the last three as their director of college scouting. He previously served as a national and college scout with Houston.

Before that, Carr worked as the wide receivers coach at the University of Toledo (2005-06), part of a staff that helped the school to the 2005 GMAC Bowl win. He was the offensive coordinator/ quarterbacks coach at Eastern Illinois (2003-04) after he began his college coaching career at Tennessee State, first as an assistant coach (1997-99) and later as the offensive coordinator (2000-02). During his time, the school won back-to-back Ohio Valley Conference Championships (1998 & 1999).

During the summer of 2002, Carr was a member of the Oakland Raiders staff as part of the NFL Bill Walsh Diversity Coaching Fellowship and has participated in the 2006 NCAA Expert Coach's Academy in Miami, the NFL Stanford Program for Managers at the Stanford Graduate School of Business in 2012 and the 2018 NFL Career Development Symposium. He has also worked with the National Football League Properties as the program coordinator for Chicago and Detroit summer youth innercity football camps.



Carr played quarterback at Southeast Missouri State from 1987-89 before transferring to Purdue, where he earned a degree in law and society in 1991. Carr has one son, Corbyn, and two daughters, Kennedy and Kayla.

DAN ZBOJOVSKY

DIRECTOR, PERSONNEL OPERATIONS

JETS 18


DAN ZBOJOVSKY is in his 18th year with the Jets and his fifth as the director, personnel operations. In his role, he is responsible for implementing the protocols of the pro and college scouting departments. He works to develop scouting tools and manage player information used to facilitate the scouting process, including the scouting combine, free agency, and the NFL Draft. Additionally, he evaluates players both in the NFL and at colleges throughout the country.

Zbojovsky was part of a scouting staff who drafted both the Offensive and Defensive Rookies of the Year in 2022, marking just the third time in NFL history a team has had both in the same year.

Originally joining the Jets in 2007 as a seasonal intern in the video department, Zbojovsky joined the scouting department as an intern in pro personnel the following year, before being hired as a player personnel assistant (2008), working in both the pro and college scouting departments and assisting the football administration department and coaching staff. In his previous role, he was the coordinator, college scouting (2009-18), where he managed the day-to-day operations that led up to the NFL Draft and served in various scouting capacities for both the college and pro personnel departments.

Born in Trenton, NJ, Zbojovsky graduated Magna Cum Laude with a bachelor's degree in health and exercise science from The College of New Jersey (2007), where he spent three years as a video coordinator and one season as a student-assistant coach for the football team.

Zbojovsky and his wife, Kelly, reside in Randolph, NJ with their daughter, Avery, and son, Evan.



GREG NEJMEH

DIRECTOR, PRO PERSONNEL

JETS 16

GREG NEJMEH is now in his 16th year with the Jets and his fifth as the pro personnel director. He has previously served as coordinator, pro scouting (2018), pro scout (2014-17), and a pro personnel assistant (2011-13) after initially joining the organization as a scouting intern in 2009.

In his current role, Nejmeh is responsible for the day-to-day operation of the pro personnel department, the oversight of the free agency process and all pro player evaluations, including potential signings from the CFL and other pro leagues.

In-season, Nejmeh manages all potential free agent signings, monitoring daily league transactions and NFL practice squads for potential waiver claims, signings or workouts. He also oversees free agency evaluations and cross-checks by both himself and his staff for the upcoming league year.

Working closely with the coaching staff, Nejmeh and the pro personnel staff scout upcoming opponents, preparing and presenting the weekly advance report.

Nejmeh also assists the football administration department on transaction negotiations as well as leads the communication from pro personnel to all other necessary departments in the organization.

A graduate of The College of New Jersey where he studied political science, Nejmeh played quarterback at TCNJ prior to becoming a student quarterback coach during his junior and senior year. He was inducted into Midland Park High School's Hall of Fame in 2016 after a three-year career playing quarterback that saw him set every school passing record.

Nejmeh and his wife, Melissa, have three children, daughter, Kenzie, and sons, Mack and Tate.



KEVIN MURPHY

ASSISTANT DIRECTOR, PRO PERSONNEL

JETS 7

KEVIN MURPHY is in his seventh season with the Jets and his sixth as the assistant director, pro personnel, after joining the organization as a pro scout (2018). Before the Jets, he worked in NFL pro departments with Buffalo and Houston for 10 seasons.

In his current role with the Jets, Murphy assists in the day-to-day operations of the pro personnel department, conducting assigned player evaluations for free agency throughout the season, while monitoring league transactions and NFL practice squads for potential signings or workouts. He also takes a key role in the advance scouting of future opponents for the coaching staff.

Prior to his time with the Jets, Murphy joined the Bills as a pro scout for two seasons (2015-16) before spending the previous eight years (2006-13) working with the Texans. During his time with the Texans, he served seven seasons as a pro scout responsible for evaluating players from teams around the NFL and CFL after beginning his tenure as a pro scouting intern.

Murphy earned four letters as a long snapper at Fresno State (1999-2002), graduating with a degree in recreation administration. Following his collegiate career, he coached tight ends and special teams at Western New Mexico (2003) and then spent two years as a graduate assistant at Mississippi State (2004-05), earning a master's degree in sports administration.

A San Diego native, Murphy is an avid traveler and enjoys playing golf.



BRIAN SHIELDS

DIRECTOR, FOOTBALL ANALYTICS


JETS 10

BRIAN SHIELDS is now in his 10th year with the New York Jets and seventh heading the team's analytics department, having been promoted to director in 2020. In his role, Shields oversees football research and data analysis for the club's player evaluation, roster management, in-game decision-making, and resource allocation strategies. He also has traditional pro and college scouting responsibilities. Prior to transitioning into analytics after the 2018 draft, he worked as a college Area Scout for three seasons, covering the West region.

Before joining the Jets, Shields spent a total of six seasons working in several roles for the St. Louis Rams, most recently as an Area Scout (2013-15), covering the West. He also cross-checked safeties as part of the team's yearly draft preparations.

As a Player Personnel Analyst for the Rams in 2012, he had both pro and college scouting duties that included covering schools in the Northeast region, cross-checking draftable safeties, evaluating nine NFL rosters, giving advance scouting reports on select opponents, and cross-checking all guards, safeties, and linebackers for free agency.

Shields graduated from Princeton University in 2007, where he played wide receiver on the football team and competed as a sprinter for the track team. He received his MBA from the Paul Merage School of Business at the University of California, Irvine in 2011. He and his wife, Christine, reside in Whippany. NJ.



JAY WHITMIRE

MANAGER, FOOTBALL ANALYTICS



IFTS 4

BENJAMIN HOSHAL

ASSISTANT, FOOTBALL ANALYTICS



IETE '

EVAN ARDOIN

SENIOR PRO SCOUT

JETS .


EVAN ARDOIN is in his eighth year with the New York Jets and first as a senior pro scout, after previously serving as a pro scout for five seasons. Ardoin transitioned to pro personnel after two years as a college area scout.

Ardoin was part of a scouting staff who drafted both the Offensive and Defensive Rookies of the Year in 2022, marking just the third time in NFL history a team has had both in the same year.

In his current role, Ardoin evaluates players in free agency, cross-checking pending free agents for the upcoming league year. Additionally, he monitors League transactions and evaluates street free agents, practice squad players from other teams, and current developmental league players for signings or workouts. He also scouts upcoming opponents and prepares advance reports for the coaching staff.

Prior to joining the Jets, Ardoin spent his first 11 seasons in the league with St. Louis/Los Angeles (2007-17). With the Rams, he was responsible for evaluating college players in the Midwest region. His area included schools in Missouri, Iowa, Minnesota, Wisconsin, Illinois, Indiana, Ohio, and Michigan.

Before earning a degree in economics from the University of Missouri-St. Louis, Ardoin attended College of the Holy Cross, where he played linebacker for the Crusaders. In 2009, he was named to the St. Louis Business Journal's 30 Under 30 list. Ardoin and his wife, Heather, have twins, Felix and Margot.



RAY AGNEW

PRO SCOUT

JETS 8

RAY AGNEW, now in his eighth season with the Jets, enters his sixth year as a pro scout, after initially starting as a seasonal assistant in the player personnel department. In his role, he assists in the day-to-day logistics of the pro personnel department, monitoring league transactions, evaluating players during final cuts and free agency, while also assisting in the weekly advance report for the coaching staff.

Agnew was part of a scouting staff who drafted both the Offensive and Defensive Rookies of the Year in 2022, marking just the third time in NFL history a team has had both in the same year.

Before the Jets, Agnew worked at the Elite Football Academy in St. Louis, helping prepare and train high school football players for potential college football careers.

After entering the NFL as an undrafted free agent fullback, Agnew saw action in 12 games (nine starts) with Cleveland (2014), before spending time with Dallas in the offseason and the Washington practice squad the following year. He played 36 games for Southern Illinois (2009-13), graduating with a degree in business management.

A native of St. Louis, MO, Agnew and his wife now reside in New Jersey with their daughter, Noah Sinclair. The son of Kathy and Ray, his father was an 11-year veteran with New England, the Giants and St. Louis and currently serves as the assistant general manager for the Detroit Lions. Agnew has two brothers also in football, Malcolm, who serves as the running backs coach at Stanford and, Keenan, a scouting assistant with the Titans.



DOMINIC ESPOSITO

PRO SCOUT


DOMINIC ESPOSITO, now in his sixth season with the Jets, enters his third year as a pro scout, after serving as a player personnel assistant. In his role, he assists the pro personnel department by providing player evaluations, monitoring daily transactions across the League and contributing to the weekly advance reports for the coaching staff.

Esposito was part of a scouting staff who drafted both the Offensive and Defensive Rookies of the Year in 2022, marking just the third time in NFL history a team has had both in the same year.

Esposito began his career with the Jets as a training camp intern in 2019. Following training camp, he became a seasonal intern for the remainder of the season.

Prior to joining the Jets, Esposito served as the assistant director of player personnel at the University of South Alabama (2018-19), where he graduated with a degree in business management. After transferring as an offensive lineman from Monmouth University, he walked onto South Alabama's football team, where he finished his playing career.

A native of Jacksonville, FL, Esposito now lives in Chatham, NJ. The son of Dana and Puck Esposito, his father served as a Naval Aviator for 30 years and his mother is a manager of a bank in Alabama. His sister, Emily, is a sales communications executive with Boston Beer Company and currently resides in Alabama with her husband Kyle and daughter Lucy. His sister, Naomi, is a Naval Academy graduate, currently flying F.A-18s for the United States Navy and is a recent graduate of the U.S Navy Fighter Weapons School TOP GUN.



RYAN DARCEY

PRO PERSONNEL ASSISTANT



IORDAN BURTON

PLAYER PERSONNEL ASSISTANT



THOMAS WITTY

ASSISTANT, PERSONNEL OPERATIONS



DOM GREEN

NATIONAL SCOUT

JETS 10

DOM GREEN is in his 10th year with the New York Jets and seventh as a national scout after joining the organization in 2015. He has been responsible for scouting first round selections of Quinnen Williams, Ahmad "Sauce" Gardner, and Garrett Wilson. Green is a two time recipient of the AFC BART Award (2022-23), voted on by peer scouts. Prior to the Jets, he spent the previous six years with the Kansas City Chiefs (2009-14).

Green was part of a scouting staff who drafted both the Offensive and Defensive Rookies of the Year in 2022, marking just the third time in NFL history a team has had both in the same year.

With Kansas City, Green was promoted to assistant director of college scouting under Andy Reid after three years as the Eastern regional scout and one year as the Southeast area scout. He spent three seasons with Tampa Bay (2006-08) as the Southeast area scout before joining the Chiefs. He earned his first NFL job as a strength intern for the Miami Dolphins in 1996 under Hall of Fame Coach Jimmy Johnson.

Green coached for seven years at Southwest Mississippi Community College (1999-2005), the last five as the head coach (2001-05). Prior to that, he had two stints with Middle Tennessee State as an assistant coach (1995, 1997-98) and was a graduate assistant at the University of Mississippi (1992-94).

While attending Mississippi College, Green was a member of the football squad playing center/guard for two years. He graduated with both a bachelor's and master's degree from the college. Married to wife, Jennifer, the couple have a son, Jack, and daughter, Mary Lauren.



JAY MANDOLESI

NATIONAL SCOUT

JETS 21

JAY MANDOLESI is in his 21st year with the New York Jets and eighth as a national scout after spending nine years as an Area Scout, covering primarily the Southeast Region. In his time scouting with the Jets, he has covered the majority of the country, including the Northeast, Southeast, Midwest and Southwest regions.

Mandolesi was part of a scouting staff who drafted both the Offensive and Defensive Rookies of the Year in 2022, marking just the third time in NFL history a team has had both in the same year.

Prior to his stint as an area scout, Mandolesi spent three years as the Jets coordinator of college scouting, where he was responsible for maintaining the day-to-day operations of the college scouting department regarding scouts' scheduling, university relations and processing and organizing the information gathered on draft-eligible players.

In 2004, his first season with the Jets, Mandolesi was an assistant in the Jets video department. The following season (2005), he joined the coaching staff as a defensive assistant, compiling breakdowns of opposing offenses, assisted with coaching linebackers and assembled weekly playbooks.

Before the Jets, Mandolesi spent two years as an intern for the New England video department, during which time the Patriots won Super Bowl XXXVIII.

Born in Springfield, MA, Mandolesi earned a bachelor's degree in sports management in 2004 from Springfield College, where he was a four-time All-New England discus thrower. He and his wife, Michelle, have two sons, Landon and Brice. The family resides in Cary, NC.



JOHNATHON STIGALL

SENIOR REGIONAL SCOUT

JETS 11

JOHNATHON STIGALL, now in his 11th year with the New York Jets and third as senior regional scout, after eight as an area scout. For Stigall, 2024 marks his 26th season as a scout in the NFL.

Stigall was part of a scouting staff who drafted both the Offensive and Defensive Rookies of the Year in 2022, marking just the third time in NFL history a team has had both in the same year.

Prior to joining the Jets, Stigall scouted the Midland and Southwestern regions for the Cleveland Browns (2010-13). Prior to joining the Browns scouting staff, he scouted for the Philadelphia Eagles (2006-10), the Miami Dolphins (2000-06), and Chicago Bears (1999-00).

Stigall and his wife, Melissa, have four daughters, Berkeley, Annabelle, Sadie, and Sylvie. He and his family reside in Peoria, IL.



ANDY DAVIS

COLLEGE SCOUT

JETS 12

ANDY DAVIS is in his 12th season with the New York Jets and seventh as a college scout. He previously worked as a pro scout for two years, after serving as a scouting assistant (2015) and a football operations intern (2013-14).

Davis was part of a scouting staff who drafted both the Offensive and Defensive Rookies of the Year in 2022, marking just the third time in NFL history a team has had both in the same year.

A graduate of the University of Scranton, he is married to his wife, Tara.



ANDREW DOLLAK

COLLEGE SCOUT

JETS 7

ANDREW DOLLAK is now in his seventh season with the New York Jets after initially joining the team as a scouting intern (2018). A college scout since then, he covers the West Coast for the organization.

Dollak was part of a scouting staff who drafted both the Offensive and Defensive Rookies of the Year in 2022, marking just the third time in NFL history a team has had both in the same year.

Prior to joining the Jets, Dollak served as the director of recruiting at Texas A&M under Jimbo Fisher and Kevin Sumlin after working as the assistant director of recruiting at Arizona State, his second stint at his alma mater.

Dollak's spent one season (2015) as a scouting assistant with the Titans, joining Tennessee after three seasons as a recruiting assistant with the Sun Devils, graduating in 2013.

Born in Mission Viejo, CA, Dollak was raised in the East Valley of Arizona, attending Higley (AZ) HS in Gilbert. AZ.

He is a volunteer member of the Union County Medical Reserve Corps, assisting the community in any regional emergencies. He is an avid traveler having visited five out of seven continents, aspires to play the top 100 golf courses in the world and is a fan of many genres of music. Pierce and his family reside in New Jersey.



DREW MORRIS

COLLEGE SCOUT

JETS 7

DREW MORRIS now in his seventh season as a college scout with the New York Jets and ninth with the organization, after serving in the pro personnel department for two years.

Morris was part of a scouting staff who drafted both the Offensive and Defensive Rookies of the Year in 2022, marking just the third time in NFL history a team has had both in the same year.

Morris previously worked for the CFL's Winnipeg Blue Bombers for four seasons, both as a national scout (2013-15) and regional scout (2012) where he targeted active and free agent NFL players for the CFL and evaluated current CFL players.

Prior to his time with the Blue Bombers, Morris coached wide receivers at Catholic Memorial High School in Waukesha, WI, during the 2012 season as the school won the WIAA State Football Championship.

Morris initially entered the NFL as an intern in the player personnel department for the Atlanta Falcons in the summer of 2012.

Morris earned his bachelor of arts degree from Indiana University in 2012. The Menomonee Falls, WI, native currently resides in Wisconsin, with this wife, Jenna and their daughters, Madison and Brooklyn.



CHRIS NOLAN

COLLEGE SCOUT

CHRIS NOLAN is now in his sixth season with the New York Jets as a college scout. For Nolan, 2024 marks his 11th as a scout in the NFL.

Nolan was part of a scouting staff who drafted both the Offensive and Defensive Rookies of the Year in 2022, marking just the third time in NFL history a team has had both in the same year.

Prior to joining the Jets, Nolan spent three seasons as a player personnel scout with Philadelphia. Before Philadelphia, Nolan spent a season as a personnel assistant (2015) with the Baltimore Ravens after a year as a season equipment assistant (2014) with the Atlanta Falcons. He entered the league as a summer equipment assistant with the Miami Dolphins (2010).

Nolan received a degree in sociology from University of Northern Colorado, where he was the men's lacrosse team captain.





COACHING STAFF



NEW YORK JETS MEDIA INFORMATION



Now, in his fourth season with the New York Jets, Head Coach Robert Saleh has established a program that develops young players, producing four First-Team All Pros and four Pro Bowls by players in their first four seasons in the League – including three players in their first three seasons (Quinnen Williams, Sauce Gardner & Jermaine Johnson) tied for the most in the NFL over the last two seasons, while on offense, Breece Hall and Garrett Wilson have been Pro Bowl alternates. Additionally, since becoming head coach (2021), his group has seen 12,554 snaps by rookies, the fifth-most in the NFL, including 144 starts, the third highest over that span.

In his first season (2021), Saleh's opening day roster was the youngest in the League, and became only the second team since the merger led by rookies in passing yards, rushing yards and receiving yards. In his second season (2022), Garrett Wilson and Sauce Gardner earned Offensive and Defensive Rookie of the Year honors respectively. Last season (2023), while the average age of the opening day roster increased, 64.1% of the team's offensive yardage was gained by rookie and second-year players, second-highest in the NFL, and two of the team's Pro Bowlers were both second-year players: Gardner and Jermaine Johnson.

Over the past two seasons, the Jets defense has ranked fourth and third respectively, allowing just over 300 yards per game. After finishing 32nd in his first season behind a defense that used 40 different players (second most in the League), the defense increased to fourth, becoming one of just five teams since 2000 to finish in the top five a season after ranking last the year before (2021).

Saleh's late-game management was crucial in 2023 as the Jets registered four wins after trailing in the fourth quarter, tied for the second most in the NFL. In the second half and overtime, the Jets allowed 7.65 points per game, tied for the third-lowest total in the League and held opponents to seven points or less in 10 of 17 games,

tied for the most in the NFL.

Additionally, after recording 16 takeaways in 2022, which ranked 29th in the League, Saleh made forcing turnovers a priority for the 2023 season, resulting in 27 takeaways, tied for the eighth best in the League.

Saleh oversaw the sixth-largest win improvement in the League in 2022, as the Jets increased their total three wins. Despite using three different starting quarterbacks, they improved in nearly every offensive category, while the defense finished fourth, one of just five teams since 2000 to rank in the top five a season after finishing last the year before.

While the team improved overall in 2022, Saleh also oversaw the development of the Offensive and Defensive Rookies of the Year in wide receiver Garrett Wilson and cornerback Sauce Gardner. Additionally, Saleh led a roster that included four Pro Bowl selections, two First-Team All-Pros, and one Second-Team All-Pro that season.

As the season progressed, seven of the final eight games were within a score in the fourth quarter, compared to four of the first nine games. Playing those close games against six teams that finished with winning records, including three playoff teams, the team also improved their numbers on defense in points per game, yards per play, pass yards per attempt and yards per rush over the final seven weeks. On offense, they averaged 5.19 yards per carry over the final eight weeks, the second best in the League.

In his first season with the Jets (2021), Saleh oversaw the league's youngest roster with an opening day age of 25.13. Rookies played 5,675 snaps for the Jets and started a League-high 76 games. They became only the second team since the merger led by rookies in passing yards, rushing yards and receiving yards.

As the season progressed, the young roster did just that. Seven of the final eight games were within a score in the fourth quarter, compared to four of the first nine games.

Playing those close games against six teams that finished with winning records, including three playoff teams, the team also improved their numbers on defense in points per game, yards per play, pass yards per attempt and yards per rush over the final seven weeks. On offense, they averaged 5.19 yards per carry over the final eight weeks, the second best in the league.

Before joining the Jets, Saleh spent four seasons as the defensive coordinator with San Francisco. From 2017-20, The 49ers ranked third in the league in passing yards allowed (211.4), holding opposing quarterbacks to the eighth lowest completion percentage (62.9%), while producing Pro Bowl players at linebacker (Fred Warner), cornerback (Richard Sherman), and defensive line (Nick Bosa & DeForest Buckner), with Bosa also earning 2019 Defensive Player of the Year honors.

The last two seasons under Saleh, the 49ers defense led the League in passing defense (188.6), ranking in the top 10 in passer rating allowed (85.8), completion percentage allowed (62.4%), tackles for loss (154) and defensive touchdowns (six), while also helping San Francisco advance to Super Bowl LIV.

In his final season with the 49ers (2020), Saleh's unit still finished fifth in the League in total defense and fourth in passing defense, despite an injury-plagued season, getting career years from cornerback Jason Verrett, who started 13 games after playing in just six total the previous four seasons and defensive lineman Kerry Hyder, who started 14 games after logging more than 450 snaps in a season just once in his five previous years in the League. Hyder finished the season as one of just 11 defensive linemen with at least 8.0 sacks, 15 quarterback hits and 40 total tackles.

A key part of the team's Super Bowl LIV run (2019), Saleh's defense finished second in total defense, first in passing defense and third in third-down defense, while producing 48 sacks (tied for the fifth most in the League), and 28 takeaways (the sixth most). The San Francisco defensive line saw four players – Arik Armstead (10.0), Bosa (9.0), Buckner (7.5), and Dee Ford (6.5) – all produce at least 6.5 sacks, the only team in the NFL to have four-or-more players with 6.5-or-more sacks that season. In the postseason, the defense allowed just over 300 yards per game, holding opponents to just 31.4% on third down and producing seven total takeaways, including two interceptions of League MVP Patrick Mahomes in the Super Bowl, the only game Mahomes had more than one interception that season.

In Saleh's second season with the 49ers (2018), the defense was one of six to allow fewer net yards per game, rushing yards per game, and passing yards per game than they did the previous season. In 2017, his first as a coordinator, San Francisco allowed .62 yards fewer per play, the third best improvement in the League. Over

the final eight weeks, they ranked second in the League in rushing yards allowed and fourth in yards per carry.

Coaching linebackers for three seasons in Jacksonville, Saleh oversaw a linebacker group that included Paul Posluszny and Telvin Smith as the pair each finished in the top five in the League in total tackles between 2015-16 (according to Radar360). The team's linebackers were also a key part of a Jaguars defense that ranked fifth in passing defense and sixth in opponent rushing average in 2016, and fifth in rushing average allowed in 2015.

Prior to his time in Jacksonville, Saleh spent three seasons in Seattle as a defensive quality control coach, responsible for assisting the defensive staff with day-to-day duties with a focus on the linebackers, while learning an important lesson from Head Coach Pete Carroll:

"The biggest influence I took from Coach Carroll is from a philosophy standpoint," Saleh said in 2017. "Understanding who you are as a person. Understanding what's important to you as a person. And, how to apply it to the message that you're trying to deliver. Understanding that everybody has a style and that every style is the right style provided you apply it in the right way. So, just from a philosophy standpoint, speaking to people, handling people is where I have my greatest growth from Coach Carroll."

In those three seasons, he helped develop linebackers Bobby Wagner (2012 second-round pick) and K.J. Wright (2011 fourth-round pick) as the two became future Pro Bowl selections. A part of the Seahawks Super Bowl XLVIII winning staff, another of the team's linebackers, seventh-round pick Malcolm Smith, earned MVP honors after Smith registered nine tackles, a fumble recovery and a 69-yard interception returned for a touchdown.

Saleh began his NFL coaching career in Houston as a coaching intern (2005), becoming a defensive assistant (2006-08) and ultimately the linebackers coach (2009-10). Linebackers DeMeco Ryans (2006) and Brain Cushing (2009) each earned Associated Press Defensive Rookie of the Year honors while Saleh was there and were both selected to the Pro Bowl in 2009. That season, the tandem finished in the top 10 in the League in total tackles (according to Radar360).

Before his start as an NFL coach, Saleh spent three seasons coaching college football at Central Michigan (2004), beginning his coaching career at Michigan State (2002) as an offensive assistant/tight ends coach before becoming a defensive assistant/defensive line the following season.

A native of Dearborn, MI, Saleh attended Northern Michigan University where he started for four years at tight end. He earned his finance degree, beginning a career as a credit analyst before getting into coaching.

Saleh and his wife, Sanaa, have seven children, sons,

Adam, Zane, Michael, Sam, and Jacob, and daughters, Mila and Ella. Born to Lebanese parents, Sam and Fatin, he is considered one of three Arab-American head coaches in NFL history and believed to be the first Muslim-American head coach.





BRANT BOYER returns for his ninth season as the special teams coordinator of the New York Jets after initially joining the team in 2016. Under three different head coaches in his time with the Jets, Boyer has transformed the special teams unit into one of the best in the League.

Roster change has been a constant for Boyer, but despite the changes, his group has posted top 10 rankings in total touchdowns (5th – eight, scoring via punt return, kickoff return and via fumble recovery), blocked punts (2nd - seven), and opponent kickoff return average (4th - 21.1) since being named special teams coordinator in 2016.

This past season (2023), Boyer's unit finished first in opponent punt return average (44.5), first in opponent kickoff return average (15.4), second in punts inside the 20 (36), tied for third in punts blocked (1), tied for third in special teams touchdowns (1), eighth in field goal percentage (92.3%), and eighth in punt return average (48.8). Additionally, Boyer's group finished third in the NFL in Rick Gosselin's special teams rankings, compiling 278 points on the season, while also finishing fifth in the NFL in DVOA (defense-adjusted value over average) with 3.09%.

Additionally, Boyer helped kicker Greg Zuerlein record five made field goals from 50+ yards in 2023, the sixth season of his career with at least 50+ field goals made, including each of his seasons with the Jets. Boyer also saw punter Thomas Morstead establish franchise marks for punting average (48.8) and net punting average (41.8) in 2023.

During the 2022 season, the Jets were the only team in the NFL to record three blocked kicks and a successful onside kick, becoming one of only 17 teams in the League to accomplish this since 2000. While the unit found success as a whole, Boyer also helped his players reach individual milestones throughout the year.

After recording a single-season best 14 special teams tackles in 2022, team captain Justin Hardee was selected to his first Pro Bowl, becoming just the sixth Jets special teamer to be selected to the Pro Bowl since 1970 and the only core special teamer. Of the six, four have come under Boyer's tenure with all four being their first career selection. Additionally, Boyer has also helped two players earn First-Team All-Pro recognition in both returner Andre Roberts (2018) and returner Braxton Berrios (2022).

Additionally, under Boyer's lead in 2022, Zuerlein recorded three of the four longest field goals in franchise history and became one of four Jets to convert multiple field goals of 55+ yards as a Jet. Zuerlein also became one of just five kickers in the NFL to convert a 60+ yard field goal.

In 2021, Boyer's special teams finished second in the League in DVOA, highlighted by the wide receiver/return specialist Braxton Berrios' first-team All Pro selection. Berrios, who led the NFL in

kickoff return average, also ranked second in punt return average

(among players with 15 PRs) and was only the 10th player since 1970 with top three finishes in both KOR and PR and the first since another Boyer charge, Andre Roberts in 2018. Boyer is currently the only coach to have multiple players with the accolade. As a result, the Jets were the only team in 2021 to finish in the top five in both kickoff and punt return average.

Hardee registered a single-season best in his first season under Boyer after posting 12 special teams to lead the team. In addition, punter Braden Mann (returning from an injury suffered Week One) and kicker Eddy Piñeiro both finished 2021 strong as Mann posted a 43.0 net punting average, fifth best in the league, over the last four games and Piñeiro, signed in Week 14 connected on all eight FG attempts as a Jet. In Mann's absence, veteran punter Thomas Morstead averaged 43.0 net yards per punt, a top five single-season average in his 12-year NFL career.

In 2020, punter Braden Mann establish a rookie franchise record in punting average (43.9) under Boyer, while setting another team rookie record with a 60-yard punt. Kicker Sam Ficken, the only returning kicker Boyer has had in his five seasons, was connected on all 12 of his attempts under 50 yards one of three kickers with no misses on at least 10 attempts last season.

In 2019, Boyer's group finished fourth in the League in special teams DVOA, their second consecutive season in the top five, despite new primary players at kicker, punt returner and kick returner. Overall, the group ranked in the top five in coverage touchdowns (two), punt return average (11.4), kickoff return average against (19.3) and fumble recoveries (two).

After they averaged a league-low 6.8 yards per punt return from 2013-17, the Jets had first and second place finishes in 2018 and 2019 respectively, as Boyer narrowly missed becoming the first coach since the merger to have two different returners lead the league in punt returns in consecutive seasons.

In 2018, in addition to their number one ranking from both FootballOutsiders.com and Rick Gosselin, Boyer's group finished in the top five league-wide in kickoff return average (third; 26.9), punt return average (first; 13.0) and field goal percentage (fourth; 91.7%). The unit also blocked three kicks — a punt, a field goal and an extra point — one of just three teams with at least three blocked kicks and one of just two with a block of all three.

Among the many superlatives by the Jets special teams unit in 2018 were kicker Jason Myers earning a Pro Bowl selection after tying Nick Folk's field goal percentage franchise record, connecting on 33-of-36 field goals (91.7%) and finishing with the second-most made field goals and tying for the second most points for a single season in franchise history. Additionally, Myers made all five of his attempts of 55+ yards, the most in a single year in NFL history, and

now accounts for five of the 11 makes from 55+ yards in Jets history.

Roberts, a wide receiver/return specialist, was named a first-team All Pro and selected to his first Pro Bowl in nine NFL seasons, led the league in punt return average (14.1) and finished second in kickoff return average (29.4) last season, one of just 12 qualifying players to finish in the top three in both in the same season since 1970.

In 2017, Boyer oversaw second-year punter Lachlan Edwards establish franchise records with 46.6 gross and 40.5 net punt averages, ranked third in the league with 33 punts inside the 20-yard line, the second most in Jets history. Additionally, kicker Chandler Catanzaro, a 2017 acquisition, improved on his field goal percentage from 75% in 2016 to 83.3%, as well as connecting on 100% of his extra point attempts, the first time he had done so since his rookie season. Catanzaro also connected on a 57-yard field goal, the longest in team history.

Among Boyer's coverage units, the Jets allowed just 20.0 yards per kickoff return in 2017, the eighth lowest average in the league.

In his first season (2016), kicker Nick Folk connected on 87.1% of his field goal attempts, tied for the sixth best in the league that season and the fourth highest mark in team history.

Boyer joined the Jets after a four-year tenure in Indianapolis (2012-15), where he aided a Colts special teams unit that ranked in the top 10 league-wide during that span in net punting average (third), kickoff return average (fourth), kickoff touchbacks (fourth) and field goal percentage (seventh), despite using three different players as primary punt returners and four different kick returners in his four seasons.

During the 2015 season, the Indianapolis special teams unit established an NFL record with just 156 kickoff return yards allowed for the season, besting the previous mark of 254 set by Denver in 1992.

In 2014, both punter Pat McAfee and kicker Adam Vinatieri received Associated Press First-Team NFL All-Pro and Pro Bowl honors under Boyer as McAfee converted a career-high three onside kicks and set single-season franchise records for punts pinned inside the 20-yard line (30), net punting average (42.8) and kickoff

touchbacks (70), while Vinatieri made 30 of 31 field goals and also converted 35 consecutive attempts, the fourth-longest streak in NFL history.

In 2013, Boyer found and coached Matt Overton to his first career Pro Bowl selection, one year after discovering the long snapper at a specialists combine in Arizona and bringing him to Indianapolis for a workout prior to his signing in April 2012.

Prior to joining the Colts, Boyer was twice a training camp intern, first for the Cleveland Browns (2009) and later for the New York Giants (2010).

Before entering the coaching ranks, Boyer played linebacker and was a standout on special teams for the Miami Dolphins (1994), Jacksonville Jaguars (1995-2000) and Cleveland Browns (2001-03). He served as a special teams captain for both the Jaguars and Browns and led Cleveland in tackles in 2002 and 2003. Boyer was a two-time member of USA Today's All-Joe Team, once as a linebacker and once as a special teams player. In 2002, his teammates selected him for the Cleveland Browns Unsung Hero Award.

Boyer played in 129 career games and totaled 250 tackles, 13.0 sacks, six interceptions, one forced fumble and 15 passes defensed. He originally entered the league as a sixth-round selection of the Miami Dolphins in the 1994 NFL Draft.

Before entering the NFL, Boyer was an inside linebacker and team captain at the University of Arizona as part of the school's "Desert Swarm" defense. He led the team in tackles during his senior season, helping the Wildcats to their first 10-win season in 90 years and a victory in the 1993 Fiesta Bowl, and earned a place in the school's Ring of Honor.

| | FLIGHT PATH | |
|----------------------|---------------------------|--------------|
| COACHING CAREER | | |
| New York Jets | Special Teams Coordinator | 2016-Present |
| Indianapolis Colts | Assistant Special Teams | |
| New York Giants | Training Camp Intern | 2010 |
| Cleveland Browns | Training Camp Intern | 2009 |
| PLAYING CAREER | | |
| Cleveland Browns | Linebacker | 2001-03 |
| Jacksonville Jaquar | sLinebacker | 1995-00 |
| Miami Dolphins | Linebacker | 1994 |
| University of Arizon | aLinebacker | 1992-93 |



KEITH CARTER begins his second year with the New York Jets after being hired as the offensive line coach/run game coordinator in January 2023.

Despite using 13 different starters on the offensive line in 2023 due to injury, the most in the League, Carter oversaw an offensive line that helped second-year running back Breece Hall reach 1,585 scrimmage yards, the fourth-best in the NFL. Additionally, Hall became the only running back in 2023 with 75+ receptions and 500+ receiving yards.

Prior to joining the Jets, Carter served as the offensive line coach for the Tennessee Titans for five seasons where he helped the Titans become a top five rushing offense, averaging 139.9 yards per game, the second-best in the League. Additionally, in his five years with Tennessee, their 11,471 rushing yards ranked second, while their 4.67 yards per rush was the fourth-best in the NFL. They ranked in the top 10 in rushing four of five seasons and never averaged fewer than 125 yards per game in any season.

In 2022, Carter's line helped block for running back Derrick Henry, who recorded the second-most rushing yards (1,538) and rushing touchdowns (13) in the NFL. Additionally, the team recorded two rushes of 50+ yards this past season, tied for the second-most in the League. With his lead, the Titans recorded a 90.3 run grade that season, according to Pro Football Focus, the sixth-best in the League.

In 2021, Carter saw an offense that finished fifth in rushing, averaging 141.4 rushing yards per game and helped left guard Rodger Saffold III receive his first career Pro Bowl selection.

During the 2020 season, Carter's line helped blocked for the NFL's second-ranked rushing offense (168.1 yards per game), while their 25 sacks allowed was the sixth-best in the League. The unit helped Henry lead the NFL in rushing (2,027 yards) for the second consecutive year and record the fifth-highest single-season rushing total in NFL history.

The Titans offense finished third in the NFL in rushing (138.9 yards per game) in 2019, with Henry leading the League in rushing yards (1,540). Additionally, his line helped block for quarterback Ryan Tannehill who completed 70.3% of his passes that season, the third-best in the NFL and recorded a League high 117.5 passer rating on the year.

During Carter's first year with the team in 2018, the Titans offense ranked seventh in rushing (126.4 yards per game), with Henry finishing second in the AFC with 1,059 rushing yards and third in the NFL with 12 rushing touchdowns. With Carter's guidance, left tackle Taylor Lewan was named to the Pro Bowl that season.

Prior to his role in Tennessee, Carter spent three seasons with the Atlanta Falcons, serving as their assistant offensive line coach from 2015-16 before being promoted to the team's running backs coach for the 2017 season. Carter was a part of a coaching staff in 2016 who helped the Falcons reach Super Bowl LI. Their offensive line helped quarterback Matt Ryan receive NFL MVP recognition and paved the way for the fifth-best rushing team in the League that season (120.5 yards per game).

Carter spent time at San Jose State in 2014, where the team ran for 1,696 yards and 11 touchdowns, while averaging 141.3 rushing yards per game.

From 2012-13, Carter served on the Seattle Seahawks staff as the offensive quality control coach and was a part of the team's Super Bowl XLVIII Championship in 2013.

Prior to his time in the NFL, Carter coached at the collegiate level at the University of San Diego, University of Redlands, Wagner College, and his alma-mater, UCLA.

Carter played tight end and fullback at UCLA from 2001-04 and is the grandson of Pro Football Hall of Fame defensive end Gino Marchetti, who played for the Baltimore Colts for 13 seasons.

A native of Downingtown, Pennsylvania, Carter and his wife, Kristin have two daughters, Kayla and Kamryn.

| who makes | FLIGHT PATH | |
|-----------------------|---------------------------|-----------------|
| COACHING CAREER | | La China Daniel |
| New York Jets | OL/Run Game Coordinator | 2023-Present |
| Tennessee Titans | Offensive Line | 2018-22 |
| Atlanta Falcons | Running Backs | 2017 |
| Atlanta Falcons | Assistant Offensive Line | |
| San Jose State | Offensive Line/Run Game | |
| | Offensive Quality Control | |
| University of San Die | egoOffensive Line | 2009-11 |
| University of San Die | egoTight Ends | 2009 |
| University of Redlan | ds Offensive Line | 2007-08 |
| Wagner College | Tight Ends | 2006 |
| UCLA | Undergraduate Assistant | 2005 |



RYAN DAVIS SR. is now in his second season with the Jets, first as Defensive Assistant, after spending the 2023 season as a coaching intern as part of the Bill Walsh Coaching Fellowship.

Prior to beginning his coaching career, Davis played seven years in the NFL as a defensive lineman with the Jacksonville Jaguars (2012-15), Dallas Cowboys (2016), and Buffalo Bills (2017).

| FLIGHT PATH | | | |
|---------------------|------------|--------|--------------|
| COACHING CAREER | | 1000 | 444 |
| New York Jets | | | 2024-Present |
| New York Jets | Coaching | Intern | 2023 |
| PLAYING CAREER | | | |
| Los Angeles Rams | Defensive | End | 2018 |
| Buffalo Bills | Defensive | End | 2017 |
| Dallas Cowbovs | | | 2016 |
| Jacksonville Jaguar | sDefensive | End | 2012-15 |
| Bethune-Cookman | Defensive | End | 2008-11 |



TONY DEWS joins the Jets as the team's running backs coach after six seasons with the Tennessee Titans, serving as the running backs coach (2018-22) and tight ends coach (2023).

Prior to the 2023 season, Dews became the tight ends coach for the Titans, helping Chigoziem Okonkwo reach a career high in receptions (54) and receiving yards (528).

From 2018 through 2022, Dews saw running back Derrick Henry lead the League in rushing attempts, yards and touchdowns. Over that span, Henry had 1,464 carries for 7,101 yards with 68 touchdowns with a League-high 32 100-yard rushing games.

In 2022, Henry received a Pro Bowl selection after finishing the season with 1,538 yards and 13 touchdowns and second in rushing yards (1,653). With a career-high 398 receiving yards, Henry's 1,936 scrimmage yards ranked fifth in franchise history and was the second-best number of his career (2,141 in 2020).

In 2021, the Titans finished fifth in rushing offense, averaging 141.4 rushing yards per game. Henry ranked ninth in the NFL with 937 rushing yards despite missing nine games. With Henry out, D'Onta Foreman (566 rushing yards) and Dontrell Hilliard (350) each set career highs in rushing yards. From Week 12 to Week 18, Foreman ranked sixth in the NFL with 482 rushing yards.

In 2020, the Titans finished second in the NFL in rushing offense (168.1 yards per game), while Henry became the first player since LaDainian Tomlinson (2006-07) to lead the NFL in rushing yards in consecutive years. Henry produced the eighth 2,000-yard rushing season in League history, earning the Associated Press NFL Offensive Player of the Year. His 17 rushing touchdowns set a career high and finished as the second-best total in franchise history behind Earl Campbell's 19 rushing touchdowns in 1979.

In 2019, the Titans finished third in the NFL in rushing (138.9 yards per game). Henry was named to the Pro Bowl and added second-team Associated Press All-Pro honors after leading the NFL with 1,540 rushing yards, which also was the fourth-highest total in franchise history. Over the final six games of the regular season plus three playoff appearances, Henry register seven 100-yard

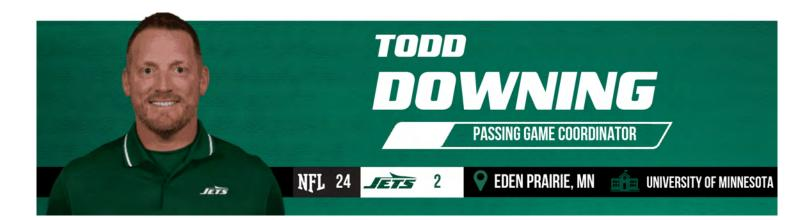
games. During a three-game stretch, Henry became the first player in NFL history to rush for at least 180 yards in three consecutive regular season and/or postseason games.

During his first season with the Titans (2018), Henry ranked second in the AFC with 1,059 rushing yards and third in the NFL with 12 rushing touchdowns. Additionally that season, Henry became the second player in NFL history (Tony Dorsett) with a 99-yard touchdown run. Additionally, Dion Lewis set a career high with 59 receptions and 400 receiving yards with a total of 917 scrimmage yards, the second-highest total of his career.

Before the Titans, Dews spent nearly two decades coaching college football, spending time with Millersville (1998), West Virginia (1999-01, 2007, 2017), California (PA) (2002), Holy Cross (2003), Central Michigan (2004-05), UNLV (2006), Michigan (2008-10), Pittsburgh (2011), and Arizona (2012-16). Across his career, Dews has coached every offensive and defensive position besides quarterback.

Dews and his wife, Tamika, have four daughters together.

| Samuel Control | FLIGHT PATH | | |
|------------------|-----------------------------------|--------------|--|
| COACHING CAREER | | | |
| New York Jets | Running Backs | 2024-Present | |
| Tennessee Titans | Tight Ends | 2023 | |
| Tennessee Titans | Running Backs | 2018-22 | |
| West Virginia | Running Backs | 2017 | |
| Arizona | Wide Receivers | 2012-16 | |
| Pittsburgh | Tight Ends/Recruiting Coordinator | 2011 | |
| Michigan | Tight Ends/Recruiting Coordinator | 2008-10 | |
| West Virginia | Wide Receivers | 2007 | |
| UNLV | Linebackers/Special Teams | ZUUb | |
| Central Michigan | Tight Ends/Special Teams | 2004-05 | |
| Holy Cross | Defensive Line | 2003 | |
| California (PA) | Offensive Line | 2002 | |
| West Virginia | Graduate Assistant | 1999-01 | |
| Millersville | Defensive Line | 1998 | |
| PLAYING CAREER | | | |
| Liberty | Tight End | 1992-95 | |



TODD DOWNING enters his second season with the Jets as passing game coordinator, bringing 24 years of coaching experience to the team.

Prior to joining the Jets, Downing recently served as offensive coordinator for the Titans from 2021-22, after initially joining the club in 2019 as a tight ends coach.

Under his lead as offensive coordinator, Downing saw the Titans rank fourth in the NFL in red zone efficiency (64.1%) and helped quarterback Ryan Tannehill record a 66.5% completion percentage during that span, the 10th best in the League (min. 850 attempts). Additionally, Tannehill's 7.32 yards per attempt over the last two seasons has been the eighth best in the NFL (min. 850 attempts). In 2022, Downing helped the Titans record a League-best 93.8% goal-to-go efficiency.

During Downing's first year as offensive coordinator, the Titans offense finished fifth in rushing (141.4 yards per game), despite missing Derrick Henry for nine games, due to injury. Downing helped running backs D'Onta Foreman (566) and Dontrell Hilliard (350) each set career highs that season. Additionally, Tannehill finished third in franchise history in a variety of passing categories, including attempts (531), completions (357), and completion percentage (67.2). As a whole, the 2021 offense ranked eighth on third down (43.6%), fifth in red zone (63.9%) and first in goal-togo efficiency (87.5%).

As a tight ends coach from 2019-20, Downing saw the Titans tight ends produce the NFL's seventh-best receiving yardage total (1,915) and tied for the eighth-best reception total (170). In 2020, his group ranked second in total touchdowns (14), third in touchdown receptions (12), sixth in receptions (94) and ninth in receiving yards (967).

During the 2020 season, Downing and his family initiated a social justice campaign, raising over \$50,000 for the 100 Black Men of Middle Tennessee, an organization providing opportunities in education to under privileged youth. Downing and his wife pledged \$1,000 for every tight end touchdown.

Prior to his time in Tennessee, Downing served as the tight ends coach with the Minnesota Vikings where he helped Pro Bowl tight end Kyle Rudolph post the second-highest reception (64) and yardage totals (634) of his career.

From 2015-17, Downing spent time with the Oakland Raiders, serving as the quarterbacks coach from 2015-16 before being named offensive coordinator for the 2017 season. During his time in Oakland, Downing helped quarterback Derek Carr earn three consecutive Pro Bowl appearances. During his second year as quarterbacks coach in 2016, Downing helped the Raiders offense finish sixth in the NFL, while Carr recorded career highs in a variety

of categories. Downing was named Pro Football Focus' Quarterbacks Coach of the Year in 2015 after Raiders quarterbacks combined for the second-most passing touchdowns (34) and the third-most passing yards (4,129) in team history.

Prior to his time in Oakland, Downing served as the quarterbacks coach for the Buffalo Bills in 2014 after spending the previous four seasons with the Detroit Lions as their offensive quality control coach (2009), assistant quarterbacks coach (2010) and quarterbacks coach (2011-13). While in Detroit, Downing helped quarterback Matthew Stafford become the franchise leader in attempts, completions and passing yards. In 2011, Matthew Stafford was chosen as Comeback Player of the Year after becoming the fourth QB in NFL history to throw for 5,000 yards in a season.

From 2006-08, Downing spent time with the St. Louis Rams as a defensive assistant and assistant special teams coach (2006-07) prior to being named assistant secondary/defensive quality control coach in 2008.

Before the Rams, Downing worked as an intern and coaching assistant with the Vikings from 2001-02 prior to transitioning to a football systems analyst role from 2003-04. Downing was named offensive quality coach prior to the start of the 2005 season where he helped the team achieve top five offensive finishes in three years.

In his career, Downing has been a part of some prolific offenses. He has worked with offenses that were top five in total offense five times, top five in passing offense six times, top 10 in third down offense eight times, top 10 in red zone offense 12 times.

An Eden Prairie native, Downing attended the University of Minnesota, majoring in business communications. From 2000-03, he played guarterback for the Minnesota Maulers, a semi-pro team.

| Contract Contract | FLIGHT PATH | |
|-------------------|-------------------------------------|--------------|
| COACHING CAREE | R | halven over |
| New York Jets | Passing Game Coordinator | 2023-Present |
| Tennessee Titans | Offensive Coordinator | 2021-22 |
| Tennessee Titans | Tight Ends | 2019-20 |
| Minnesota Vikings | Tight Ends | 2018 |
| Oakland Raiders | Offensive Coordinator | 2017 |
| Oakland Raiders | Quarterbacks | |
| Buffalo Bills | Quarterbacks | 2014 |
| Detroit Lions | Quarterbacks | 2011-13 |
| Detroit Lions | Assistant Quarterbacks | 2010 |
| Detroit Lions | Offensive Quality Control | 2009 |
| St. Louis Rams | Assistant Secondary/Quality Control | 2008 |
| St. Louis Rams | Defensive/Special Teams Asst | 2006-07 |
| Minnesota Vikings | Quality Control - Offense | 2005 |
| Minnesota Vikings | Football Systems Analyst | 2003-04 |
| Minnesota Vikings | Intern/Assistant | 2001-02 |
| Eden Prairie HS | Assistant Coach | |



NATHANIEL HACKETT enters his second year with the New York Jets, after being named Offensive Coordinator on January 26, 2023.

Hackett brings 16 years of NFL coaching experience to the team, most recently serving as the Head Coach of the Denver Broncos (2022). Prior to his stint as head coach, Hackett spent eight of the last 10 years as an offensive coordinator, most recently for the Green Bay Packers (2019-21), after leading the Jacksonville Jaguars (2016-18) and Buffalo Bills (2013-14) offenses.

"He had the opportunity because of his life's work as an offensive coordinator and all the different things that he's done in this League and how much respect he's garnered throughout the League, and all his different spots, all the people, all the players he's developed and the people that he's worked with." - HC Robert Saleh, 1.26.23

This past season (2023), Hackett oversaw an offensive group that consisted of rookie and second-year players accounting for 64.1% of the Jets total touches (second-highest in the League) and 64.6% of the scrimmage yards (highest in the League). The Jets were the only team ranked in the top five in percentage of their total from rookie & second-year players in nearly every rushing and receiving category. Additionally, running back Breece Hall and wide receiver Garrett Wilson helped the Jets become just the sixth team with a 1,500-scrimmage yard running back and a 1,000-receiving yard wide receiver both in their first or second year in the same season since 1970.

Since 2017, Hackett has been a part of four postseason runs, including three conference championship games (JAX – 2018, GB – 2020-21). He helped lead two top five scoring offenses during that time, including Jacksonville in 2017 (fifth - 26.1 points per game) and Green Bay in 2020 (first - 31.8 points per game). During that span, Hackett's teams have won 54 of their 81 games (.667), the fourth-best winning percentage in the League.

Hackett began his coaching career in 2003 as an assistant linebacker's coach at his alma mater, the University of California, Davis prior to joining Stanford's staff as the offensive/defensive assistant to the coordinators. In 2005, he transitioned to a specialists/recruiting coordinator.

Hackett entered the NFL as an offensive quality control coach under Jon Gruden with the Tampa Bay Buccaneers in 2006. He served there for two years prior to moving to the same role for the Buffalo Bills from 2008-09. In 2010, Hackett transitioned back to the collegiate level and was hired by Syracuse as their passing game coordinator/quarterbacks/tight ends coach under Doug Marrone. Hackett was promoted to offensive coordinator/tight ends for Syracuse in 2011, spending two seasons in that role.

In 2013, Hackett was hired by the Bills as their offensive coordinator. During his first season in the role, Hackett oversaw a Bills offense that ranked number two in the NFL in rushing yards per game (144.2). In 2014, Hackett helped the Bills offense register an 86.0 passer rating, the highest by the team since 2002.

After the completion of the 2014 season, Hackett joined the Jaguars staff as their quarterbacks coach from 2015-16. With his guidance, quarterback Blake Bortles set single-season franchise records in passing touchdowns (35), passing yards (4,428), completions (355) and attempts (606). In 2017, as offensive coordinator, Hackett oversaw a Jaguars offense that led the League in rushing (141.4 yards per game) for the first time in team history. With his lead on offense, the Jaguars appeared in the AFC Championship game that season.

Hackett was hired as the Packers offensive coordinator prior to the start of the 2019 season, serving in the role for three seasons, seeing the Packers rank fifth in the NFL in scoring and committing the fewest turnovers in the League over that span. Additionally, Hackett helped quarterback Aaron Rodgers secure League MVP honors in back-to-back seasons from 2020-21. During the 2020 season, Hackett helped Green Bay's offense rank number one in scoring (31.8), touchdowns (66), red zone touchdown percentage (80.0%), setting an all-time League record, and time of possession (33:29), while ranking number two in third-down percentage (49.4%). Additionally, the team became just the third team in NFL history to record 500+ points with 11 or fewer giveaways in a single season. During the 2021 season, Green Bay ranked in the top 10 in a variety of offensive categories, including ninth in scoring (26.5), 10th in yards per game (365.6), 10th in total points (450) and fifth in time of possession (30:36).

A New Hampshire native, Hackett and his wife, Megan have two sons, Harrison and London and two daughters, Briar and Everly.

| Carlotte Control | FLIGHT PATH | |
|---------------------|--|----------------|
| COACHING CAREER | | below week |
| New York Jets | Offensive Coordinator | . 2023-Present |
| Denver Broncos | Head Coach | 2022 |
| Green Bay Packers | Head CoachOffensive Coordinator | 2019-21 |
| Jacksonville Jaquar | sOffensive Coordinator | 2017-18 |
| | sQuarterbacks/Offensive Coordinator | |
| | sQuarterbacks | |
| | Offensive Coordinator | |
| | Offensive Quality Control | |
| | Offensive Coordinator/Tight Ends | |
| Syracuse University | Quarterbacks/Passing Game/Tight Ends | 2010 |
| TB Buccaneers | Offensive Quality Control | 2006-07 |
| Stanford University | Assistant to Coordinators | 2003-04 |
| | Specialists Coach/Recruiting Coordinator | |



SHAWN JEFFERSON returns for his second stint with the New York Jets after serving as the assistant head coach/wide receivers coach from 2019-20. 2024 marks Jefferson's 20th season as a coach in the NFL, following a 13-year playing career.

Jefferson returns to the Jets after one season with Carolina (2023) and two seasons with Arizona (2021-22). With the Panthers in 2023, Jefferson coached a group led by veteran Adam Thielen, who recorded his third 1,000+ receiving yard season (first since 2018), and his second 100+ reception season. With the Cardinals in 2021, four players recorded 40+ receptions, 500+ receiving yards, and three+ touchdowns, followed by five players recording 20+ receptions and multiple touchdowns in 2022.

In his first stint with the Jets (2019-20), Jefferson oversaw a group led by Robby Anderson and Jamison Crowder, as the duo was one of just seven League-wide to each post 50+ receptions, 700+ yards and five+ touchdowns during the 2019 season. Anderson averaged 15.0 yards per catch, one of just 20 receivers in the NFL to do so, while Crowder posted a new single season best in reception (78), leading the team with six touchdown receptions. Additionally, Vyncint Smith, added by the Jets from the HST practice squad inseason, became one of just nine wide receivers in the League with at least three receptions of 20+ yards and at least 117 runs of 10+ yards. The following season (2020), Crowder fell one yard short of recording consecutive seasons with 50+ receptions, 700+ yards, and five+ touchdowns, while the offense saw four players record 30+ receptions, 250+ yards, and three+ touchdowns.

Prior to joining the Jets, Jefferson's three seasons in Miami saw Dolphins wide receivers average 4.9 yards after catch, the fifth-best average in the League, and account for 52 touchdowns, tied for sixth most. Additionally, Miami wide receivers accounted for 70.8% of the team's receptions, the second-highest percentage in the League during that span.

In two seasons with Jefferson, wide receiver Jarvis Landry made two Pro Bowl appearances, pulling in 206 total receptions, the third-most of any player in the League, while wide receiver Kenny Stills posted 21 touchdowns in his three seasons under Jefferson, the ninth-most in the League.

Jefferson spent three seasons (2013-15) with the Titans as wide receiver Kendall Wright finished seventh in the League with 94 receptions in posting his first 1,000-yard season in just his second

season (2013). Wide receivers Nate Washington (2013-14) and Justin Hunter (2013-14) each averaged at least 16.0 yards per catch during Jefferson's time in Tennessee.

Prior to Tennessee, Jefferson spent eight seasons on the Lions staff, beginning as a coaching assistant in 2005 and moving up to wide receivers coach where he served from 2008-12. During his time in Detroit, he helped wide receiver Calvin Johnson set an NFL single-season record with 1,964 yards receiving (2012). Johnson was selected for the Pro Bowl three times and led the NFL in receiving yardage twice, finishing with season averages of 88 receptions for 1,416 yards (16.1 average) and 10 touchdowns in five years with Jefferson as his position coach.

Jefferson began his coaching career shortly after a 13-season playing career during which the former Charger (1991-95), Patriot (1996-99), Falcon (2000-02), and Lion (2003) wide receiver caught 470 passes for 7,024 yards and 29 touchdowns after entering the League as a ninth-round selection in 1991.

Before entering the League, the Jacksonville, FL native played receiver for three years at Central Florida. He and his wife, Marla, have two daughters, Paige and Faith, and a son, Van, a former standout receiver at the University of Florida who currently plays for the Pittsburgh Steelers.

| All Property lies | FLIGHT PATH | |
|-------------------|--|--------------|
| COACHING CAREER | | 10115-000 |
| New York Jets | Wide Receivers | 2024-Present |
| Carolina Panthers | Wide Receivers | 2023 |
| Arizona Cardinals | Wide Receivers | 2022 |
| Arizona Cardinals | Wide Receivers | |
| New York Jets | Asst. Head Coach/Wide Receivers | 2019-20 |
| Miami Dolphins | Assistant Head Coach/Offense | |
| Miami Dolphins | Wide Receivers | |
| Tennessee Titans | Wide Receivers | 2013-15 |
| Detroit Lions | Wide Receivers | 2008-12 |
| Detroit Lions | Assistant Wide Receivers | 2007 |
| Detroit Lions | Offensive Assistant | 2006 |
| Detroit Lions | Coaching Assistant | 2005 |
| PLAYING CAREER | o account of the contract of t | |
| Detroit Lions | Wide Receiver | 2003 |
| Atlanta Falcons | Wide Receiver | |
| | sWide Receiver | 1996-99 |
| | Wide Receiver | |
| Central Florida | Wide Receiver | |



WALTER KUSMIREK joins the Jets as an offensive assistant after nearly a decade at the collegiate level, most recently serving as the offensive line coach at the University of Rhode Island.

Prior to his time at Rhode Island, Kusmirek spent four seasons at New Haven, helping lead the Chargers to two NE-10 Conference Championships (2021, 2023) and three consecutive NCAA playoff appearances (2021-23). Additionally, Kusmirek helped New Haven's offensive line finish third in tackles for loss allowed and eighth in sacks allowed nationally in 2023. He has also served as the running backs coach at SUNY Morrisville (2014-16) and the cospecial teams and co-recruiting coordinator and tight ends coach at Wagner College (2016-20).

Kusmirek graduated from Fitchburg State University in 2013 with a degree in history, where he played on the offensive line. He earned his master's degree in higher education administration from Wagner College in 2018.

| | FLIGHT PATH | |
|-------------------|---|----------------|
| COACHING CAREE | R | KILL STORY |
| New York Jets | Offensive Assistant | . 2024-Present |
| | Offensive Line | |
| New Haven Univers | sityOffensive Line | 2020-24 |
| Wagner College | Special Teams & Recruiting/Tight Ends . | |
| Morrisville State | Running Backs | |
| PLAYING CAREER | | |
| Fitchburg State | Offensive Line | 2010-13 |



MARQUAND MANUEL returns for his fourth season as the defensive backs/safeties coach, after initially joining the New York Jets as part of Robert Saleh's first staff in 2021. Manuel has been in the NFL for 20 seasons as both a player and coach, earning trips to the Super Bowl as both.

This past season (2023), Manuel led a group of safeties who recorded 10 of 17 team interceptions with Jordan Whitehead recording four, Tony Adams three, and Ashtyn Davis three. Those 10 interceptions by safeties trailed only Baltimore (12) this past season and marked the ninth time since 2000 that the Jets have had three players record at least three interceptions each.

During his time with the Jets, Manuel has helped Whitehead become one of five at his position to record 150+ tackles, five+ tackles for loss, five+ interceptions, and 15+ passes defensed over the past two seasons (2022-23). Additionally, Manuel helped Whitehead register a single-season best four interceptions (2023), becoming the first Jets safety with four+ interceptions since 2007.

Under Manuel's lead, safety Lamarcus Joyner finished the 2022 season with three interceptions, the most by a Jets safety since 2013 and just the fifth Jets safety since 2000 with at least three interceptions in a season. Manuel helped Joyner become the fifth safety in the NFL since 2000 to record a two+ interception game, after doing so at Pittsburgh (10/2).

Manuel also contributed to the success of undrafted rookie (2022) Adams, who ranked top 10 in the NFL among all rookie safeties in time to tackle (fifth - 5.27), tackle percentage (sixth -12.8%) and stops (seventh - 5) during the 2022 season.

In his first season with the Jets (2021), Manuel dealt with constantly changing personnel as 10 different safeties appeared on defense for the Jets in 2021, while eight started at least one game. Kickoff Weekend starters, Marcus Maye and Joyner, were limited to 360 total snaps as Joyner was placed on injured reserve in Week Two and Maye in Week 10.

Despite the constant rotation, former 2020 draft choice, Ashtyn Davis was one of just 11 players in 2021 with 50+ tackles, two+ interceptions, and two+ forced fumbles after tying for the team lead in both INTs (two) and FFs (three). Additionally, Jason Pinnock, selected in the sixth round that season after a college career at cornerback, made the transition to safety as a rookie and finished the final three weeks as the number one rookie rated safety by PFF.

Prior to joining the Jets, Manuel served as the defensive backs coach with Philadelphia (2020), before four seasons in Atlanta, first as the secondary coach/senior defensive assistant (2015-16), Manuel was later promoted to defensive coordinator (2017-18). In his first season as coordinator (2017), the defense ranked in the top 10 in scoring defense (eighth), total defense (ninth), rushing defense (ninth), and red zone defense (fifth). Additionally, a pair of second year players, linebacker Deion Jones and safety Keanu Neal, each were selected for their first Pro Bowl.

Manuel's first NFL position came in Seattle as a special team assistant (2012), before serving as defensive assistant (2013) and assistant secondary coach (2014). In his three seasons with the Seahawks, the team advanced to two Super Bowls, earning a victory in Super Bowl XLVIII, while the defense allowed the fewest passing yards per game in 2014.

An eight-year NFL veteran after initially entering the League as a sixth-round pick (2002), Manuel played with six teams – Cincinnati, Seattle, Green Bay, Carolina, Denver, and Detroit – and appeared in 116 games (57 starts). He started 35 of 46 games at Florida, finishing his college career with 308 tackles and six interceptions, before graduating with a degree in criminology and law.

Manuel has two children, daughter, Madison, and son, Marquand II

| COACHING CAREER | | |
|---------------------|--|----------------|
| New York Jets | Defensive Backs/Safeties | . 2021-Present |
| Philadelphia Eagles | Defensive Backs | 2020 |
| Atlanta Falcons | Defensive Coordinator | 2017-18 |
| Atlanta Falcons | Secondary Coach/Senior Defensive Asst. | 2015-16 |
| Seattle Seahawks | Assistant Secondary | 2014 |
| Seattle Seahawks | Defensive Assistant | 2013 |
| Seattle Seahawks | Special Teams Assistant | 2012 |
| PLAYING CAREER | | |
| Detroit Lions | Safety | 2009 |
| Denver Broncos | Safety | |
| Carolina Panthers | Safety | 2007 |
| Green Bay Packers | Safety | 2006 |
| Seattle Seahawks | Safetý | 2004-05 |
| Cincinnati Bengals | Safetý | 2002-03 |
| | Safety | 1997-2001 |



RON MIDDLETON returns for his fourth season as the Jets tight ends coach, after initially joining the team as part of Robert Saleh's first staff in 2021. An NFL tight end for 10 seasons, Middleton has been coaching since 1997, including 15 seasons at the NFL level.

This past season (2023), Middleton helped tight end Tyler Conklin set a new career high for receiving yards (621), tied his career high for receptions (61), and tied his career high for yards per catch (10.2), while finishing in the top 15 among all tight ends in receiving yards and receptions. Conklin finished the 2023 season ranking in the top five among all tight ends in receiving yards and receptions on third down.

Additionally, Middleton oversaw the growth of second-year tight end Jeremy Ruckert who finished the year ranking in the top 10 in receiving yards, receptions, and yards after catch among all second-year tight ends in the NFL.

During the 2022 season, Middleton led a group of tight ends who showcased versatility and reliability. Conklin produced first downs on 16 of his 33 third down targets in 2022, tied for the third-most in the NFL (among tight ends with a min. 130 third down routes). Additionally, among tight ends with a minimum of 85 targets last season, Middleton helped Conklin finish top 10 in the League in receptions (t-eight, 58), receiving yards (10th - 552), yards after catch (seventh - 293), and receiving touchdowns (eight - 3).

With Middleton's guidance, tight end C.J. Uzomah became one of 11 tight ends in the AFC to record two or more touchdowns in a game this season, after doing so vs. Detroit (12/18).

With the Jets coaching in the 2022 Senior Bowl, Middleton, the Alabama native served as the National Team's head coach, leading the group to a 20-10 win.

In his first season with the Jets (2021), Middleton's group saw five different players record at least one explosive reception (16+ yards), tied for the most by any team in the League this season and the most on a Jets team since at least 2007. Veteran Ryan Griffin, who led the unit in receptions, yards, touchdown and explosive plays, caught at least one pass in each of his 14 games this season, the eighth-longest streak by a Jets TE since 2000.

During the 2021 season, Middleton served as the team's head coach vs. the Jaguars (12/26) after being elevated as a COVID replacement for Robert Saleh. Against his former team, Middleton helped lead the Jets to the 26-21 win as the team tied the franchise single-game record with five fourth-down attempts.

Prior to joining the Jets, Middleton spent eight seasons with Jacksonville as the tight ends coach, also serving as a special teams assistant in his first three seasons (2013-15). Between

2013-17, a Jaguars tight end produced four touchdowns in a season four different times, as both Julius Thomas (2015-16) and Marcedes Lewis (2013, '17) accomplished the feat multiple times. Middleton's first NFL coaching position came with Tampa Bay as the tight ends/assistant special teams coach (2004-06), as he joined the team as a Bill Walsh Diversity Coaching Fellowship intern in training camp the year before (2003). In each of his seasons as the tight ends coach, a Bucs tight end produced at least 35 receptions and multiple touchdowns.

Before the start of his NFL coaching career, Middleton spent 13 seasons as a college coach, after he began his career as a restricted earnings coach at Troy, where he worked as a tight ends coach and assisted with the offensive tackles (1997-98), five seasons at Mississippi, first as the tight ends coach (1999-2001) and then as the running backs/special teams coordinator (2002-03), a season at Alabama as the tight ends coach and special teams coordinator (2007), and finally five seasons at Duke (2008-12), where he was the associate head coach/special teams coordinator/tight ends coach.

An NFL tight end for 10 seasons, Middleton entered the League as an undrafted rookie and played for Atlanta, Washington, Cleveland, Los Angeles Rams, and San Diego. Prior to that, he spent four years at Auburn where he won three of four bowl games and earned co-offensive MVP recognition as a junior and senior.

After he graduated from Auburn with a degree in pre-law/history in 1988, Middleton later received a master's degree in sports and fitness management from Troy in 1998. He and his wife, Kalita, have five children, Desman, Ron II, Zaria, Mariah, and Allen.

| Andrew Control of the last | FLIGHT PATH |
|----------------------------|---|
| COACHING CAREER | |
| New York Jets | Tight Ends 2021-Present |
| New York Jets | Senior Bowl Head Coach 2022 |
| Jacksonville Jaguars | Tight Ends 2016-20 |
| Jacksonville Jaquars | Tight Ends/Special Teams Assistant 2013-15 |
| Duke University | Associate Head Coach/STC/Tight Ends 2008-12 |
| University of Alabama | Tight Ends/Special Teams Coordinator 2007 |
| Tampa Bay Buccaneers | Tight Ends/Assistant Special Teams 2004-06 |
| Tampa Bay Buccaneers | Bill Walsh Diversity Coaching Fellowship 2003 |
| University of Mississippi | Running Backs/STC 2002-03 |
| University of Mississippi | Tight Ends 1999-2001 |
| Troy University | Tight Ends |
| PLÁYING CAREER | |
| San Diego Chargers | Tight End 1995 |
| Los Angeles Rams | Tight End 1994 |
| | sTight End 1990-93 |
| Cleveland Browns | Tight End 1989 |
| Atlanta Falcons | Tight End |
| Auburn University | Tight End 1982-85 |



TONY ODEN returns for his fourth season as senior defensive assistant/cornerbacks after initially joining the New York Jets as part of Robert Saleh's first staff in 2021. A coach in the NFL since 2004, Oden has coached multiple Pro Bowl cornerbacks and safeties over his time in the League.

This past season (2023), Oden coached a trio in Sauce Gardner, D.J. Reed, and Michael Carter who ranked in the top 10 in completion percentage allowed (fifth – 56.8%), passer rating allowed (seventh – 81.0), yards allowed per coverage snap (third – 1.01), target (third – 6.08), reception (seventh – 10.71), and touchdowns allowed (seventh – five).

Additionally, Oden helped Gardner become the first cornerback since the merger to be named First Team All-Pro in each of his first two seasons, while also being selected as a Pro Bowl starter in each of his first two seasons.

During the 2022 season, Oden saw Reed and rookie Gardner rank top 10 in the NFL in yards per reception, reception percentage, vards after catch, passer rating allowed, and total yards allowed.

Oden helped Gardner earn Defensive Rookie of the Year honors, First Team All-Pro and a Pro Bowl selection, becoming just the third rookie cornerback to start in the Pro Bowl since the merger. Additionally, Gardner became the first rookie in franchise history to receive First Team All-Pro honors. With Oden's guidance, Gardner became the only rookie in the NFL to produce at least one pass defensed in each of his first seven games and finished first in the League in passes defensed (20).

Additionally, Oden saw both Reed and Michael Carter II set career-highs last season. Reed finished with a career-high 12 passes defensed and 80 tackles, the seventh-best rank among all cornerbacks in the NFL, while Carter II set career-highs in tackles, interceptions, and passes defensed.

In his first season with the Jets (2021), Oden's unit consisted entirely of first and second-year players, all of which entered the League as fifth-round or later draft choices or undrafted free agents.

Bryce Hall, a second-year, fifth-round pick in 2020, became the first Jets player to start 17 games in a regular season and finished tied for sixth in the League with 16 passes defensed, the most by a Jets since 2013. Brandin Echols, a sixth-round selection in 2021, finished tied for sixth among all rookies with nine passes defensed and earned Rookie of the Week honors following his 20-yard interception touchdown return, one of only two Jets to record a defensive TD since 2000. His fellow rookie, Carter II, drafted in the fifth round, was one of only three 2021 rookies with four+ passes defensed and four+ tackles for loss, joining Jamal Adams, Erik Coleman, and Jonathan Vilma as the only Jets to do so in their first season since 2000.

Prior to his start with the Jets, Oden spent a season as the defensive backs/cornerbacks coach in San Francisco (2020). Despite using seven different starters at corner, the 49ers finished fourth in passing defense while also ranking in the top 10 in both completion percentage and passer rating allowed.

In Miami (2018-19), Oden helped a pair of young players in Xavien Howard and Minkah Fitzpatrick. In 2018, as the defensive backs coach, Howard registered seven interceptions to tie for the League lead, earning his first Pro Bowl appearance. Additionally, Fitzpatrick finished in the top five among all rookie safeties in tackles, interceptions and passes defensed.

Oden spent four seasons in Detroit (2014-17) as the defensive backs/cornerbacks coach and helped the Lions finished with 58 interceptions, the ninth-most of that span. Under Oden, cornerback Darius Slay earned his first Pro Bowl selection (2017) after finishing the season with eight interceptions, tied for the most in the League. Additionally, Slay posted 69 passes defensed, the most in the League over that span while also finishing in the top five with 14 interceptions.

Before Detroit, Oden spent a season in Tampa Bay (2013) as the secondary/cornerbacks as the Buccaneers defense finished third in the League with 21 interceptions. Cornerback Darrelle Revis was selected to the Pro Bowl in his only season with the team after finishing with a team-high 11 passes defensed, two interceptions, two forced fumbles, and a sack.

As the secondary coach in Jacksonville (2012), Oden helped cornerback Derek Cox tie a career high with four interceptions, while safety Dawan Landry finished with 100 tackles - one of just eight DBs with at least 100 tackles that season.

A member of the New Orleans staff for six seasons (2006-11), Oden was the assistant secondary coach for five years before becoming the secondary coach in 2011. In his time with the Saints, the team won Super Bowl XLIV, finishing 2010 with the fourth best passing defense in the League. In that span, safety Roman Harper earned the only two Pro Bowl selections of his 11-year career.

Beginning his NFL career in Houston, Oden served as a defensive assistant and assistant defensive backs coach (2004-05). His first season, the Texans registered 22 interceptions, fifth in the League and still the most in franchise history.

Before coaching in the NFL, Oden served as defensive backs coach at Eastern Michigan University (2003), after spending three seasons at East Carolina University as the safeties coach (2002), secondary coach (2001), and outside linebackers coach (2000). Prior to joining East Carolina, Oden was the assistant defensive backs coach at West Point (1998-99). He began his coaching career as assistant defensive backs coach at Millersville (PA) University in 1996, followed by one season as a graduate assistant

working with the wide receivers at Boston College (1997).

A four-year linebacker at Baldwin-Wallace College, Oden earned First Team Ohio Athletic Conference honors twice and was a 1994 Division III All-American.

Oden and his wife, Amanda, have a son, Jaylen, and a daughter, $\ensuremath{\mathsf{Ryan}}.$

| Contract Contract | FLIGHT PATH | |
|--------------------------------|---------------------------------|-----------|
| COACHING CAREER | | |
| New York Jets | Sr. Defensive Assistant/CBs 202 | 1-Present |
| San Francisco 49ers | Defensive Backs/Cornerbacks | 2020 |
| Miami Dolphins | Safeties | 2019 |
| Miami Dolphins | Defensive Backs | 2018 |
| Detroit Lions | Defensive Backs/Cornerbacks | . 2014-17 |
| Tampa Bay Buccanee | rsSecondary/Cornerbacks | |
| Jacksonville Jaguars | Secondary | 2012 |
| New Orleans Saints | Secondary | 2011 |
| New Orleans Saints | Assistant Secondary | 2006-10 |
| Houston Texans | Defensive Assistant/Asst. DBs | 2004-05 |
| Eastern Michigan | Defensive Backs | |
| East Carolina | Safeties | 2002 |
| East Carolina | Secondary | 2001 |
| East Carolina | Outside Linebackers | 2000 |
| US Military Academy | Assistant Defensive Backs | . 1998-99 |
| Boston College | Graduate Assistant | 1997 |
| Boston College Millersville | Assistant Defensive Backs | 1996 |
| PLAYING CAREER | | |
| Baldwin-Wallace | Linebacker | 1992-95 |



MIKE RUTENBERG returns for his fourth season as the Jets linebackers coach, after initially joining the New York Jets as part of Robert Saleh's first staff in 2021. For Rutenberg, 2024 marks his 15th season in the NFL and fourth as a position coach.

This past season (2023), Rutenberg helped linebacker Quincy Williams earn First Team All-Pro and Team MVP honors, becoming the only First Team All-Pro on defense who joined his team via waiver claim since 2000. Additionally, under Rutenberg's lead, Williams became one of six players since 2015 to record at least 100 tackles (139), 10 tackles for loss (15), and 10 passes defensed (10) on the season.

Team captain C.J. Mosley recorded his third consecutive season with at least 150 tackles (152) in 2023, finishing eighth in the League. Rutenberg has helped him become one of just 11 players since 2000 with 150 tackles in at least two consecutive seasons (2022-23) and one of just five with 150+ in three straight (2021-23).

During the 2022 season, Rutenberg coached a duo in Mosley and Williams who became one of eight linebacker pairs in the NFL to reach record 100+ tackles and the only duo with back-to-back 100+ tackle seasons, after doing so in 2021 as well.

Rutenberg helped Mosley reach his fifth Pro Bowl selection and first as a Jet, in addition to receiving Second Team All-Pro honors. Mosley became one of only four players in the NFL last season to record 12 games with nine+ tackles. Additionally, his 158 tackles on the year marked his sixth season registering at least 100+ tackles, one of only five active players to do so.

With Rutenberg's lead, Williams became one of four players in the NFL last season with 200+ tackles, 5.0+ sacks, five+ passes defensed, and three+ forced fumbles.

With the Jets coaching in the 2022 Senior Bowl, Rutenberg served as the National Team's defensive coordinator.

In his first season with the Jets (2021), Rutenberg saw career years from Pro Bowl veteran Mosley and Williams, a third-year player claimed by the Jets prior to the start of the regular season. The pair became one of just eight linebacker tandems in 2021 with 100+ tackles each.

Mosley, who returned after opting out of the 2020 season and missing all but two games the year before was a Pro Bowl alternate and Team MVP after he finished fourth in the League with a single-season best 168 tackles. Williams, who entered 2021 with 18 games played (eight starts) in his first two seasons, posted single-season bests in tackles (107), sacks (2.0), passes defensed (five) and tackles for loss (nine), becoming one of just five players in 2021 with 100+ tackles, nine+ TFLs and five+ PDs.

Prior to joining the Jets, Rutenberg was the passing game specialist (2020) with the 49ers. In his only season with San Francisco, he helped the defense finish fourth in passing defense while also ranking in the top 10 in both completion percentage and passer rating allowed.

Coaching college football for seven seasons, first with UCLA (2006-08) and then with New Mexico State (2009-12), Rutenberg was named the defensive coordinator at the University of San Diego (2013) before he returned to the NFL with the Jaguars initially as the assistant defensive backs coach (2013-15), then as a defensive assistant (2016-17), before serving as the assistant linebackers coach (2018-19).

Rutenberg entered the League with Washington, initially as a player personnel intern (2013), before working with Head Coach Joe Gibbs as football assistant to the head coach.

A graduate of Cornell who played Spring Football, Rutenberg and his wife, Stacey, have a daughter, Laney, and a son, Luke.

| FLIGHT PATH | | | |
|--------------------------------|--|---------------|--|
| COACHING CAREER | Phiatration | 0001 D1 | |
| New York Jets New York Jets | Linebackers Senior Bowl Defensive Coordinator | ZUZ I-Present | |
| San Francisco 49ers | Passing Game Specialist | | |
| Jacksonville Jaquars | Assistant Linebackers | 2018-19 | |
| Jacksonville Jaguars | Defensive Assistant | | |
| Jacksonville Jaguars | Assistant Defensive Backs | | |
| University of San Diego | Defensive Coordinator | 2013 | |
| New Mexico State | Passing Game Coordinator/DBs | 2012 | |
| New Mexico State | Defensive Backs | | |
| UCLA | Graduate Assistant/Defense | | |
| UCLA | InternrsAssistant to the Head Coach | 2006 | |
| Washington Commander | sAssistant to the Head Coach | 2004-05 | |
| Washington Commander | sPlayer Personnel Intern | 2003 | |



DAN SHAMASH returns to the New York Jets after joining Robert Saleh's staff on February 1, 2022 as the situational football/game management coordinator and enters his first season as the special teams assistant/game management coordinator. Shamash first worked with the Jets in 2008, has been in the NFL for the last 15 seasons, coaching both sides of the ball.

Prior to joining the Jets, Shamash spent five seasons with the Chargers (2017-21) in a variety of roles on the offense. Over his time with Los Angeles, he helped coach an offense that ranked in the Top 10 in the League four times. Working with tight ends, Hunter Henry twice posted single-season best in receptions (2020 & 2019), while he assisted receivers, Keenan Allen set a then-franchise record with 102 receptions (2017), the fourth-most in the NFL.

Working on the defensive side of the ball in Jacksonville (2014-16), Shamash served as a defensive quality control coach on the same staff as Saleh (linebackers coach). In 2016, the Jaguars defense finished sixth in the League, allowing 321.7 yards per game and just 5.00 yards per play (ranked third).

In Tampa Bay (2012-13), Shamash worked closely with Head Coach Greg Schiano in football aspects ranging from situational football and game management to daily practice, squad meetings and research projects.

With the Browns (2009-11), he was an offensive assistant for two seasons, assisting with the offense line (2009) – as Alex Mack was named to the All-Rookie Team and Joe Thomas earned All-Pro

honors – and then working with the tight ends (2010) – as Ben Watson led all AFC TEs in receptions. In addition, he worked with offensive coordinator Brian Daboll in preparation for daily practice scripting, scheduling and game planning, while also assisting Head Coach Eric Mangini on studying situational football.

Starting his time in the League as an intern with the Jets (2008), Shamash also served as a defensive assistant with Columbia University.

A native of New York City, Shamash earned his undergraduate degree from Carnegie Mellon University in 2008. He played four years for the Tartans at inside linebacker, helping CMU to an 11-1 record in 2006 — the winningest season in school history.

| diameter and the second | FLIGHT PATH | |
|-------------------------|--------------------------------------|--------------|
| COACHING CAREE | | 74.70 |
| New York Jets | ST Asst/Game Mgmt. Coor | 2024-Present |
| New York Jets | Situational Football/Game Mgmt. Coor | 2022-23 |
| New York Jets | Special Events & Game Ops. Intern | 2008 |
| LA Chargers | Offensive Assistant | |
| LA Chargers | Assistant Tight Ends | 2018-20 |
| LA Chargers | Quality Control-Offense/Asst. WRs | 2017 |
| Jacksonville Jaquai | sDefensive Quality Control | 2014-16 |
| TB Buccaneers | Quality Control to the Head Coach | 2012-13 |
| Cleveland Browns | Offensive Assistant | 2009-10 |
| Columbia Universit | y Defensive Assistant | 2008 |
| PLAYING CAREER | | |
| Carnegie Mellon | Inside Linebacker | 2004-07 |



JUNIOR TAYLOR enters his second season with the Jets as an offensive assistant as part of the NFL's Bill Walsh Diversity Coaching Fellowship. Taylor previously participated in the program during the summer of 2020 with the Tennessee Titans.

Prior to joining the Jets, Taylor most recently served as Northern Arizona's wide receivers coach and passing game coordinator, spending four seasons with the program. During his time, Taylor helped his players earn All-Big Sky Conference or All-American honors with four ranking among Northern Arizona's Top 21 in all-time receiving yards.

Taylor began his coaching career in 2010 with Mesa High, serving in various roles before being named offensive coordinator in 2016. He was inducted into the Mesa High Hall of Fame in 2015.

An Arizona native, Taylor attended UCLA where he played wide receiver from 2002-06 and graduated with a bachelor's degree in arts history and minor in education.

| FLIGHT PATH COACHING CAREER | | |
|-----------------------------|------------------------------|---------|
| | | |
| Northern Arizona | WRs/Passing Game Coordinator | 2019-22 |
| Tennessee Titans | Fellowship | 2020 |
| Wagner College | Wide Receivers | 2018 |
| Mesa High School | Offensive Coordinator | |
| Mesa High School | Wide Receivers/Quarterbacks | |
| PLAYING CAREER UCLA | Wide Receiver | 2002-06 |



JEFF ULBRICH (pronounced: ULL-brick) returns for his fourth season as the defensive coordinator after initially joining the New York Jets as part of Robert Saleh's staff in 2021. Ulbrich, a 10-year NFL veteran linebacker, begins his 12th season as a coach and third directing the Jets defense.

Over the past two seasons (2022-23), Ulbrich has led a defensive unit to two top five total defense finishes with a third overall (292.3) finish in 2023 and a fourth overall finish in 2022, a significant improvement from their 32nd rank and 397.6 average in 2021. Since 2000, the Jets are one of just five teams to finish in the top five in total defense a season after ranking last in the League. Their 292.3 yards per game allowed in 2023 ranked eighth in franchise history, allowing under 300 yards for just the 13th time in franchise history and the first since 2010. In addition to their top three finish in total defense in 2023, the Jets allowed just 4.6 yards per play, the lowest average in the League.

Since becoming defensive coordinator in 2021, Ulbrich's unit has allowed an average of 301.7 yards per game, the second-lowest in the League.

This past season (2023), opposing drives failed to produce a first down 41.5% of the time against the Jets, the third-highest percentage in the League. Opposing drives punted after failing any first downs 27.8% of the time, second-best in the League and as a result, the average opposing drive lasted 5.13 plays and gained 23.5 yards, both the second-lowest in the League.

Additionally, Ulbrich led a unit in 2023 that finished top five in passing defense (second), yards per attempt allowed (fourth), completion percentage allowed (third), passer rating allowed (third) and passes defensed (second), while their 17 interceptions ranked tied for the eight-most in the League.

Under Ulbrich's leadership this past season, cornerback Sauce Gardner become the first cornerback since the merger to be named First Team All-Pro in each of his first two seasons (2022-23), while also being selected as a Pro Bowl starter in each of his first two seasons. Additionally, Ulbrich saw linebacker Quincy Williams earn First Team All-Pro and Team MVP honors, second-year linebacker Jermaine Johnson earn Pro Bowl honors, and former first round draft selection Quinnen Williams earn Pro Bowl honors.

In 2022, Ulbrich's defense allowed an average of just 18.59 points per game, the fourth-best in the NFL and became the only team in the League to not allow a 300-yard passer. Additionally, the unit only allowed six players to hit 100 rushing or receiving yards in a game, tied for the best in the NFL. Ulbrich saw his team finish top five in the NFL in almost all defensive categories this past season.

Much of the unit's 2022 success was attributed to individual bests that were accomplished throughout the year. Ulbrich saw three key defensive players become selected to the Pro Bowl, two First Team

All-Pro honors, a Second Team All-Pro honor, and a Defensive Rookie of the Year recognition in 2022.

Defensive Lineman and 2022 Curtis Martin Team MVP Quinnen Williams recorded a career year, registering a single-season best 12.0 sacks in 2022, tied for the seventh-most in a season by a Jet in franchise history. Rookie Sauce Gardner finished first in the NFL in passes defensed (20) this past season and became the only rookie in the League to produce at least one pass defensed in each of his first seven games. Veteran linebacker and team captain C.J. Mosley became one of only four players in the NFL last season to record 12 games with nine+ tackles, while his 158 tackles on the year marked his sixth season registering at least 100+ tackles, one of only five active players to do so.

In his first season with the Jets (2021), Ulbrich oversaw one of the League's youngest defenses, as 63.9% of the snaps came from players 25-years old or less at the start of the year, the highest percentage in the League and the only team over 50%.

"When you're raising a young defense like we are right now, we're getting these scars, these battle wounds. I'd like to think that as much as that hurt, that failure will lead to like the defense we're trying to create here, a Championship-level defense. And when we're playing for championships here, that's going to be one of the reasons that we win them."

In "raising" his defense, the scars were visible early in the 2021 season, however over the final seven weeks, Ulbrich's group improved in points per game, yards per play, passing yards per attempt and yards per rush, all while getting valuable reps for a number of young players.

Perhaps no group epitomized the team's youth as much as the secondary as the top six snap counts among Jets defensive backs were all in their first two seasons. Throughout the League, no team had more snaps from rookie and second-year players in their secondary than the 4,468 by the Jets in 2021. Second-year cornerback Bryce Hall finished in the top 10 in passes defensed, while fellow starter, rookie CB Brandin Echols finished in the top 10 among all rookies in PDs.

Upfront, the Jets saw seven different defensive linemen register at least 15+ pressures, while Williams was one of just two players in the League in the top 10 in stop, stuff and sack percentage (according to Next Gen Stats). At linebacker, Mosley and roster reduction waiver claim Quincy Williams both recorded a single-season high in tackles as Mosley, the 2021 Curtis Martin Team MVP, finished fourth in the League.

Prior to the Jets, Ulbrich spent six seasons with the Falcons, the first five as the team's linebackers coach (2015-19), before he added the title of assistant head coach (2020). In 2020, following Raheem Morris' move to interim head coach in Week Six, he

became the interim defensive coordinator for the final 11 games. Under Ulbrich, the defense improved in every category: total defense, scoring defense, passing defense, rushing defense, third down defense and red zone defense, while also producing sacks and interceptions at a higher rate. In those final 11 games, the Falcons ranked in the top third of the League in opponents third-down percentage and opposing red zone touchdown percentage, while also allowing the sixth-fewest rushing yards per game.

In his six seasons with Atlanta, Ulbrich has had a linebacker register 90+ tackles nine times, including by four different players: Deion Jones (four times), De'Vondre Campbell (three), Foyesade Oluokun, and Paul Worrilow. Jones, a second-round pick in 2016, produced 100+ tackles in every season in which he played at least 15 games, posting 513 tackles, the eighth-most in the League since 2016. Additionally, Jones, a Pro Bowler, finished in the top two among all linebackers in passes defensed (38), interceptions (11) and defensive touchdowns (five) since 2016. Oluokun, a former sixth-round pick out of Yale in 2018, finished second behind Jones in total tackles, while also recording six forced fumbles, the most on the team in his three seasons under Ulbrich.

Originally hired as the team's linebackers and special teams coach, Ulbrich added the title of assistant head coach in the spring of his first year at UCLA (2012), spending two years in that role before becoming the defensive coordinator in 2014. In his time with the Bruins, he helped Anthony Barr convert from running back to linebacker before finishing second in the country with 13.5 sacks (2012), Myles Jack earn Pac-12 Defensive and Offensive Freshman of the Year honors (2013), and Eric Kendricks earn both the Butkus Award and Lott IMPACT Trophy after leading the nation in solo tackles per game (2014). All three players were selected in the first or second round of the NFL draft and both Barr and Kendrick have been selected as Pro Bowlers in the NFL. As a special teams coach, he joined just three other schools as the only FBS teams to finish the regular season among the top-20 nationally in both kickoffs and

kickoff returns during the 2013 season.

Following his 10-year playing career, Ulbrich started his coaching career with Seattle in 2010 as special teams assistant for two seasons. During the 2010 season, kicker Olindo Mare matched the sixth-longest field goal streak with 30-straight, while the kickoff return units ranked third in the NFL and the kickoff cover group ranked fifth in the League.

A former third-round selection by San Francisco in the 2000 NFL Draft, Ulbrich played linebacker in 120 games (75 starts) over 10 seasons with the 49ers and posted 653 tackles, 5.5 sacks, four forced fumbles, two interceptions and 13 passes defensed, including 481 tackles between 2001-04, when he started 56 of 59 games. A starter for two seasons at Hawai'i, he was named All-WAC First Team and was a team co-captain as a senior, as he led the conference with a school single-season record 169 tackles. Prior to Hawai'i, he spent a year at Gavilan (CA) Junior College where he earned First Team All-Conference and team MVP honors after redshirting at San Jose State as a freshman.

Ulbrich and his wife, Cristina, have a daughter, Samantha, and two sons, Jax and Jace.

| FLIGHT PATH | | |
|---|---------------------------|-------------------------|
| COACHING CAREER New York Jets Atlanta Falcons Atlanta Falcons Atlanta Falcons | Defensive Coordinator | 2020 2020 2015-19 |
| UCLA UCLA Seattle Seahawks | Defensive Coordinator | 2012-13 |
| | Linebacker | 1998-99 |
| | eLinebacker Linebacker | |



BILLY VANDEMERKT returns for a fourth season as an offensive assistant, after initially joining the New York Jets as part of Robert Saleh's first staff in 2021. A coach at the college level for seven seasons, 2024 marks VandeMerkt's fourth in the NFL.

This season, VandeMerkt will be working primarily with the quarterbacks, after working with the offensive line last year (2023). In his first two seasons with the Jets (2021-22), VandeMerkt worked primarily with the tight ends.

In the 2022 Senior Bowl, VandeMerkt was elevated to tight end coach working with the National Team's six TEs as part of a staff that won 20-10. In the game, tight ends comprised the National Team's top two receivers as well as catching two touchdowns.

In his first season with the Jets (2021) and working with the tight ends, VandeMerkt saw five different players record at least one explosive reception (16+ yards), tied for the most by any team in the League this season and the most on a Jets team since at least 2007.

Prior to joining the Jets, VandeMerkt coached quarterbacks at Lenoir-Rhyne (2020) after three seasons at Western Michigan (2017-19). He began his coaching career at his alma mater, St.

Joseph's College, before moving to Southwest Minnesota State. In 2015, he was a part of the group that establish the school's first ever football program at West Florida, as the Argonauts began play in 2016.

A former four-year starter at quarterback (2010-13), VandeMerkt was a three-time captain at St. Joseph's College, finishing his career with 6,432 yards and 56 touchdowns. He earned Freshman of the Year honors (2010) and was a Second Team all-conference pick as a senior before graduating from SJC with a degree in history.

| FLIGHT PATH COACHING CAREER | | |
|-----------------------------|-------------------------------|---------|
| | | |
| New York Jets | Senior Bowl Tight Ends | 2022 |
| Lenoir-Rhyne University | Quarterbacks | 2020 |
| | yOffensive Graduate Assistant | 2017-19 |
| University of West Florida | Running Backs | |
| Southwest Minnesota State | Running Backs | 2014 |
| St. Joseph's College | Student Assistant | |
| PLAYING CAREER | | |
| St. Joseph's College | Quarterback | 2010-13 |



AARON WHITECOTTON returns for his fourth season as the defensive line coach, after initially joining the New York Jets as part of Robert Saleh's first staff in 2021. Whitecotton is now in his 12th season as an NFL coach and fourth as a position coach.

This past season (2023), Whitecotton helped coach a group who finished third overall in total defense, allowing 292.3 yards per game, following a fourth overall finish in 2022 (311.1 yards per game). Under his leadership, the Jets defensive line finished the season with 48.0 sacks, tied for the third-most in a single season in franchise history and tied for the seventh-most in the NFL in 2023. Additionally, Whitecotton oversaw a defensive line who ranked fifth in the League with a 9.2% sack rate per attempt.

Additionally, Whitecotton helped former first-round draft selection Quinnen Williams receive First Team All-Pro (2022) and Pro Bowl (2022-23) honors over the past two seasons. In 2023, Williams recorded new career highs in tackles, run tackles for loss, quarterback pressures, as well as his first interception. Williams was also top five among all interior defensive lineman in tackles, run tackles for loss and pressures. Additionally, Whitecotton helped former first-round draft selection Jermaine Johnson reach his first Pro Bowl in 2023 after improving in nearly every defensive category from his rookie season. Johnson also logged a 37-yard interception return for a touchdown, a forced fumble, and a fumble recovery on the season.

In 2022, Whitecotton oversaw a defensive line that recorded 45.0 sacks on the year, the seventh-most in the NFL and a significant improvement from their 33.0 total in 2021. The 45.0 sacks marked the most by a Jets team since 2014 and is tied for the fourth-most in a season in a franchise history. Whitecotton saw 14 different players record at least a 0.5 sack in 2022, tied for the ninth-most in the NFL, including 5.0 recorded by rookies, tied for the eighth-most in the League.

Former first-round draft selection Quinnen Williams received First Team All-Pro and Team MVP honors, in addition to being selected to the 2022 Pro Bowl. Whitecotton helped Williams record a single-season best 12.0 sacks in 2022, tied for the seventh-most sacks in a season by a Jet in franchise history. Furthermore, his 98.5 sack yards on the season were tied for the most by a Jet since 2000.

In his first season with the Jets, Whitecotton oversaw a deep defensive line group as seven different linemen registered 15+ quarterback pressures, one of nine teams in the League to do so. Among those seven, four registered single-season highs in pressures, including John Franklin-Myers whose 43 pressures were the most by a Jet since 2015. Franklin-Myers, who earned a contract extension during the season, was also one of 11 players in 2021 with multiple games of seven+ QB pressures.

Against the run, all three of the Jets interior defenders with 500+ snaps – Folorunso Fatukasi, Sheldon Rankins, and Quinnen Williams – finished in the top 10 League-wide in stuff percentage (defined as tackles made on run plays resulting in no gain or loss). Williams was selected as a Pro Bowl alternate as one of just two players in the League in the top 10 in stop, stuff, and sack percentage.

Prior to joining the Jets, Whitecotton worked as the assistant defensive line coach in San Francisco (2020). Despite losing two opening day starters in Week Two, Nick Bosa, the reigning defensive rookie of the year, and Solomon Thomas, the 49ers defense finished fifth in total defense and seventh in rushing defense.

Before his season in San Francisco, Whitecotton spent three seasons with Buffalo, the last two as the assistant defensive line coach. The Bills defense finished second in the League in 2018 and third in 2019 in total defense, combining to allow just 296.2 yards per game, the lowest in the League over that span.

Entering the NFL with Jacksonville in 2013, Whitecotton spent three seasons (2013-15) as a defensive assistant working with the defensive line, before serving as an assistant defensive line coach with the Jaguars in 2016. That season, the defense ranked sixth in total defense while a League-high five different defensive linemen each registered six+ tackles for loss.

Beginning his coaching career at his alma mater, Myers Park (NC) HS, Whitecotton served as the defensive coordinator, linebackers and defensive line coach throughout his time at the school (2005-11), before coaching a season as a defensive assistant at New Mexico State (2012).

Whitecotton played center at South Carolina from 2000-01 before transferring to UNC Charlotte, where he earned his undergraduate degree. He and his wife, Heather, have four children, two daughters, Lila James and Lorelei Tyler, and two sons, Jax and Jet.

| Consultation Consultation | FLIGHT PATH | |
|---------------------------|-----------------------------|------------------|
| COACHING CAREE | R | land of the land |
| New York Jets | Defensive Line | 2021-Present |
| San Francisco 49er | s Assistant Defensive Line | 2020 |
| Buffalo Bills | Assistant Defensive Line | 2018-19 |
| Buffalo Bills | Assistant to the Head Coach | 2017 |
| | sAssistant Defensive Line | |
| | sDefensive Assistant | |
| New Mexico State | Defensive Assistant | 2012 |
| Myers Park HS | Def. Coordinator/LBs/DL | 2005-11 |
| PLAYING CAREER | | |
| South Carolina | Center | 2000-01 |



BEN WILKERSON enters his third season with the New York Jets after joining Robert Saleh's staff as the Assistant Offensive Line Coach on February 16, 2022. For Wilkerson, this is his 10th season coaching in the League following a four-year playing career.

Prior to joining the Jets, Wilkerson spent four seasons with the Giants (2018-21) as the Assistant Offensive Line coach. In 2021, Andrew Thomas cut his sacks allowed from 10 as a rookie to two and his pressures allowed from 59 to 18 (according to Pro Football Focus). Thomas ranked in both the top 10 in sacks and pressures allowed among all tackles with 500+ snaps.

Serving as the Assistant Offensive Line Coach with Chicago (2015-17), Wilkerson helped oversee an offensive line that helped the Bears rank 10th in rushing, averaging 112.0 yards a game in that span. Additionally, rookie Jordan Howard's 1,313 yards in 2016 were the second-highest total in the NFL that season, and the most by a rookie in franchise history.

Wilkerson began his coaching career at his alma mater, LSU, as an Offensive Graduate Assistant (2010), and then as an Offensive Administrative Intern (2011). He then spent training camp with the Steelers (2012) as part of the Bill Walsh Diversity Coaching Fellowship program, two seasons at Grambling State (2012-13) as the Offensive Line Coach, and a year as an Assistant Football and Track Coach for North Shore (TX) Senior HS (2014) before returning to the NFL.

Entering the NFL as an undrafted rookie in 2015, Wilkerson played in 32 games over four seasons with Cincinnati and Atlanta before finishing his playing career in 2009 with the UFL's Florida Tuskers.

A co-recipient of the Rimington Trophy, awarded to the top center in college football, as a senior, Wilkerson started 41 total games at LSU, finishing as a Rimington finalist and winning a BCS National Championship as a junior.

Wilkerson and his wife, Angi, have four children: daughters, Brianna, Isabella and Jordan, and a son, Benjamin II.

| Manual Marie | FLIGHT PATH | _ |
|----------------------------|------------------------------------|--------------|
| COACHING CAREER | | |
| New York Jets | Assistant Offensive Line | 2022-Present |
| New York Giants | Assistant Offensive Line | |
| Chicago Bears | Assistant Offensive Line | 2015-17 |
| North Shore Senior HS | Assistant Football & Track | |
| Grambling State University | Assistant Offensive Line | |
| Pittsburgh Steelers | | |
| | Offensive Administrative Assistant | |
| | Graduate Assistant | |
| PLAYING CAREER | | |
| Florida Tuskers/UFL | Offensive Line | 2009 |
| Atlanta Falcons | Offensive Line | |
| Cincinnati Bengals | Offensive Line | 2005-06 |
| | Center | 2001-04 |



NATHANIEL WILLINGHAM enters his third season with the New York Jets after joining Robert Saleh's staff as the defensive assistant on February 1, 2022. Willingham was promoted to the defensive backs/nickelbacks coach prior to the start of the 2024 season. For Willingham, this is his sixth season coaching in the NFL, after five at the college level.

Since 2022, Willingham has been a part of a defense who has ranked second overall in total defense in the NFL, allowing 301.7 yards per game, a significant improvement from their 397.6 average in 2021.

Prior to joining the Jets, Willingham spent three seasons with Denver (2019-21) as the defensive quality control coach. During his time, the Broncos become the first team since 1995 to lead the League in red zone defense in consecutive seasons (2019-20).

Willingham spent five seasons at the college level, including four years at Stanford as a football quality control analyst (2018), defensive assistant (2016-17), and recruiting assistant (2015). In his time there, the Cardinal posted a 40-14 record and won the Rose Bowl (2015). He got his start in college coaching at Menlo College (2014) in California as the tight ends coach before the

school eliminated the football program.

A former prep center and defensive tackle at Skyline (Sammamish, WA), Willingham began his coaching career at the school in a variety of roles, ultimately serving as the defensive line coach (2011-12). In his three seasons coaching the varsity, the school won a pair of state championships and posted a 37-5 record.

Willingham and his wife, Rachel, have two sons, Auggie and Emory. His father, Tyrone, a coach for over 30 years, was the head coach at Stanford (1995-2001), Notre Dame (2002-04), and the University of Washington (2005-08).

| FLIGHT PATH COACHING CAREER | | |
|-----------------------------|--------------------------------------|---------|
| | | |
| New York Jets | Defensive Assistant | 2022-23 |
| Denver Broncos | Defensive Quality Control | 2019-21 |
| Stanford University | Football Quality Control Analyst | |
| Stanford University | Defensive Assistant | 2016-17 |
| | Recruiting Assistant | |
| | Tight Ends | |
| Skyline (WA) HS | Defensive Line | 2011-12 |
| Skyline (WA) HS | Assistant Linebackers | 2010 |
| Skyline (WA) HS | Defensive Line/Offensive Line (J.V.) | 2008-09 |



SHAQ WILSON is in his second year with the Jets and first as the assistant linebackers coach after serving as an assistant defensive line coach in 2023. Prior to the Jets, Wilson spent over 10 years coaching at the collegiate level at the University of South Carolina and University of Tennessee.

During the 2023 season, Wilson worked closely with the defensive line, helping them record 43.0 of the total 46.0 sacks, the most by a Jets front four since the 1981 Sack Exchange group.

A graduate of South Carolina, Wilson returned to his alma mater in 2021 as a Defensive Analyst after spending the prior three years (2018-20) at Tennessee working as an Assistant Director of Football Sports Performance.

Wilson had previously held off field roles for five seasons with the Gamecocks. Following his playing career, he worked as a graduate assistant for the defense in 2013 before moving into a full-time role as the quality control coordinator for the defense in 2014 and 2015. He later held the titles of Assistant Director of Recruiting (2016) and Assistant Director of Football Player Personnel (2017). During the 2016-17 seasons, the Gamecocks signed Top-25 recruiting classes.

In addition, Wilson served as a preseason scouting intern for the Tampa Bay Buccaneers in 2017.

Born May 22, 1990 in Lakeland, Fla., Wilson graduated from First Coast High School in Jacksonville, Fla. Wilson is a 2012 South Carolina graduate who earned a degree in African-American/Black Studies. He was a four-year letterwinner as a linebacker (2008-09, 2011-12) and served as a team captain as a senior. He was the squad's leading tackler in both 2009 and 2012. As a player, he was on the 2010 SEC Eastern Division championship team and was part of the 2011 Capital One Bowl and 2012 Outback Bowl wins. As a coach, he has been a part of the 2013 Capital One, 2014 Independence, 2017 Outback, 2020 Gator, and 2022 Duke's Mayo Bowl wins.

Wilson has two daughters, Christian and Payton, and a son, Dason.

| FLIGHT PATH | | | |
|--------------------|--|--------------|--|
| COACHING CAREER | | | |
| New York Jets | Assistant Linebackers | 2024-Present | |
| New York Jets | Assistant Defensive Line | 2023 | |
| South Carolina | Defensive Analyst (Defensive Line) | 2021-22 | |
| Univ. of Tennessee | Assistant Director of Sports Performance . | 2018-20 | |
| TB Buccaneers | Scouting Intern | | |
| South Carolina | Assistant Director of Player Personnel | | |
| South Carolina | Assistant Director of Recruiting | | |
| South Carolina | Defensive Quality Control Coordinator (LBs | | |
| South Carolina | Graduate Assistant for the Defense (LBs) | 2013 | |

ATHLETIC CARE & PERFORMANCE STAFF



NEW YORK JETS MEDIA INFORMATION

MIKE NICOLINI

HEAD STRENGTH & CONDITIONING

IETS 4

MIKE NICOLINI begins his fourth season with the New York Jets after joining the athletic care and performance department as the head strength & conditioning coach on March 11, 2021. For Nicolini, this is his seventh season in the NFL following three seasons with San Francisco.

Prior to the 49ers, Nicolini spent seven years (2011-17) at San Jose State, the last three as a lead athletic performance coach.

Before joining San Jose State, Nicolini played defensive back at the University of Redlands (2007-10), where he appeared in 36 games and registered 224 tackles, 31 passes defensed, 10 interceptions, four fumble recoveries and two forced fumbles, and was named DIII AFCA First Team All American & the Southern California Intercollegiate Athletic Conference Defensive Player of the Year as a senior in 2010.

Nicolini earned his bachelor's in exercise science from Redlands in 2011 and his master's in kinesiology from San Jose State in 2013.

He is married to his wife, Samantha.



DAVID ZUFFELATO

HEAD ATHLETIC TRAINER

JETS 20

DAVID ZUFFELATO returns for his 20th season with the New York Jets and his fifth as the head athletic trainer in the team's athletic care and performance department. In his role, Zuffelato oversees all aspects of medical care for the players.

Prior to joining the Jets, Zuffelato served as the head athletic trainer at Florida Atlantic University and spent three seasons (2003-05) working in NFL Europe.

Graduating from Central Connecticut State, Zuffelato received his bachelor's in athletic training and his master's in athletic training and kinesiology from Temple.

Zuffelato and his wife, Beth, have two children, son, Jake, and daughter, Leah.



DR. OMAR AHMAD

ASSISTANT STRENGTH & CONDITIONING



ALEXANDER CARNALL

SPORTS SCIENCE COORDINATOR



ROBERT DAPLYN

SENIOR ASSOSCIATE ATHLETIC TRAINER



FORREST HIGHTOWER

ASSISTANT STRENGTH & CONDITIONING




DANIEL MARANT

ASSISTANT ATHLETIC TRAINER



THOMAS MYSLINSKI

ASSISTANT STRENGTH & CONDITIONING



PIERRE NESBIT

ASSISTANT ATHLETIC TRAINER



GREGORY ROSEQUIST

COORDINATOR OF REHAB



JETS 10

CARMEN SPENCER

TEAM DIETIAN



IETS 1

PLAYER BIOS



NEW YORK JETS MEDIA INFORMATION



JETS

TAKEOFF

- » Second-year running back selected by the New York Jets in the fifth round of the 2023 NFL Draft.
- » In six career games, recorded 70 yards on 22 rushes and 43 yards on seven receptions, in addition to two kick returns for 31 yards.
- » Pronounced: ah-BON-ECON-duh

2023 • Jets •

FLIGHT PATH

2023 • Jets • GP|GS|DNP|IA: 6|0|2|9

Made his NFL debut Week 11 at BUF ◆ Appeared in six games, recording 70 yards on 22 rushes and 43 yards on seven receptions, in addition to two kick returns for 31 yards.

IETS

OF NOTE

WEEKLY FAN FAVORITE: During his third and final season at Pitt, was chosen as ACC Running Back of the Week three times ● After playing against Virginia Tech, was awarded the Doak Walker National Running Back of the Week, Walter Camp National Offensive Player of the Week, Pro Football Focus National Offensive Player of the Week, and ESPN College Football Final "Helmet Sticker" of the Week ● Additionally, was nominated as CBS Sports All-American (First Team), ESPN All-American (First Team), Football Writers Association of America All-American (Second Team), Associated Press All-American (Third Team), and received the highest amount of votes of any player at any position for First Team All-ACC.

BIG APPLE BEAST: While at Abraham Lincoln (NY) HS, was awarded New York's Gatorade Player of the Year after leading the PSAL in rushing and scoring his senior year ● Achieved New York State Sportwriters Association (NYSSWA) Class AA Co-Player of the Year, was selected for NYSWWA All-Class AA First Team two years in a row, Brooklyn Borough Most Valuable Player, and New York City Coaches NYC Player of the Year ● Was a two-time First Team All-City and two-time Brooklyn Borough "Big 44."

ISRAEL ABANIKANDA'S NFL REGULAR SEASON RUSHING/RECEIVING STATISTICS

| | | | | | RU | SHING | | | | REC | EIVING | | |
|--------|------|----|----|-----|------|-------|----|----|-----|------|--------|----|----|
| DATE | TEAM | GP | GS | NO. | YDS. | AVG. | LG | TD | NO. | YDS. | AVG. | LG | TD |
| 2023 | Jets | 6 | 0 | 22 | 70 | 3.2 | 12 | 0 | 7 | 43 | 6.1 | 13 | 0 |
| NFL TO | TALS | 6 | 0 | 22 | 70 | 3.2 | 12 | 0 | 7 | 43 | 6.1 | 13 | 0 |

| ISRAEL ABANIKANDA | VS NFL REGULAR S | EASON RETU | JRN STATISTICS |
|-------------------|------------------|------------|----------------|
|-------------------|------------------|------------|----------------|

| | | | KICKOF | F RETURNS | | | | | PUNT RETU | RNS | | |
|--------|------|------|--------|-----------|----|----|-----|----|-----------|------|----|----|
| DATE | TEAM | RET. | YDS. | AVG. | LG | TD | NO. | FC | YDS. | AVG. | LG | TD |
| 2023 | Jets | 2 | 31 | 15.5 | 19 | 0 | 0 | 0 | 0 | 0.0 | 0 | 0 |
| NFL TO | TALS | 2 | 31 | 15.5 | 19 | 0 | 0 | 0 | 0 | 0.0 | 0 | 0 |

2023 GAME-BY-GAME REGULAR-SEASON STATISTICS (JETS)

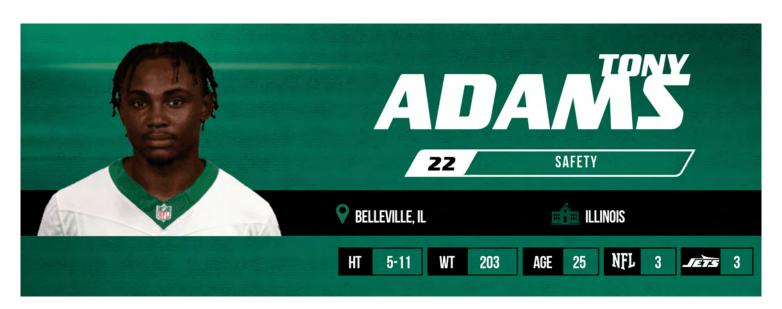
| | | | | RUS | SHING | | | | REC | EIVINĠ | | | | |
|---------|-------------|-----|-----|------|-------|---------|------------|-----------|------|--------|----|----|------|--------|
| DATE | OPPONENT | P/S | NO. | YDS. | AVG. | LG | TD | NO. | YDS. | AVG. | LG | TD | W/L | SCORE |
| 09/11 | Bills | | | | | 10 | I INACTIVI | E LIST | | | | | W | 22-16+ |
| 09/17 | at Cowboys | | | | | 01 | INACTIVI | E LIST | | | | | L | 10-30 |
| 09/24 | Patriots | | | | | 01 | I INACTIVI | E LIST | | | | | L | 10-15 |
| 10/01 | Chiefs | | | | | 01 | I INACTIVI | E LIST | | | | | L | 20-23 |
| 10/08 | at Broncos | | | | | 01 | I INACTIVI | E LIST | | | | | W | 31-21 |
| 10/15 | Eagles | | | | | 01 | I INACTIVI | E LIST | | | | | W | 20-14 |
| 10/29 | at Giants | | | | | 10 | I INACTIVI | E LIST | | | | | W | 13-10+ |
| 11/06 | Chargers | | | | | 01 | I INACTIVI | E LIST | | | | | L | 6-27 |
| 11/12 | at Raiders | | | | | 01 | I INACTIVI | E LIST | | | | | L | 12-16 |
| 11/19 | at Bills | Р | 1 | 11 | 11.0 | 11 | 0 | 1 | 5 | 5.0 | 5 | 0 | L | 6-32 |
| 11/24 | Dolphins | | | | | | | ON-INJURY | | | | | L | 13-34 |
| 12/03 | Falcons | | | | | DID NOT | PLAY (NO | ON-INJURY |) | | | | L | 8-13 |
| 12/10 | Texans | Р | 3 | -1 | -0.3 | 3 | 0 | 0 | 0 | 0.0 | 0 | 0 | W | 30-6 |
| 12/17 | at Dolphins | Р | 4 | 8 | 2.0 | 6 | 0 | 2 | 11 | 5.5 | 13 | 0 | L | 0-30 |
| 12/24 | Commanders | Р | 9 | 43 | 4.8 | 12 | 0 | 0 | 0 | 0.0 | 0 | 0 | W | 30-28 |
| 12/28 | at Browns | Р | 2 | 3 | 1.5 | 3 | 0 | 4 | 27 | 6.8 | 10 | 0 | L | 20-37 |
| 01/07 | at Patriots | Р | 3 | 6 | 2.0 | 4 | 0 | 0 | 0 | 0.0 | 0 | 0 | W | 17-3 |
| 2023 TO | DTALS | 6-0 | 22 | 70 | 3.2 | 12 | 0 | 7 | 43 | 6.1 | 13 | 0 | 7-10 | |

^{+ -} Overtime

2023 GAME-BY-GAME REGULAR-SEASON STATISTICS (JETS)

| | | | | KICKOFF | RETURNS | HEGGE | | | | PUNT RETU | | | | |
|--------|-------------|-----|-----|---------|---------|-------|---------|------------|-------|-----------|-----|----|--------|--------|
| DATE | OPPONENT | P/S | RET | YDS | AVG | LG | TD | NO | FC | YDS | AVG | LG | TD W/L | SCORE |
| 09/11 | Bills | | | | | | ON INAC | CTIVE LIST | | | | | W | 22-16+ |
| 09/17 | at Cowboys | | | | | | ON INAC | CTIVE LIST | • | | | | L | 10-30 |
| 09/24 | Patriots | | | | | | ON INAC | CTIVE LIST | • | | | | L | 10-15 |
| 10/01 | Chiefs | | | | | | ON INAC | CTIVE LIST | • | | | | L | 20-23 |
| 10/08 | at Broncos | | | | | | ON INAC | CTIVE LIST | • | | | | W | 31-21 |
| 10/15 | Eagles | | | | | | - | CTIVE LIST | | | | | W | 20-14 |
| 10/29 | at Giants | | | | | | ON INAC | CTIVE LIST | • | | | | W | 13-10+ |
| 11/06 | Chargers | | | | | | | CTIVE LIST | • | | | | L | 6-27 |
| 11/12 | at Raiders | | | | | | ON INAC | CTIVE LIST | • | | | | , L | 12-16 |
| 11/19 | at Bills | Р | 1 | 19 | 19.0 | 19 | 0 | 0 | 0 | 0 | 0.0 | 0 | 0 L | 6-32 |
| 11/24 | Dolphins | | | | | | | Y (NON-IN | | | | | L | 13-34 |
| 12/03 | Falcons | | | | | DID N | OT PLAY | Y (NON-IN | JURY) | | | | , L | 8-13 |
| 12/10 | Texans | P | 0 | 0 | 0.0 | 0 | 0 | 0 | 0 | 0 | 0.0 | 0 | 0 W | 30-6 |
| 12/17 | at Dolphins | Р | 0 | 0 | 0.0 | 0 | 0 | 0 | 0 | 0 | 0.0 | 0 | 0 L | 0-30 |
| 12/24 | Commanders | Р | 0 | 0 | 0.0 | 0 | 0 | 0 | 0 | 0 | 0.0 | 0 | 0 W | 30-28 |
| 12/28 | at Browns | Р | 1 | 12 | 12.0 | 12 | 0 | 0 | 0 | 0 | 0.0 | 0 | 0 L | 20-37 |
| 01/07 | at Patriots | Р | 0 | 0 | 0.0 | 0 | 0 | 0 | 0 | 0 | 0.0 | 0 | 0 W | 17-3 |
| 2023 T | DTALS | 6-0 | 2 | 31 | 15.5 | 19 | 0 | 0 | 0 | 0 | 0.0 | 0 | 0 7-10 | |

^{+ -} Overtime



JETS.

TAKEOFF

- » Third-year safety who entered the NFL as an undrafted free agent with the New York Jets (2022).
- » Appeared in 26 career games (16 starts) for the Jets (2022-present) Registered 97 tackles, six tackles for loss, five passes defensed, three interceptions, six QB pressures, and added two tackles on special teams.

2023 e lets e

FLIGHT PATH

2023 • Jets • GP|GS|DNP|IA: 15|15|0|2

Appeared in 15 games (all starts) ● Recorded 82 tackles, six tackles for loss, three interceptions, and five passes defensed ● Recorded his first-career interception Week Six vs. PHI ● Recorded a career-high 10 tackles Week Eight at NYG.

2022 • Jets • 11|1|0|6

Appeared in 11 games (one start), making the active roster as an undrafted rookie • Registered 15 tackles, including 10 over the final two weeks • Added two tackles on special teams.

ETS

OF NOTE

FROM THE START: A five-year defensive back at Illinois who became the first true freshman to start a season opener since Vontae Davis (2006), he appeared in 41 games (36 starts), finished with 204 tackles, 3.0 sacks, six interceptions, one defensive touchdown, 11 passes defensed, and 11 tackles for loss.

JETS.

STATS PACK

SEASON TOTALS: Among safeties last season (2023), second-year safety Tony Adams, a former undrafted free agent, was one of six with 80+ tackles, three+ interceptions, and five+ QB pressures • Of the other five, four have at least four years of experience and four were selected in the first or second round.

| | | 80+ | TACKLES, 3+ INTS & | 5+ PRESSURES 2023 SAFE | | | |
|-------------------------|------|-------|--------------------|--------------------------|-----|-------|--|
| Player | Team | Round | Exp. | Tackles | INT | Press | |
| Tony Adams | Jets | UDFA | 2 | 82 | 3 | 5 | |
| Jessie Bates | ATL | 2 | 6 | 132 | 6 | 5 | |
| Julian Blackmon | IND | 3 | 4 | 88 | 4 | 6 | |
| Kyle Hamilton | BLT | 1 | 2 | 81 | 4 | 15 | |
| Xavier McKinney | NYG | 2 | 4 | 116 | 3 | 6 | |
| Antonine Winfield Jr. | TB | 2 | 4 | 122 | 3 | 14 | |
| /according to Two Madia | | | | | | | |

(according to Tru Media)

| | | | TONY | / Al | DAN | 18' | NFL | REG | ULA | R SE | ASO | N D | | SIV | E S | TAT | IST | ICS | | | | | | | | | |
|--------|------|----|------|------|-----|-----|-----|-------|-----|------|-----|-----|-------|-----|-----|-----|-----|------|-----|-----|----|---|----|----|----|-----|----|
| | | | | | | | TA | CKLES | } | | | | NTERO | ЕРП | ONS | | | 0. F | UME | 3 | | | ST | | | MIS | SC |
| DATE | TEAM | GP | GS | TK | S | Α | TFL | YDS | SK | YDS | QBH | NO | YDS | LG | TD | PD | FF | FR | TD | YDS | TK | S | A | FF | FR | S | Α |
| 2022 | Jets | 11 | 1 | 15 | 9 | 6 | 0 | 0 | 0.0 | 0.0 | 0 | 0 | 0 | 0 | 0 | 0 | 0 | 0 | 0 | 0 | 2 | 1 | 1 | 0 | 0 | 0 | 0 |
| 2023 | Jets | 15 | 15 | 82 | 54 | 28 | 6 | 5 | 0.0 | 0.0 | 0 | 3 | 50 | 45 | 0 | 5 | 0 | 0 | 0 | 0 | 0 | 0 | 0 | 0 | 0 | 0 | 0 |
| NFL TO | TALS | 26 | 16 | 97 | 63 | 34 | 6 | 5 | 0.0 | 0.0 | 0 | 3 | 50 | 45 | 0 | 5 | 0 | 0 | 0 | 0 | 2 | 1 | 1 | 0 | 0 | 0 | 0 |

2023 GAME-BY-GAME REGULAR-SEASON STATISTICS (JETS)

| | | | | | | | | | / \\\\ | HEG | | | | | | | | | | ٠, | _ | | | | | | |
|---------|-------------|-------|----|----|----|-----|------|-----|--------|-----|-----|-------|-------------|------|-----|----|------|-----|-----|----|-----|------|----|----|----|------|--------|
| | | | | | | IΑ | CKLE | 5 | | | 110 | TERC | EPIII | กทร | | | J. F | UMB | | | S | | | MI | SU | | |
| DATE | OPPONENT | P/S | TK | S | A | SK | YDS | TFL | YDS | QBH | NO | YDS | LG | TD | PD | FF | FR | TD | YDS | TK | S | \ FF | FR | S | Α | W/L | SCORE |
| 09/11 | Bills | S | 5 | 4 | 1 | 0.0 | 0.0 | 0 | 0 | 0 | 0 | 0 | 0 | 0 | 0 | 0 | 0 | 0 | 0 | 0 | 0 (| 0 (| 0 | 0 | 0 | W | 22-16+ |
| 09/17 | at Cowboys | S | 5 | 5 | 0 | 0.0 | 0.0 | 0 | 0 | 0 | 0 | 0 | 0 | 0 | 0 | 0 | 0 | 0 | 0 | 0 | 0 (| 0 | 0 | 0 | 0 | L | 10-30 |
| 09/24 | Patriots | | | | | | | | | | (| N INA | ACTI | VE L | IST | | | | | | | | | | | L | 10-15 |
| 10/01 | Chiefs | | | | | | | | | | (| N INA | ACTI | VE L | IST | | | | | | | | | | | L | 20-23 |
| 10/08 | at Broncos | S | 5 | 4 | 1 | 0.0 | 0.0 | 0 | 0 | 0 | 0 | 0 | 0 | 0 | 0 | 0 | 0 | 0 | 0 | 0 | 0 (| 0 | 0 | 0 | 0 | W | 31-21 |
| 10/15 | Eagles | S | 7 | 5 | 2 | 0.0 | 0.0 | 1 | 2 | 0 | 1 | 45 | 45 | 0 | 1 | 0 | 0 | 0 | 0 | 0 | 0 (| 0 | 0 | 0 | 0 | W | 20-14 |
| 10/29 | at Giants | S | 10 | 7 | 3 | 0.0 | 0.0 | 1 | 0 | 0 | 0 | 0 | 0 | 0 | 0 | 0 | 0 | 0 | 0 | 0 | 0 (| 0 | 0 | 0 | 0 | W | 13-10+ |
| 11/06 | Chargers | S | 3 | 2 | 1 | 0.0 | 0.0 | 0 | 0 | 0 | 0 | 0 | 0 | 0 | 0 | 0 | 0 | 0 | 0 | 0 | 0 (| 0 | 0 | 0 | 0 | L | 6-27 |
| 11/12 | at Raiders | S | 7 | 3 | 4 | 0.0 | 0.0 | 1 | 0 | 0 | 0 | 0 | 0 | 0 | 0 | 0 | 0 | 0 | 0 | 0 | 0 (| 0 | 0 | 0 | 0 | L | 12-16 |
| 11/19 | at Bills | S | 4 | 4 | 0 | 0.0 | 0.0 | 0 | 0 | 0 | 0 | 0 | 0 | 0 | 0 | 0 | 0 | 0 | 0 | 0 | 0 (| 0 | 0 | 0 | 0 | L | 6-32 |
| 11/24 | Dolphins | S | 5 | 1 | 4 | 0.0 | 0.0 | 0 | 0 | 0 | 0 | 0 | 0 | 0 | 0 | 0 | 0 | 0 | 0 | 0 | 0 (| 0 (| 0 | 0 | 0 | L | 13-34 |
| 12/03 | Falcons | S | 8 | 5 | 3 | 0.0 | 0.0 | 0 | 0 | 0 | 0 | 0 | 0 | 0 | 0 | 0 | 0 | 0 | 0 | 0 | 0 (| 0 (| 0 | 0 | 0 | L | 8-13 |
| 12/10 | Texans | S | 4 | 2 | 2 | 0.0 | 0.0 | 0 | 0 | 0 | 0 | 0 | 0 | 0 | 1 | 0 | 0 | 0 | 0 | 0 | 0 (| 0 (| 0 | 0 | 0 | W | 30-6 |
| 12/17 | at Dolphins | S | 4 | 3 | 1 | 0.0 | 0.0 | 1 | 1 | 0 | 0 | 0 | 0 | 0 | 0 | 0 | 0 | 0 | 0 | 0 | 0 (| 0 (| 0 | 0 | 0 | L | 0-30 |
| 12/24 | Commanders | S | 5 | 4 | 1 | 0.0 | 0.0 | 0 | 0 | 0 | 1 | 5 | 5 | 0 | 1 | 0 | 0 | 0 | 0 | 0 | 0 (| 0 (| 0 | 0 | 0 | W | 30-28 |
| 12/28 | at Browns | S | 8 | 5 | 3 | 0.0 | 0.0 | 2 | 2 | 0 | 0 | 0 | 0 | 0 | 0 | 0 | 0 | 0 | 0 | 0 | 0 (| 0 (| 0 | 0 | 0 | L | 20-37 |
| 01/07 | at Patriots | S | 2 | 0 | 2 | 0.0 | 0.0 | 0 | 0 | 0 | 1_ | 0 | 0 | 0 | 2 | 0 | 0 | 0 | 0 | 0 | 0 (| 0 (| 0 | 0 | 0 | W | 17-3 |
| 2023 TC | TALS | 15-15 | 82 | 54 | 28 | 0.0 | 0.0 | 6 | 5 | 0 | 3 | 50 | 45 | 0 | 5 | 0 | 0 | 0 | 0 | 0 | 0 (| 0 | 0 | 0 | 0 | 7-10 | |







IETS.

TAKEOFF

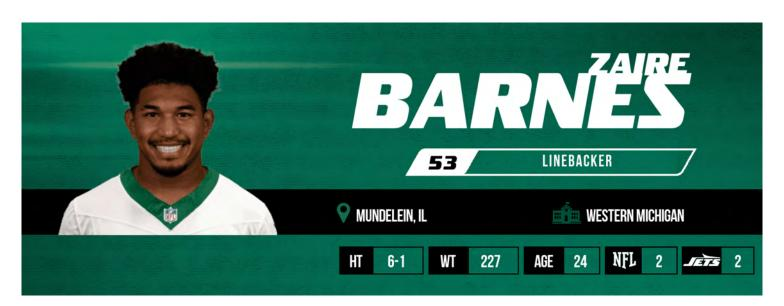
» Rookie running back who entered the League as a fourth round draft selection by the Jets (2024).

175

BEFORE THE NFL

- >> Three-year standout at Wisconsin where he appeared in 37 games (26 starts) for the Badgers, recording 3,494 rushing yards on 597 attempts, while adding 35 touchdowns Also recorded 49 receptions for 275 receiving yards His 3,494 career rushing yards ranked ninth on UW's all-time leading rushing list, while ranking fourth in program history with a 5.9 career yards per carry average.
- » In 13 games (10 starts), as a junior with the Badgers (2023), registered 984 rushing yards on 181 attempts, which led Wisconsin and ranked third in the Big Ten ◆ Also recorded 28 receptions for 132 recieving yards ◆ He was named to the All Big Ten Second Team and AP Second Team All-Big Ten.
- » In 12 games (12 starts) with the Badgers as a sophomore (2022), registered 1,242 rushing yards He became the fifth-fastest Badger to reach the 2,000-yard career rushing mark in program history (19 games).
- » Appeared in 12 games (four starts) as a freshman for the Badgers, finishing the season ranked third in Big Ten with 1,268 rushing yards Became one of only four freshman in program history to rush for 1,000 yards.

| | | BRA | VELON 1 | ALLEN'S | COLLEGE | RUSHING | G/RECEI | VING S | TATISTIC | S | | | |
|--------|-----------|-----|---------|---------|---------|---------|---------|--------|----------|------|--------|----|----|
| | | | | | RUS | SHING | | | | REC | EIVING | | |
| DATE | TEAM | GP | GS | NO. | YDS. | AVG. | LG | TD | NO. | YDS. | AVG. | LG | TD |
| 2021 | Wisconsin | 12 | 4 | 186 | 1,268 | 6.8 | 71 | 12 | 8 | 39 | 4.9 | 16 | 0 |
| 2022 | Wisconsin | 12 | 12 | 230 | 1,242 | 5.4 | 96 | 11 | 13 | 104 | 8.0 | 39 | 0 |
| 2023 | Wisconsin | 13 | 10 | 181 | 984 | 5.4 | 52 | 12 | 28 | 132 | 4.7 | 24 | 0 |
| TOTALS | | 37 | 26 | 597 | 3,494 | 5.9 | 96 | 35 | 49 | 275 | 5.6 | 39 | 0 |



13/5

TAKEOFF

- » Second-year linebacker who was selected by the New York Jets in the sixth round of the 2023 NFL Draft.
- Has appeared in four career games, primarily on special teams.
- » Pronounced: zai-her

FLIGHT PATH

2023 • Jets • GP|GS|DNP|IA: 4|0|0|10

Appeared in four games on special teams, part of a unit that finished first in the NFL in opponent yards per kick return allowed (15.4).

OFF THE FIELD

OFF THE FIELD

AAPI HERITAGE MONTH: Earlier this year, Barnes participated in the NFL'S AAIP Sports Symposium as part of Asian American Pacific Islanders Heritage Month (May) and to share more about his heritage • Barnes participated in the defying expectations panel, along with other professional athletes with similar backgrounds.

| | | | ZAIRE | BA | R۱ | I-{ | S' NE | L RE | GUL | AR S | SEAS | ON | DEFE | NSI | VE | STA | TIS | TIC | S | | | | | | | | |
|--------|------|---|-------|----|----|-----|-------|------|-----|------|------|----|------|----------|----|-----|-----|----------|---|---|---|---|---|---|---|---|---|
| DATE | | | | | | | | | | | | | | | | MIS | C | | | | | | | | | | |
| | | | | NU | | | שוי | 10 | | | | | | <u>ა</u> | A | | 111 | <u> </u> | Α | | | | | | | | |
| 2023 | Jets | 4 | 0 | 0 | 0 | 0 | 0 | 0 | 0.0 | 0.0 | 0 | 0 | 0 | 0 | 0 | 0 | 0 | 0 | 0 | 0 | 0 | 0 | 0 | 0 | 0 | 0 | 0 |
| NFL TO | TALS | 4 | 0 | 0 | 0 | 0 | 0 | 0 | 0.0 | 0.0 | 0 | 0 | 0 | 0 | 0 | 0 | 0 | 0 | 0 | 0 | 0 | 0 | 0 | 0 | 0 | 0 | 0 |



1315

TAKEOFF

» Rookie cornerback who signed with the Jets as an undrafted free agent (2024).

BEFORE THE NFL

- Played six years at the collegiate level, beginning at Northwestern State in 2018 prior to transferring to Georgia Southern in 2023.
 Appeared in 42 games (24 starts) at the collegiate level, recording 10 interceptions, 27 passes defended, four forced fumbles, and 115
- » In his first and only season at Georgia Southern (2023), Barholomew appeared in 13 games (five starts), recording 38 tackles, 2.5 for loss, 14 passes defensed, and an interception.

| | | SHE | MAR | BA | КП | 101 | .0M | EW'S | 3 CO | | GE D | 111 | NSIV | E S | ΙA | 181 | | S | | | | | | | | |
|--------|------------------|-----|-----|-----|----|----------|-----|--------------|------|-----|------|----------------|--------------|-----|-----------|-----|-----|------------|-----------|-----|----|----|-----|------|------|-----|
| DATE | TEAM | GP | Ce | ΤV | S | Α | TAC | CKLES Yds | SK | YDS | OBH | NO NO | ITERO YDS | | ONS TD | PD | FF | O. F FR | UMB TD | YDS | TK | - | A F | F FF | | isc |
| DATE | | GP | GS | TK | | <u> </u> | | | | | | | | LG | | | ••• | | | TD9 | | ч- | | | _ | 7 |
| 2018 | Northwestern St. | 7 | 3 | 15 | 10 | 5 | 1.0 | 1.0 | 1.0 | 1.0 | 0 | 2 | 19 | 19 | 0 | 3 | 0 | 0 | 0 | 0 | 0 | 0 | 0 | 0 0 | 0 (|) |
| 2019 | Northwestern St. | 9 | 6 | 30 | 26 | 4 | 2.0 | 6.0 | 0.0 | 0.0 | 0 | 4 | 96 | 96 | 1 | 4 | 1 | - 1 | 0 | 0 | 0 | 0 | 0 | 0 (|) 0 |) |
| 2020 | Northwestern St. | 3 | 1 | 3 | 1 | 2 | 0.0 | 0.0 | 0.0 | 0.0 | 0 | 1 | 0 | 0 | 0 | 0 | 0 | 0 | 0 | 0 | 0 | 0 | 0 | 0 (| 0 (0 |) |
| 2021 | Northwestern St. | 9 | 8 | 29 | 20 | 9 | 1.0 | 4.0 | 0.0 | 0.0 | 0 | 2 | 0 | 0 | 0 | 6 | 1 | 1 | 0 | 0 | 0 | 0 | 0 | 0 (| 0 (|) |
| 2022 | Northwestern St. | 1 | 1 | 0 | 0 | 0 | 0.0 | 0.0 | 0.0 | 0.0 | 0 | 0 | 0 | 0 | 0 | 0 | 0 | 0 | 0 | 0 | 0 | 0 | 0 | 0 (| 0 (|) |
| 2023 | Ga. Southern | 13 | 5 | 38 | 29 | 9 | 2.5 | 6.0 | 0.0 | 0.0 | 0 | 1 | 0 | 0 | 0 | 14 | 2 | 0 | 0 | 0 | 0 | 0 | 0 | 0 (| 0 (|) |
| TOTALS | | 42 | 24 | 115 | 86 | 29 | 6.5 | 17.0 | 1.0 | 1.0 | 0 | 10 | 115 | 96 | 1 | 27 | 4 | 2 | 0 | 0 | 0 | 0 | 0 | 0 (| 0 (| |



TAKEOFF

- TAKEOFF

 » Second-year cornerback who was selected by the New York Jets in the sixth round of the 2023 NFL Draft.

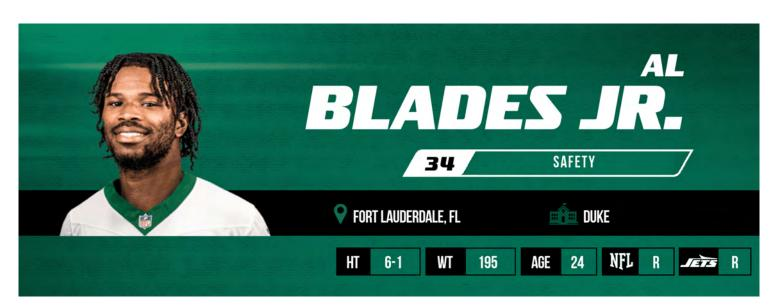
 » In eight games with the Jets (2023-present), recorded two special teams tackles.
- » Pronounced: JAR-rick

FLIGHT PATH

2023 • Jets • GP|GS|DNP|IA: 8|0|0|4

Made his NFL debut Week 11 at BUF • Appeared in eight games, recording two special teams tackles.

| | JARRIC | K BERI | NAR | D-(| CO | NVE | RSE' | S NI | L RI | GUL | AR : | SEAS | ON | DE | FEN | SIV | E ST | ΑT | ISTIC | S | | | | | | |
|------------|--|--------|-----|-----|----|-----|------|------|------|-----|------|------|----|----|-----|-----|------|----|-------|----|---|---|----|----|---|---|
| | TACKLES INTERCEPTIONS O. FUMB ST GP GS TK S A TFL YDS SK YDS OBH NO YDS LG TD PD FF FR TD YDS TK S A FF | | | | | | | | | | | | | | | | MI | SC | | | | | | | | |
| DATE TEAM | I GP | GS | TK | S | Α | TFL | YDS | SK | YDS | QBH | ИО | YDS | LG | TD | PD | FF | FR | TD | YDS | TK | S | A | FF | FR | S | |
| 2023 Jets | 8 | 0 | 0 | 0 | 0 | 0 | 0 | 0.0 | 0.0 | 0 | 0 | 0 | 0 | 0 | 0 | 0 | 0 | 0 | 0 | 2 | 1 | 1 | 0 | 0 | 0 | 0 |
| NFL TOTALS | 8 | 0.0 | 0 | 0 | 0 | 0 | 0 | 0 | 0 | 0 | 0 | 0 | 2 | 1 | 1 | 0 | 0 | 0 | 0 | | | | | | | |



1315

TAKEOFF

» Rookie safety who signed with the Jets as an undrafted free agent (2024).

BEFORE THE NFL

- Lettered five years at the University of Miami (2018-22) and one season at Duke (2023).
 Played in 61 career games (26 starts), registering 140 tackles (88 solo), 2.0 tackles for loss, four interceptions, 24 passes defended, three QB pressures, and one blocked punt.
- Appeared in 13 games (11 starts) in 2023 with the Blue Devils, compiling 47 tackles (28 solo), 0.5 tackles for loss, two QB pressures and a team-leading 10 passes defensed Honorable mention All-ACC selection and Academic All-ACC honoree in 2023.
 Played in 48 games (15 starts) at Miami, registering 93 tackles, 1.5 tackels for loss, four interceptions, 14 passes defensed, and one
- blocked punt.

| | | | AL E | BLA | DE | S JF | R.'S | COL | LEG | E DE | FEN | SIV | E STA | TIS | TI(| CS | | | | | | | | | | | |
|--------|------------|----|------|-----|----|------|------|------|-----|------|-----|-----|-------|------|-----|----|----|------|-----|-----|----|---|----|----|----|------|---|
| | | | | | | | TAC | KLES | | | | II | TERCE | 2110 | ONS | 3 | | 0. F | UME | } | | | ST | | | MISO | è |
| DATE | TEAM | GP | GS | TK | S | Α | TFL | YDS | SK | YDS | QBH | NO | YDS I | _G ˈ | TD | PD | FF | FR | TD | YDS | TK | S | A | FF | FR | S | Α |
| 2018 | Miami (FL) | 13 | 0 | 13 | 9 | 4 | 1.0 | 1.0 | 0.0 | 0.0 | 0 | 0 | 0 | 0 | 0 | 0 | 0 | 0 | 0 | 0 | 0 | 0 | 0 | 0 | 0 | 0 | 0 |
| 2019 | Miami (FL) | 13 | 7 | 36 | 22 | 14 | 0.0 | 0.0 | 0.0 | 0.0 | 1 | 2 | 7 | 7 | 0 | 6 | 0 | 0 | 0 | 0 | 0 | 0 | 0 | 0 | 0 | 0 | 0 |
| 2020 | Miami (FL) | 8 | 7 | 29 | 19 | 10 | 0.0 | 0.0 | 0.0 | 0.0 | 0 | 2 | 0 | 0 | 0 | 7 | 0 | 0 | 0 | 0 | 0 | 0 | 0 | 0 | 0 | 0 | 0 |
| 2021 | Miami (FL) | 3 | 0 | 4 | 1 | 3 | 0.5 | 2.0 | 0.0 | 0.0 | 0 | 0 | 0 | 0 | 0 | 0 | 0 | 0 | 0 | 0 | 0 | 0 | 0 | 0 | 0 | 0 | 0 |
| 2022 | Miami (FL) | 11 | 1 | 11 | 9 | 2 | 0.0 | 0.0 | 0.0 | 0.0 | 0 | 0 | 0 | 0 | 0 | 1 | 0 | 0 | 0 | 0 | 0 | 0 | 0 | 0 | 0 | 0 | 0 |
| 2023 | Duke | 13 | 11 | 47 | 28 | 19 | 0.5 | 1.0 | 0.0 | 0.0 | 2 | 0 | 0 | 0 | 0 | 10 | 0 | 0 | 0 | 0 | 0 | 0 | 0 | 0 | 0 | 0 | 0 |
| TOTALS | | 61 | 26 | 140 | 88 | 52 | 2.0 | 4.0 | 0.0 | 0.0 | 3 | 4 | 7 | 7 | 0 | 24 | 0 | 0 | 0 | 0 | 0 | 0 | 0 | 0 | 0 | 0 | 0 |



13/5

TAKEOFF

- » Second-year wide receiver who signed with the New York Jets as an undrafted free agent (2023).
- In seven career games (five starts) with the Jets (2023-present), recorded 56 yards and one touchdown on five receptions.
- » Made his NFL debut Week Eight at NYG (2023).

FLIGHT PATH

2023 • Jets • GP|GS|DNP|IA: 7|5|0|9

Made his NFL debut Week Eight at NYG, appearing on offense and special teams • Made his first career start Week 12 vs. MIA • Recorded his first career touchdown Week 16 vs. WAS • On the season, recorded 56 yards and one touchdown on five receptions.

| | | JASON I | BROWN | LEE'S NF | L REGUL <i>e</i> | AR SEASO | N RUSH | ING/RE | CEIVING S | TATISTIC | S | | | | |
|--------|------|---------|--|----------|------------------|----------|--------|--------|-----------|----------|-----|---|---|--|--|
| | | | RECEIVING RUSHING GP GS NO. YDS. AVG. LG TD NO. YDS. AVG. LG TI | | | | | | | | | | | | |
| DATE | TEAM | | | | | | TD | | | | | | | | |
| 2023 | Jets | 7 | 5 | 5 | 56 | 11.2 | 24 | 1 | 0 | 0 | 0.0 | 0 | 0 | | |
| NFL TO | TALS | 7 | 5 | 5 | 56 | 11.2 | 24 | 1 | 0 | 0 | 0.0 | 0 | 0 | | |

2023 GAME-BY-GAME REGULAR-SEASON STATISTICS (JETS)

| | | | | REC | EIVING | | | | RÙS | SHING | | | | |
|---------|-------------|-----|-----|------|--------|----|----------|------|------|-------|----|----|------|--------|
| DATE | OPPONENT | P/S | NO. | YDS. | AVG. | LG | TD | NO. | YDS. | AVG. | LG | TD | W/L | SCORE |
| 09/11 | Bills | | | | | ON | INACTIVE | LIST | | | | | W | 22-16+ |
| 09/17 | at Cowboys | | | | | ON | INACTIVE | LIST | | | | | L | 10-30 |
| 09/24 | Patriots | | | | | ON | INACTIVE | LIST | | | | | L | 10-15 |
| 10/01 | Chiefs | | | | | ON | INACTIVE | LIST | | | | | L | 20-23 |
| 10/08 | at Broncos | | | | | ON | INACTIVE | LIST | | | | | W | 31-21 |
| 10/15 | Eagles | | | | | ON | INACTIVE | LIST | | | | | W | 20-14 |
| 10/29 | at Giants | Р | 0 | 0 | 0.0 | 0 | 0 | 0 | 0 | 0.0 | 0 | 0 | W | 13-10+ |
| 11/06 | Chargers | | | | | ON | INACTIVE | LIST | | | | | L | 6-27 |
| 11/12 | at Raiders | | | | | ON | INACTIVE | LIST | | | | | L | 12-16 |
| 11/19 | at Bills | Р | 0 | 0 | 0.0 | 0 | 0 | 0 | 0 | 0.0 | 0 | 0 | L | 6-32 |
| 11/24 | Dolphins | S | 2 | 20 | 10.0 | 12 | 0 | 0 | 0 | 0.0 | 0 | 0 | L | 13-34 |
| 12/03 | Falcons | S | 0 | 0 | 0.0 | 0 | 0 | 0 | 0 | 0.0 | 0 | 0 | L | 8-13 |
| 12/10 | Texans | | | | | | INACTIVE | | | | | | W | 30-6 |
| 12/17 | at Dolphins | | | | | ON | INACTIVE | LIST | | | | | L | 0-30 |
| 12/24 | Commanders | S | 1 | 8 | 8.0 | 8t | 1 | 0 | 0 | 0.0 | 0 | 0 | W | 30-28 |
| 12/28 | at Browns | S | 2 | 28 | 14.0 | 24 | 0 | 0 | 0 | 0.0 | 0 | 0 | L | 20-37 |
| 01/07 | at Patriots | S | 0 | 0 | 0.0 | 0 | 0 | 0 | 0 | 0.0 | 0 | 0 | W | 17-3 |
| 2023 TO | DTALS | 7-5 | 5 | 56 | 11.2 | 24 | 1 | 0 | 0 | 0.0 | 0 | 0 | 7-10 | |

+ - Overtime



IETS

TAKEOFF

- » Fourth-year cornerback who was selected by the New York Jets in the fifth round of the 2021 NFL Draft.
- » In 47 career games (20 starts) with the Jets (2021-present), has registered 183 tackles, eight tackles for loss, three quarterback hits, 15 QB Pressures, 23 passes defensed, one forced fumble, two fumble recoveries, and two interceptions Added two tackles on special teams.

2023 • Jets

FLIGHT PATH

2023 • Jets • GP|GS|DNP|IA: 15|7|0|0

Appeared in 15 games (seven starts) • On the season, recorded 47 tackles, one forced fumble, five QB pressures, and nine passes defensed • Career high three passes defensed Week 16 vs. WAS • Posted career bests in receiving yards allowed (344), targets (63), passer rating allowed (76.4), and completion percentage allowed (55.6%), while only allowing one touchdown.

2022 • Jets • 17|6|0|0

Appeared in 17 games (six starts) as part of a defense that finished fourth in total defense, allowing 4.8 yards per play, the second-best total in the NFL, and a secondary that held opposing QBs to an 80.5 rating (second best) and a 62.4% completion percentage (ninth) • Registered 62 tackles, three tackles for loss, nine passes defensed and two interceptions • The only nickel corner in the League with multiple tackles for loss and interceptions • Since 2021, he is ranked fifth in tackles (26) on run plays when lined up in the slot, two being tackles for loss • Added one tackle on special teams.

2021 • Jets • 15|7|0|2

Appeared in 15 games (seven starts) • Registered 71 tackles, including four tackles for loss, two quarterback hits, seven quarterback pressures, four passes defensed, and two fumble recoveries • One of three rookies with four+ passes defensed and four+ tackles for loss, one of just four Jets rookies to do so since 2000 • Added one tackle on special teams.

JE1157

OFF THE FIELD

Inches against ALS: Ran a campaign leading up to his Pro Day named, "Michael Carter II's Inches Against ALS," in an effort to raise money for the ALS Association North Carolina Chapter, in memory of his grandmother who passed away from ALS.

"I have a tattoo in my grandmother's memory, and she continues to be a huge inspiration to me. She taught me to believe that when things are going bad in life, it won't last forever. She continues to inspire me to always remember my 'why.' She taught me that even if you are going through a tough time in life, you must remain optimistic."

JETS.

OF NOTE

Devil in a Blue Jersey: A former team captain at Duke, Carter II registered 135 tackles, 1.5 sacks, four interceptions, 28 passes defensed, one forced fumble, and one fumble recovery in 46 games (36 starts) over four seasons • A Third Team All-ACC honoree as a senior after he registered two interceptions and a team high 10 passes defensed.

STATS PACK

AMONG SLOT CORNERS: Among the 20 slot corners with 300+ coverage snaps in 2023, Michael Carter II ranked in the top five as the nearest defender in a majority of categories including: receptions, receiving yards and touchdowns allowed, as well as passer rating, completion percentage and separation allowed. All while being targeted over 19% (fifth among slot corners) with an average air yard per target of 8.83 yards (third among slot corners).

| MICHAEL CARTER II NUM | BERS & RANKS SLOT CORNERS | |
|-----------------------|-----------------------------|-------|
| Stat | No. | Rank |
| Receptions Allowed | 35 | 4th |
| Rec. Yards Allowed | 344 | 3rd |
| TDs Allowed | 1 | t-3rd |
| Passer Rating Allowed | 76.4 | 4th |
| Comp. Pct. Allowed | 55.6% | 3rd |
| Seperation Allowed | 2.9 | 1st |

(2023 season; according to Next Gen Stats)

STREAK: Entering the League as a fifth-round pick in 2021, Carter II has recorded at least five passes defensed in each of his first three seasons. He joins Taron Johnson as the only two slot corners with five+ PDs in each of the last three years.

| | | FIVE+ PDS STREAKS | SINCE 2021 | | |
|-----|------------------|-------------------|------------|--------|-----|
| Rk | Player | Tm | Start | End | No. |
| 1t. | Michael Carter | Jets | 2021 | Active | 3 |
| 1t. | Taron Johnson | BUF | 2021 | Active | 3 |
| 3t. | Dee Alford | ATL | 2022 | Active | 2 |
| 3t. | Mike Hilton | CIN | 2022 | Active | 2 |
| 3t. | L' Jarius Sneed | KC | 2021 | 2022 | 2 |
| 3t. | Chandon Sullivan | PIT | 2022 | Active | 2 |


(when lined up in the slot; according to Tru Media)

| | | | MIC | HAEL | CA | RH | ? | S NF | L RI | EGU | LAR | SEAS | SON | DEF | ENS | SIVE | ST | ATI | ISTI | CS | | | | | | | | |
|--------|------|---|-----|------|-----|-----|----|------|------|-----|-----|------|-----|-------|-----|------|----|-----|------|-----|-----|----|---|----|----|----|-----|---|
| | | | | | | | | TAC | KLES | | | | | NTERC | ЕРТ | ONS | | | 0. F | UMB | } | | | ST | | | MIS | C |
| DATE | TEAM | (| ЗP | GS | TK | S | Α | TFL | YDS | SK | YDS | QBH | NO | YDS | LG | TD | PD | FF | FR | TD | YDS | TK | S | A | FF | FR | S | Α |
| 2021 | Jets | | 15 | 7 | 71 | 44 | 27 | 4 | 12 | 1.0 | 5.0 | 2 | 0 | 0 | 0 | 0 | 5 | 0 | 2 | 0 | 0 | 1 | 1 | 0 | 0 | 0 | 0 | 0 |
| 2022 | Jets | | 17 | 6 | 62 | 49 | 13 | 3 | 4 | 0.0 | 0.0 | 0 | 2 | 0 | 0 | 0 | 9 | 0 | 0 | 0 | 0 | 1 | 1 | 0 | 0 | 0 | 0 | 0 |
| 2023 | Jets | | 15 | 7 | 50 | 37 | 13 | 1 | 0 | 0.0 | 0.0 | 1 | 0 | 0 | 0 | 0 | 9 | 1 | 0 | 0 | 0 | 0 | 0 | 0 | 0 | 0 | 0 | 0 |
| NFL TO | TALS | | 47 | 20 | 183 | 130 | 53 | 8 | 16 | 1.0 | 5.0 | 3 | 2 | 0 | 0 | 0 | 23 | 1 | 2 | 0 | 0 | 2 | 2 | 0 | 0 | 0 | 0 | 0 |

2023 GAME-BY-GAME REGULAR-SEASON STATISTICS (JETS)

| | | | | | | TA | CKLES | S | | | IN | TERCE | РΤ | ONS | | | 0. Fl | JMB | | | | ST | | | MIS | C | | |
|---------|-------------|------|----|----|----|-----|-------|-----|-----|-----|----|--------|-----|-------|----|----|-------|-----|-----|----|---|----|----|----|-----|---|------|--------|
| DATE | OPPONENT | P/S | TK | S | A | SK | YDS | TFL | YDS | QBH | NO | YDS | LG | TD | PD | FF | FR | TD | YDS | TK | S | Α | FF | FR | S | Α | W/L | SCORE |
| 09/11 | Bills | Р | 5 | 3 | 2 | 0.0 | 0.0 | 0 | 0 | 0 | 0 | 0 | 0 | 0 | 0 | 0 | 0 | 0 | 0 | 0 | 0 | 0 | 0 | 0 | 0 | 0 | W | 22-16+ |
| 09/17 | at Cowboys | S | 3 | 3 | 0 | 0.0 | 0.0 | 0 | 0 | 0 | 0 | 0 | 0 | 0 | 0 | 0 | 0 | 0 | 0 | 0 | 0 | 0 | 0 | 0 | 0 | 0 | L | 10-30 |
| 09/24 | Patriots | Р | 3 | 3 | 0 | 0.0 | 0.0 | 0 | 0 | 0 | 0 | 0 | 0 | 0 | 1 | 0 | 0 | 0 | 0 | 0 | 0 | 0 | 0 | 0 | 0 | 0 | L | 10-15 |
| 10/01 | Chiefs | S | 4 | 2 | 2 | 0.0 | 0.0 | 0 | 0 | 0 | 0 | 0 | 0 | 0 | 0 | 0 | 0 | 0 | 0 | 0 | 0 | 0 | 0 | 0 | 0 | 0 | L | 20-23 |
| 10/08 | at Broncos | S | 4 | 1 | 3 | 0.0 | 0.0 | 0 | 0 | 0 | 0 | 0 | 0 | 0 | 1 | 0 | 0 | 0 | 0 | 0 | 0 | 0 | 0 | 0 | 0 | 0 | W | 31-21 |
| 10/15 | Eagles | S | 5 | 5 | 0 | 0.0 | 0.0 | 0 | 0 | 0 | 0 | 0 | 0 | 0 | 0 | 0 | 0 | 0 | 0 | 0 | 0 | 0 | 0 | 0 | 0 | 0 | W | 20-14 |
| 10/29 | at Giants | Р | 3 | 2 | 1 | 0.0 | 0.0 | 0 | 0 | 0 | 0 | 0 | 0 | 0 | 0 | 0 | 0 | 0 | 0 | 0 | 0 | 0 | 0 | 0 | 0 | 0 | W | 13-10+ |
| 11/06 | Chargers | Р | 5 | 3 | 2 | 0.0 | 0.0 | 0 | 0 | 0 | 0 | 0 | 0 | 0 | 0 | 0 | 0 | 0 | 0 | 0 | 0 | 0 | 0 | 0 | 0 | 0 | L | 6-27 |
| 11/12 | at Raiders | Р | 4 | 3 | 1 | 0.0 | 0.0 | 0 | 0 | 0 | 0 | 0 | 0 | 0 | 0 | 1 | 0 | 0 | 0 | 0 | 0 | 0 | 0 | 0 | 0 | 0 | L | 12-16 |
| 11/19 | at Bills | | | | | | | | | | (| ON INA | CTI | VE LI | ST | | | | · | | | | | Ċ | | | L | 6-32 |
| 11/24 | Dolphins | | | | | | | | | | | IN. | ACT | IVE | | | | | | | | | | | | | L | 13-34 |
| 12/03 | Falcons | Р | 2 | 2 | 0 | 0.0 | 0.0 | 0 | 0 | 0 | 0 | 0 | 0 | 0 | 1 | 0 | 0 | 0 | 0 | 0 | 0 | 0 | 0 | 0 | 0 | 0 | L | 8-13 |
| 12/10 | Texans | S | 1 | 0 | 1 | 0.0 | 0.0 | 0 | 0 | 0 | 0 | 0 | 0 | 0 | 1 | 0 | 0 | 0 | 0 | 0 | 0 | 0 | 0 | 0 | 0 | 0 | W | 30-6 |
| 12/17 | at Dolphins | Р | 5 | 5 | 0 | 0.0 | 0.0 | 1 | 0 | 0 | 0 | 0 | 0 | 0 | 0 | 0 | 0 | 0 | 0 | 0 | 0 | 0 | 0 | 0 | 0 | 0 | L | 0-30 |
| 12/24 | Commanders | S | 2 | 2 | 0 | 0.0 | 0.0 | 0 | 0 | 0 | 0 | 0 | 0 | 0 | 3 | 0 | 0 | 0 | 0 | 0 | 0 | 0 | 0 | 0 | 0 | 0 | W | 30-28 |
| 12/28 | at Browns | S | 1 | 1 | 0 | 0.0 | 0.0 | 0 | 0 | 0 | 0 | 0 | 0 | 0 | 0 | 0 | 0 | 0 | 0 | 0 | 0 | 0 | 0 | 0 | 0 | 0 | L | 20-37 |
| 01/07 | at Patriots | Р | 3 | 2 | 1 | 0.0 | 0.0 | 0 | 0 | 1 | 0 | 0 | 0 | 0 | 2 | 0 | 0 | 0 | 0 | 0 | 0 | 0 | 0 | 0 | 0 | 0 | W | 17-3 |
| 2023 TO | DTALS | 15-7 | 50 | 37 | 13 | 0.0 | 0.0 | 1 | 0 | 1 | 0 | 0 | 0 | 0 | 9 | 1 | 0 | 0 | 0 | 0 | 0 | 0 | 0 | 0 | 0 | 0 | 7-10 | |

+ - Overtime



IETS

TAKEOFF

- » Second-year wide receiver who signed with the New York Jets as an undrafted free agent (2022).
- » In 12 career games with the Jets (2022-present), recorded seven special teams tackles.
- >> Spent time on the practice squad with the Jets (2022).

2023 • Jets •

FLIGHT PATH

2023 • Jets • GP|GS|DNP|IA:12|0|0|2

Made his NFL debut Week Five at DEN • Appeared in 12 games • Recorded seven special teams tackles.

2022 • Jets

Spent the season on the practice squad.

IETS.

OF NOTE

TRANSFER: As he seeks to become the first player from Indiana (PA) to play in the NFL since 2008, finished with 39 receptions for 792 yards and 12 touchdowns in his lone season on the field for the Crimson Hawks, the fifth-most single-season TDs in school history ● Prior to IUP, spent three seasons at Penn State, catching three passes for 110 yards while playing the majority of the time on special teams ● His first reception for the Nittany Lions was an 80-yard touchdown in a comeback win.

SOUTH JERSEY SELECTION: A two-year captain at Paul VI (NJ) HS, he was named First Team all-conference and All-South Jersey as a senior after totaling 774 yards and 12 total touchdowns • Totaled 940 total yards and 14 total touchdowns as a junior.

| | | IRVII | N CHARL | .ES' NFL | REGULAR | SEASON | RUSHIN | G/RECE | IVING STA | ATISTICS | | | | | |
|--------|------|-------|---------|----------|---------|--------|--------|--------|-----------|--|------|----|----|--|--|
| | | | | | REC | EIVING | | | | RUSHING YDS. AVG. LG TD 0 0.0 0 0 0 0.0 0 0 | | | | | |
| DATE | TEAM | GP | GS | NO. | YDS. | AVG. | LG | TD | NO. | YDS. | AVG. | LG | TD | | |
| 2022 | Jets | 0 | 0 | 0 | 0 | 0.0 | 0 | 0 | 0 | 0 | 0.0 | 0 | 0 | | |
| 2023 | Jets | 12 | 0 | 0 | 0 | 0.0 | 0 | 0 | 0 | 0 | 0.0 | 0 | 0 | | |
| MEL TO | TALC | 19 | n | n | n | 0.0 | n | n | Π | Π | 0.0 | n | Λ | | |

| | | | IRVIN | CH | AR | Ę | S' NE | L RI | GU | LAR | SEAS | ON | DEF | ENS | VE | STA | ATIS | STIC | S | | | | | | | | |
|--------|------|----|-------|----|----|---|-------|------|-----|-----|------|----|-------|-----|-----|-----|------|------|-----|-----|----|---|----|----|----|-----|----|
| | | | | | | | 1/2 | CKLE | S | | | | NTERO | ΗРП | ONS | | | 0. F | UMB | } | | | ST | | | MIS | 3C |
| DATE | TEAM | GP | GS | TK | S | A | TFL | YDS | SK | YDS | QBH | ИО | YDS | LG | TD | PD | FF | FR | TD | YDS | TK | S | A | FF | FR | S | Α |
| 2022 | Jets | 0 | 0 | 0 | 0 | 0 | 0 | 0 | 0.0 | 0.0 | 0 | 0 | 0 | 0 | 0 | 0 | 0 | 0 | 0 | 0 | 0 | 0 | 0 | 0 | 0 | 0 | 0 |
| 2023 | Jets | 12 | 0 | 0 | 0 | 0 | 0 | 0 | 0.0 | 0.0 | 0 | 0 | 0 | 0 | 0 | 0 | 0 | 0 | 0 | 0 | 7 | 6 | 1 | 0 | 0 | 0 | 0 |
| NFL TO | TALS | 12 | 0 | 0 | 0 | 0 | 0 | 0 | 0.0 | 0.0 | 0 | 0 | 0 | 0 | 0 | 0 | 0 | 0 | 0 | 0 | 7 | 6 | 1 | 0 | 0 | 0 | 0 |



JETS.

TAKEOFF

» Rookie linebacker who signed with the Jets as an undrafted free agent (2024).

1515

BEFORE THE NFL

- » Four-year standout at Army West Point where he appeared in 40 games, recording 119 tackles (51 solos), 10.5 tackles for loss, two sacks, three passes defensed, and two fumble recoveries.
- » As a senior captain (2023), started all 12 games he appeared in, registering 5.5 sacks, a career-best, one forced fumble, one fumble recovery, and 56 tackles, including 5.5 TFLs, a career-high.
- » As a junior (2022), he played and started at outside linebacker in all 12 games, totaling 56 tackles (20 solo), 4.5 tackles for loss, two passes defensed, and a fumble recovery.
- » Played in 12 games, recording four tackles and a pass defensed as a sophomore (2021).
- » Appeared in four games as a freshman (2020).

IFT 5

OFF THE FIELD

» A Ringwood, NJ native who grew up 45 minutes from the Jets training facility, he attended St. Joseph Regional HS (Montvale, NJ) where he recorded more than 50 pass breakups at cornerback, two forced fumbles, and seven interceptions.

| | | | JIM | MY | CI | ARL | 8'0. | COLI | EG | E DE | FENS | IVE | STA | TIS | TIC | S | | | | | | | | | | |
|--------|-----------------|----|-----|-----|----|-----|------|------|-----|------|------|-----|------|-----|-----|----|----|------|-----|-----|----|---|-----|------|-----|-----|
| | | | | | | | TAC | KLES | | | | ΙN | TERC | 121 | ONS | | | 0. F | UMB | | | { | ST. | | M | ISC |
| DATE | TEAM | GP | GS | TK | S | Α | TFL | YDS | SK | YDS | QBH | NO | YDS | LG | TD | PD | FF | FR | TD | YDS | TK | S | A | FF F | R 8 | S A |
| 2020 | Army West Point | 4 | 0 | 3 | 2 | 1 | 0.0 | 0.0 | 0.0 | 0.0 | 0 | 0 | 0 | 0 | 0 | 0 | 0 | 0 | 0 | 0 | 0 | 0 | 0 | 0 | 0 (| 0 0 |
| 2021 | Army West Point | 12 | 0 | 4 | 1 | 3 | 0.5 | 1.0 | 0.0 | 0.0 | 0 | 0 | 0 | 0 | 0 | 1 | 0 | 0 | 0 | 0 | 0 | 0 | 0 | 0 | 0 (| 0 (|
| 2022 | Army West Point | 12 | 12 | 56 | 20 | 36 | 4.5 | 8.0 | 0.0 | 0.0 | 2 | 0 | 0 | 0 | 0 | 2 | 1 | 1 | 0 | 0 | 0 | 0 | 0 | 0 | 0 (| 0 (|
| 2023 | Army West Point | 12 | 12 | 56 | 28 | 28 | 5.5 | 22.0 | 2.0 | 9.0 | 2 | 0 | 0 | 0 | 0 | 0 | 1 | 1 | 0 | 0 | 0 | 0 | 0 | 0 | 0 (| 0 (|
| TOTALS | - | 40 | 24 | 119 | 51 | 68 | 10.5 | 31.0 | 2.0 | 9.0 | 4 | 0 | 0 | 0 | 0 | 3 | 2 | 2 | 0 | 0 | 0 | 0 | 0 | 0 | 0 (| 0 0 |



FIS

TAKEOFF

- **»** Eighth-year safety who entered the NFL as a sixth-round selection by BLT (2017).
- » Acquired by the New York Jets via trade in the offseason (2023) Spent the 2023 season on reserve/injured after suffering an injury prior to the start of training camp.
- » In 96 (of a possible 98) career games (63 starts), all with BLT (2017-22), has registered 360 tackles, 3.5 sacks, eight tackles for loss, eight quarterback hits, 29 QB pressures, five interceptions including one returned 17 yards for a touchdown, 32 passes defensed, five forced fumbles, and four fumble recoveries including one returned 65 yards for a touchdown Added 16 tackles on special teams.
- » Has appeared in five career postseason games (four starts), all with BLT, and registered 12 tackles, a tackle for loss, and a QB pressure.
- » Has missed two games in his NFL career inactive once in his rookie season (2017) and reserve/COVID (2021).

2023 • Jets

FLIGHT PATH

Placed on reserve/injured after suffering a season-ending injury during OTAs.

2022 • BLT • GP|GS|DNP|IA: 17|17|0|0 • 1|1

Started all 17 games • Registered a single-season best 101 tackles, one of just 13 defensive backs with 100+ tackles that season • Added four QB pressures, four passes defensed, a forced fumble, and a fumble recovery • Started in the postseason contest and recorded three tackles.

2021 • BLT • 16|16|0|0

Started all 16 games he appeared in, missing one week on reserve/COVID, his first game missed since his rookie season (2017) • Registered 77 tackles, 1.0 sack, three tackles for loss, one quarterback hit, eight QB pressures, two interceptions, including one returned 17 yards for a touchdown, and a single-season high 12 passes defensed • Added three special teams tackles.

2020 • BLT • 16|16|0|0 • 2|2

Started all 16 games, the third-consecutive season he played every game • Registered 96 tackles, 1.5 sacks, three tackles for loss, four quarterback hits, 10 QB pressures, one interception, four passes defensed, two forced fumbles, and three fumble recoveries, including one returned 65 yards for a touchdown • Started both postseason contests and recorded seven tackles and a tackle for loss.

2019 • BLT • 16|12|0|0 • 1|1

Appeared in all 16 games (12 starts) for the second-consecutive season • Registered 68 tackles, 1.0 sack, two tackles for loss, three quarterback hits, five QB pressures, one interception (returned 12 yards), nine passes defensed, and two forced fumbles • Made his first postseason start and recorded two tackles and a QB pressure.

2018 • BLT • 16|2|0|0 • 1|0

Appeared in all 16 games (two starts) • Registered 13 tackles, an interception (returned five yards), one pass defensed, and two QB pressures on defense • Matched his single-season best with eight special teams tackles • Made his postseason debut but did not record any stats.

2017 • BLT • 15|0|0|1

Appeared in 15 games, primarily on special teams ● Registered five tackles, two passes defensed, and one QB pressure on defense and a single-season high eight tackles on special teams.

14/5

OFF THE FIELD

NEXT STEPS: An Academic All-ACC selection during his time at Virginia Tech, he graduated with a human development degree with a minor in sociology and following football, would like to pursue a career working to help guide and counsel troubled teens.

OF NOTE

TACKLING MACHINE: Finished his career at Virginia Tech with 292 tackles, including 195 in his final two seasons.

ALL-EVERYTHING: At King's Fork (Suffolk, VA) HS, named Second Team All-State as a senior (2012) and earned First Team All-Region, All-District, and All-Tidewater honors as a junior and senior • Selected as the Southeastern District Defensive Player of the Year both his junior and senior seasons, after he posted 57 tackles and four interceptions (three returned for TDs) as a senior and 58 tackles and five fumble recoveries as a junior, in addition to rushing for 788 yards and six touchdowns.

| | | | CHUC | K CL | ARK | 'S N | IFL F | REGL | JLA | R SE | ASOI | I DI | EFEN | SIVI | E ST | AT | ST | ICS | | | | | | | | |
|--------|--------|----|------|------|-----|------|-------|------|-----|------|------|------|-------|------|------|----|----|-------|-----|-----|----|----|---|------|----|------|
| | | | | | | | TAC | KLES | | | | | NTERO | EPTI | ONS | | | 0. Fl | UMB | | | S | 1 | | | MISC |
| DATE | TEAM | GP | GS | TK | S | A | TFL | YDS | SK | YDS | QBH | ОИ | YDS | LG | TD | PD | FF | FR | TD | YDS | TK | S | Α | FF I | FR | S A |
| 2017 | Ravens | 15 | 0 | 5 | 5 | 0 | 0 | 0 | 0.0 | 0.0 | 0 | 0 | 0 | 0 | 0 | 2 | 0 | 0 | 0 | 0 | 8 | 7 | 1 | 0 | 0 | 0 0 |
| 2018 | Ravens | 16 | 2 | 13 | 10 | 3 | 0 | 0 | 0.0 | 0.0 | 0 | 1 | 5 | 5 | 0 | 1 | 0 | 0 | 0 | 0 | 8 | 6 | 2 | 0 | 0 | 0 0 |
| 2019 | Ravens | 16 | 12 | 68 | 43 | 25 | 2 | 5 | 1.0 | 8.0 | 3 | 1 | 12 | 12 | 0 | 9 | 2 | 0 | 0 | 0 | 5 | 2 | 3 | 0 | 0 | 0 0 |
| 2020 | Ravens | 16 | 16 | 96 | 57 | 39 | 3 | 9 | 1.5 | 11.0 | 4 | 1 | 0 | 0 | 0 | 4 | 2 | 3 | 1 | 66 | 0 | 0 | 0 | 0 | 0 | 0 0 |
| 2021 | Ravens | 16 | 16 | 77 | 46 | 31 | 3 | 13 | 1.0 | 12.0 | 1 | 2 | 17 | 17t | 1 | 12 | 0 | 0 | 0 | 0 | 3 | 3 | 0 | 0 | 0 | 0 0 |
| 2022 | Ravens | 17 | 17 | 101 | 61 | 40 | 0 | 0 | 0.0 | 0.0 | 0 | 0 | 0 | 0 | 0 | 4 | 1 | 1 | 0 | -6 | 0 | 0 | 0 | 0 | 0 | 0 0 |
| 2023 | Jets | 0 | 0 | 0 | 0 | 0 | 0 | 0 | 0.0 | 0.0 | 0 | 0 | 0 | 0 | 0 | 0 | 0 | 0 | 0 | 0 | 0 | 0 | 0 | 0 | 0 | 0 0 |
| NFL TO | TALS | 96 | 63 | 360 | 222 | 138 | 8 | 27 | 3.5 | 31.0 | 8 | 5 | 34 | 17T | 1 | 32 | 5 | 4 | 1 | 60 | 24 | 18 | 6 | 0 | 0 | 0 0 |

| | | | CHL | JCK | CL | AR | RK'S | NFL | P08 | STSE | ASON | l DE | FENS | SIVE | ST | ATI | STI | CS | | | | | | | | | |
|--------|--------|----|-----|-----|----|----|------|------|-----|------|------|------|-------|------|-----|-----|-----|------|-----|-----|----|---|----|----|----|-----|------------|
| | | | | | | | T/ | CKLE | S | | | | NTERO | EPTI | ONS | | | 0. F | UMB | } | | | ST | | | MIS | s C |
| DATE | TEAM | GP | GS | TK | S | A | TFL | YDS | SK | YDS | QBH | NO | YDS | LG | TD | PD | FF | FR | TD | YDS | TK | S | A | FF | FR | S | Α |
| 2018 | Ravens | 1 | 0 | 0 | 0 | 0 | 0 | 0 | 0.0 | 0.0 | 0 | 0 | 0 | 0 | 0 | 0 | 0 | 0 | 0 | 0 | 0 | 0 | 0 | 0 | 0 | 0 | 0 |
| 2019 | Ravens | 1 | 1 | 2 | 1 | 1 | 0 | 0 | 0.0 | 0.0 | 0 | 0 | 0 | 0 | 0 | 0 | 0 | 0 | 0 | 0 | 0 | 0 | 0 | 0 | 0 | 0 | 0 |
| 2020 | Ravens | 2 | 2 | 7 | 4 | 3 | 1 | 0 | 0.0 | 0.0 | 0 | 0 | 0 | 0 | 0 | 0 | 0 | 0 | 0 | 0 | 0 | 0 | 0 | 0 | 0 | 0 | 0 |
| 2022 | Ravens | 1 | 1 | 3 | 3 | 0 | 0 | 0 | 0.0 | 0.0 | 0 | 0 | 0 | 0 | 0 | 0 | 0 | 0 | 0 | 0 | 0 | 0 | 0 | 0 | 0 | 0 | 0 |
| NFL TO | TALS | 5 | 4 | 12 | 8 | 4 | 1 | 0 | 0.0 | 0.0 | 0 | 0 | 0 | 0 | 0 | 0 | 0 | 0 | 0 | 0 | 0 | 0 | 0 | 0 | 0 | 0 | 0 |



7/47

TAKEOFF

- Third-year defensive lineman who was selected by the New York Jets in the fourth round of the 2022 NFL Draft.
- In 32 career games for the Jets (2022-present), has registered 60 tackles, 3.0 sacks, six tackles for loss, seven guarterback hits, one forced fumble, and 27 QB pressures • Added three tackles and a blocked punt on special teams.
- Pronounced: Michael

2023 • Jets • GP|GS|DNP|IA: 16|1|0|1

FLIGHT PATH

Appeared in 16 games (one start) • Registered 27 tackles, a 0.5 sack, 13 QB pressures, one quarterback hit, two tackles for loss, and one forced fumble • Made his first career start Week 15 at MIA.

2022 • Jets • 16|0|0|1

Appeared in 16 games as part of a defense that finished fourth in total defense, allowing 4.8 yards per play, the second-best total in the NFL, and a pass rush that produced a 30.6% pressure rate, seventh-best in the League • Registered 33 tackles, 2.5 sacks, six quarterback hits, 14 quarterback pressures, and four tackles for loss • Among all players drafted in the fourth-round or later of the 2022 NFL Draft, ranked in the top three in tackles, quarterback hits, sacks, and quarterback pressures • Blocked a punt (10/16), becoming one of three Jets rookies do so since 2000 and one of only four defensive linemen in the NFL in 2022 • Added three tackles on special teams, top five among all defensive ends • Blocked a punt, and along with teammate Jermaine Johnson, they each registered the first blocked punt by a Jets rookie since 2001 (Jamie Henderson).

OF NOTE

Six-year defensive lineman who began school at Cisco (TX) Junior College before enrolling at Texas A&M • In five seasons (redshirted his second season with an injury) with the Aggies, appeared in 39 games (25 starts) and totaled 93 tackles, 21 tackles for loss, 12.5 sacks, two passes defensed, one forced fumble, and one fumble recovery returned 24 yards for a touchdown • A team captain in his final season at A&M (2021), totaled single-season bests with 23 tackles, 12 sacks, 11 tackles for loss, and 13 quarterback hits, earning the team's Defensive MVP award for the second-consecutive season • Tied for fourth among 2022 Power Five edge defenders in quarterback hits (according to Pro Football Reference) • Initially enrolled at Cisco CC (2016) and registered 30 tackles, 8.5 for loss, and 2.5 sacks in six games before being named a four-star JuCo recruit and number 17 overall by ESPN.

| | | | MICHEA | L C | LEN | 101 | NS' N | IFL R | EGl | JLAR | SEA | SON | DEF | ENS | SIVE | ST | ΑTI | STI | CS | | | | | | | | |
|--------|------|----|--------|-----|-----|-----|-------|-------|-----|------|-----|-----|-------|------|------|----|-----|------|-----|-----|----|---|----|----|----|-----|----|
| | | | | | | | TA | CKLES | } | | | II | NTERC | EPTI | ONS | | | 0. F | UME | | | | ST | | | MIS | :C |
| DATE | TEAM | GP | GS | TK | S | Α | TFL | YDS | SK | YDS | QBH | NO | YDS | LG | TD | PD | FF | FR | TD | YDS | TK | S | Α | FF | FR | S | Α |
| 2022 | Jets | 16 | 0 | 33 | 20 | 13 | 4 | 10 | 2.5 | 9.0 | 6 | 0 | 0 | 0 | 0 | 0 | 0 | 0 | 0 | 0 | 3 | 2 | 1 | 0 | 0 | 0 | 0 |
| 2023 | Jets | 16 | 1 | 27 | 14 | 13 | 2 | 0 | 0.5 | 4.5 | 1 | 0 | 0 | 0 | 0 | 0 | 1 | 0 | 0 | 0 | 0 | 0 | 0 | 0 | 0 | 0 | 0 |
| NFL TO | TALS | 32 | 1 | 60 | 34 | 26 | 6 | 10 | 3.0 | 13.5 | 7 | 0 | 0 | 0 | 0 | 0 | 1 | 0 | 0 | 0 | 3 | 2 | 1 | 0 | 0 | 0 | 0 |

2023 GAME-BY-GAME REGULAR-SEASON STATISTICS (JETS)

| | | | | | | | | | / \\\\ | 11120 | | 111 0 | | | | | | | | ٠, | | | | | 20 | | |
|---------|-------------|------|----|----|----|-----|-------|-----|--------|-------|-----|--------|------|------|-----|----|------|-------|-----|----|---|------|----|----|----|------|--------|
| | | | | | | IA | CKLES | 5 | | | IIN | TERC | 3711 | 0N2 | | | 0. F | UIVIB | ; | | S | | | МП | SC | | |
| DATE | OPPONENT | P/S | TK | S | A | SK | YDS | TFL | YDS | QBH | NO | YDS | LG | TD | PD | FF | FR | TD | YDS | TK | S | ۱ FF | FR | S | A | W/L | SCORE |
| 09/11 | Bills | Р | 1 | 1 | 0 | 0.0 | 0.0 | 0 | 0 | 0 | 0 | 0 | 0 | 0 | 0 | 1 | 0 | 0 | 0 | 0 | 0 | 0 (| 0 | 0 | 0 | W | 22-16+ |
| 09/17 | at Cowboys | Р | 4 | 2 | 2 | 0.0 | 0.0 | 0 | 0 | 0 | 0 | 0 | 0 | 0 | 0 | 0 | 0 | 0 | 0 | 0 | 0 | 0 (| 0 | 0 | 0 | L | 10-30 |
| 09/24 | Patriots | Р | 2 | 2 | 0 | 0.0 | 0.0 | 0 | 0 | 0 | 0 | 0 | 0 | 0 | 0 | 0 | 0 | 0 | 0 | 0 | 0 | 0 (| 0 | 0 | 0 | L | 10-15 |
| 10/01 | Chiefs | Р | 2 | 2 | 0 | 0.0 | 0.0 | 0 | 0 | 0 | 0 | 0 | 0 | 0 | 0 | 0 | 0 | 0 | 0 | 0 | 0 | 0 (| 0 | 0 | 0 | L | 20-23 |
| 10/08 | at Broncos | Р | 0 | 0 | 0 | 0.0 | 0.0 | 0 | 0 | 0 | 0 | 0 | 0 | 0 | 0 | 0 | 0 | 0 | 0 | 0 | 0 | 0 (| 0 | 0 | 0 | W | 31-21 |
| 10/15 | Eagles | | | | | | | | | | (| ANI NC | ACTI | VE L | IST | | | | · | | | | | | | W | 20-14 |
| 10/29 | at Giants | Р | 2 | 1 | 1 | 0.0 | 0.0 | 1 | 0 | 0 | 0 | 0 | 0 | 0 | 0 | 0 | 0 | 0 | 0 | 0 | 0 | 0 (| 0 | 0 | 0 | W | 13-10+ |
| 11/06 | Chargers | Р | 0 | 0 | 0 | 0.0 | 0.0 | 0 | 0 | 0 | 0 | 0 | 0 | 0 | 0 | 0 | 0 | 0 | 0 | 0 | 0 | 0 (| 0 | 0 | 0 | L | 6-27 |
| 11/12 | at Raiders | Р | 1 | 0 | 1 | 0.0 | 0.0 | 0 | 0 | 0 | 0 | 0 | 0 | 0 | 0 | 0 | 0 | 0 | 0 | 0 | 0 | 0 (| 0 | 0 | 0 | L | 12-16 |
| 11/19 | at Bills | Р | 3 | 3 | 0 | 0.0 | 0.0 | 1 | 0 | 0 | 0 | 0 | 0 | 0 | 0 | 0 | 0 | 0 | 0 | 0 | 0 | 0 (| 0 | 0 | 0 | L | 6-32 |
| 11/24 | Dolphins | Р | 2 | 0 | 2 | 0.5 | 4.5 | 0 | 0 | 1 | 0 | 0 | 0 | 0 | 0 | 0 | 0 | 0 | 0 | 0 | 0 | 0 (| 0 | 0 | 0 | L | 13-34 |
| 12/03 | Falcons | Р | 2 | 0 | 2 | 0.0 | 0.0 | 0 | 0 | 0 | 0 | 0 | 0 | 0 | 0 | 0 | 0 | 0 | 0 | 0 | 0 | 0 (| 0 | 0 | 0 | L | 8-13 |
| 12/10 | Texans | Р | 1 | 0 | 1 | 0.0 | 0.0 | 0 | 0 | 0 | 0 | 0 | 0 | 0 | 0 | 0 | 0 | 0 | 0 | 0 | 0 | 0 (| 0 | 0 | 0 | W | 30-6 |
| 12/17 | at Dolphins | S | 2 | 1 | 1 | 0.0 | 0.0 | 0 | 0 | 0 | 0 | 0 | 0 | 0 | 0 | 0 | 0 | 0 | 0 | 0 | 0 | 0 (| 0 | 0 | 0 | L | 0-30 |
| 12/24 | Commanders | Р | 1 | 0 | 1 | 0.0 | 0.0 | 0 | 0 | 0 | 0 | 0 | 0 | 0 | 0 | 0 | 0 | 0 | 0 | 0 | 0 | 0 (| 0 | 0 | 0 | W | 30-28 |
| 12/28 | at Browns | Р | 2 | 2 | 0 | 0.0 | 0.0 | 0 | 0 | 0 | 0 | 0 | 0 | 0 | 0 | 0 | 0 | 0 | 0 | 0 | 0 | 0 (| 0 | 0 | 0 | L | 20-37 |
| 01/07 | at Patriots | Р | 2 | 0 | 2 | 0.0 | 0.0 | 0 | 0 | 0 | 0 | 0 | 0 | 0 | 0 | 0 | 0 | 0 | 0 | 0 | 0 | 0 (| 0 | 0 | 0 | W | 17-3 |
| 2023 TC | DTALS | 16-1 | 27 | 14 | 13 | 0.5 | 4.5 | 2 | 0 | 1 | 0 | 0 | 0 | 0 | 0 | 1 | 0 | 0 | 0 | 0 | 0 | 0 (| 0 | 0 | 0 | 7-10 | |







1315

TAKEOFF

» Rookie cornerback who signed with the Jets as an undrafted free agent (2024).

BEFORE THE NFL

- » Four-year defensive back at North Carolina Central (2019-23) where he appeared in 45 games, recording 98 tackles (70 solo), 11 passes defensed, one forced fumble, one fumble recovery, two blocks, and added four touchdowns.

 Served as a kickoff return specialist who returned 1,394 yards on 71 attemps with one touchdown, while adding 731 yards on 62
- attempts and three touchdowns in 45 games on punt return.
- As a senior (2023), he returned a punt 81 yards for a touchdown, the fourth longest punt return in NCCU history.
 As junior with NCC (2022), he appeared in 10 games and finished the season with 24 tackles (15 solo), averaged 6.8 yards per punt return and 19.3 yards per kickoff return.
- » In 2021 as a sophomore, he played in 11 games and ranked second in the league with a 22.5-yard kickoff return average Finished third on the team with four passes defended and seventh on the squad with 43 tackles (31 solo), blocked two kicks, forced a fumble, and recovered a fumble.

| | | BRA | NDO | N C | 00 | DRI | NGT | ON'S | CO | LLE | GE D | H | NSIV | E S | TAT | IST | IC | S | | | | | | | | | |
|--------|--------------|-----|------|------|----|-----|-----|-------|-----|-----|------|----|-------|------|-----|-----|----|------|-----|-----|----|---|----|------|----|-----|---|
| | | | | | | | TA | CKLES | 3 | | | IN | ITERO | EPTI | ONS | } | | 0. F | UME | } | | | šΤ | | | MIS | C |
| DATE | TEAM | GP | GS 1 | TK | S | Α | TFL | YDS | SK | YDS | QBH | NO | YDS | LG | TD | PD | FF | FR | TD | YDS | TK | S | Α | FF I | FR | S | Α |
| 2019 | N.C. Central | 12 | 0 | 6 | 4 | 2 | 0.0 | 0.0 | 0.0 | 0.0 | 0 | 0 | 0 | 0 | 0 | 0 | 0 | 0 | 0 | 0 | 0 | 0 | 0 | 0 | 0 | 0 | 0 |
| 2021 | N.C. Central | 11 | 11 4 | 43 3 | 31 | 12 | 1.0 | 8.0 | 0.0 | 0.0 | 0 | 0 | 0 | 0 | 0 | 4 | 1 | 1 | 0 | 29 | 0 | 0 | 0 | 0 | 0 | 0 | 0 |
| 2022 | N.C. Central | 10 | 5 2 | 24 | 15 | 9 | 1.0 | 1.0 | 0.0 | 0.0 | 0 | 0 | 0 | 0 | 0 | 2 | 0 | 0 | 0 | 0 | 0 | 0 | 0 | 0 | 0 | 0 | 0 |
| 2023 | N.C. Central | 12 | 6 2 | 25 2 | 20 | 5 | 0.0 | 0.0 | 0.0 | 0.0 | 0 | 0 | 0 | 0 | 0 | 5 | 0 | 0 | 0 | 0 | 0 | 0 | 0 | 0 | 0 | 0 | 0 |
| TOTALS | | 45 | 22 | 98 | 70 | 28 | 2.0 | 9.0 | 0.0 | 0.0 | 0 | 0 | 0 | 0 | 0 | 111 | ſ | 1 | 0 | 29 | 0 | 0 | 0 | 0 | 0 | 0 | 0 |

| | | BRA | NDON CO | DRINGTON | I'S COLI | LEGE RE | TURN ST | ATISTIC | S | | | |
|--------|--------------|------|---------|----------|----------|---------|---------|---------|-----------|------|----|----|
| | | | KICKOFF | RETURNS | | | | | PUNT RETU | RNS | | |
| DATE | TEAM | RET. | YDS. | AVG. | LG | TD | NO. | FC | YDS. | AVG. | LG | TD |
| 2019 | N.C. Central | 24 | 451 | 18.8 | 75 | 1 | 16 | 0 | 81 | 5.1 | 26 | 0 |
| 2021 | N.C. Central | 21 | 473 | 22.5 | 61 | 0 | 21 | 0 | 315 | 15.0 | 77 | 1 |
| 2022 | N.C. Central | 5 | 96 | 19.2 | 27 | 0 | 12 | 0 | 76 | 6.3 | 33 | 0 |
| 2023 | N.C. Central | 21 | 374 | 17.8 | 31 | 0 | 13 | 0 | 259 | 19.9 | 85 | 2 |
| TOTALS | | 71 | 1,394 | 19.6 | 75 | 1 | 62 | 0 | 731 | 11.8 | 85 | 3 |



IETS

TAKEOFF

- » Seventh-year tight end who entered the NFL as a fifth-round selection by MIN (2018).
- Signed with the New York Jets as an unrestricted free agent (2022).
- » In 98 career games (49 starts) for MIN (2018-21) and Jets (2022-present), has totaled 2,095 yards and seven touchdowns on 212 receptions Has added three tackles on special teams.
- » Has appeared in two career postseason games, both with MIN (2019), and totaled five yards on one reception.

2023 e lete e

FLIGHT PATH

2023 • Jets • GP|GS|DNP|IA: 17|12|0|0

Appeared in every game (12 starts) • Recorded 621 yards on 61 receptions, both career highs • His 621 receiving yards rank 13th among all tight ends, while his 261 yards on third down rank third • Tied for the 10th-most explosive plays among tight ends (12).

2022 • Jets • 17|17|0|0

Started all 17 games • His 58 receptions were second best on the team and 293 yards after catch is second on the team and ranked eighth among all tight ends in the League with a min. of 80 targets • Recorded his second career multi-touchdown game Week Eight vs. NE (10/30).

2021 • MIN • 17|15|0|0

Appeared in all 17 games, including a single-season best 15 starts • Established career-highs in all receiving categories, totaling 593 yards and three touchdowns on 61 receptions.

2020 • MIN • 16|2|0|0

Appeared in all 16 games (two starts) • Totaled 194 yards and one touchdown on 19 receptions • Added two tackles on special teams.

2019 • MIN • 15|1|0|0

Appeared in 15 games (one start) • Totaled 58 yards on eight receptions • Made his postseason debut as he appeared in both playoff contests and totaled five yards on one reception.

2018 • MIN • 16|3|0|0

Appeared in all 16 games (three starts) • Totaled 77 yards on five receptions.

IETS.

OFF THE FIELD

Rémémbéring Terry: His uncle, Terry Garner, tragically took his own life when Conklin was just two years old • To remember his life, Conklin's mom, Diana, found a new passion for suicide prevention and raising awareness around mental health and helped start the L'Anse Creuse Community Action Coalition in Macomb County, MI, which is now one of the largest and most impactful coalitions in the county and involves people of all ages • He participated in the coalition all throughout middle school and high school.

IETS

OF NOTE

Basketball Background: Grew up playing basketball and led his high school team to the Class A Final Four as a junior, scoring 22 points in the semifinal loss • Conklin was named Macomb County Player of the Year following his senior season before enrolling at Northwood University to play basketball • He played one season at Northwood before transferring to Central Michigan and walking onto the football team.

"I think the main thing is the ball skills. Ball skills and body control, those are big," Conklin said after being drafted. "And the 50-50 balls. I think basketball, you're going up, you're grabbing rebounds. You're just reacting, especially when you're going up to get a rebound and stuff like that, so I think that translates really well to football."

FIL

STATS PACK

THIRD-DOWN RECEIVING: In addition to ranking in the top 15 in receptions and receiving yards in 2023, Conklin ranked in the top five among all tight ends in receiving yards and receptions on third down last season.

| | TIGHT EN | ID THIRD DOWN RECEIVING 2023 SEAS | SON | |
|----|----------------|-------------------------------------|-----|---------|
| Rk | Player | Team | Rec | Rec Yds |
| 1. | T.J. Hockenson | MIN | 29 | 324 |
| 2. | David Njoku | CLV | 28 | 31 |
| 3. | Tyler Conklin | Jets | 24 | 26 |
| 4. | Sam LaPorta | DET | 26 | 25 |
| 5. | Jake Ferguson | DAL | 18 | 249 |

(according to Tru Media)

EXPLOSIVE PLAYS: Conklin also finished the season tied for the 10th most explosive plays (rushes of 12+ yards or receptions of 16+ yards) among all tight ends.

| | TIGH ⁻ | END EXPLOSIVE PLAYS 2023 SEASON | | | |
|------|-------------------|-----------------------------------|----------|-----------------------|--|
| Rk | Player | Team | Rec | Expl | |
| 1. | George Kittle | SF | 65 | 25 ⁻ 21 | |
| 2. | T.J. Hockenson | MIN | 95 | 21 | |
| 3t. | Travis Kelce | KC | 93 | 17 | |
| 3t. | David Njoku | CLV | 81 53 | 17 | |
| 5t. | Kyle Pitts | ATL | | 16 | |
| 5t. | Trey McBride | ARZ | 81 | 16 | |
| 7t. | Evan Engram | JAX | 114 | 13 | |
| 7t. | Dalton Schultz | HST | 59 | 13 | |
| 7t. | Sam LaPorta | DET | 86 | 13 | |
| 10t. | Tyler Conklin | Jets | 61 | 12 | |
| 10t. | Dallas Goedert | PHI | 59 | 12 | |
| 10t. | Jake Ferguson | DAL | 71 | 12 | |

(according to Tru Media)

| | | TYLER | CONKL | IN'S NFL | REGULAR | SEASON | RUSHIN | IG/RECE | IVING ST | ATISTICS | | | |
|--------|---------|-------|-------|----------|---------|--------|--------|---------|----------|----------|-------|----|----|
| | | | | | RECE | IVING | | | | RU | SHING | | |
| DATE | TEAM | GP | GS | NO. | YDS. | AVG. | LG | TD | NO. | YDS. | AVG. | LG | TD |
| 2018 | Vikings | 16 | 3 | 5 | 77 | 15.4 | 33 | 0 | 0 | 0 | 0.0 | 0 | 0 |
| 2019 | Vikings | 15 | 1 | 8 | 58 | 7.3 | 20 | 0 | 0 | 0 | 0.0 | 0 | 0 |
| 2020 | Vikings | 16 | 2 | 19 | 194 | 10.2 | 30 | 1 | 0 | 0 | 0.0 | 0 | 0 |
| 2021 | Vikings | 17 | 15 | 61 | 593 | 9.7 | 40 | 3 | 0 | 0 | 0.0 | 0 | 0 |
| 2022 | Jets | 17 | 16 | 58 | 552 | 9.5 | 30 | 3 | 2 | 3 | 1.5 | 2 | 0 |
| 2023 | Jets | 17 | 12 | 61 | 621 | 10.2 | 37 | 0 | 1 | 0 | 0.0 | 0 | 0 |
| NFL TO | TALS | 98 | 49 | 212 | 2.095 | 9.9 | 40 | 7 | 3 | 3 | 1.0 | 2 | 0 |

| | | TYL | er con | IKLIN'S N | FL POSTS | EASON R | USHING | /RECEIV | ING STAT | FISTICS | | | |
|--------|---------|-----|--------|-----------|----------|---------|--------|---------|----------|----------------|-------|----|----|
| | | | | | REC | EIVING | | | | RU | SHING | | |
| DATE | TEAM | GP | GS | NO. | YDS. | AVG. | LG | TD | NO. | YDS. | AVG. | LG | TD |
| 2019 | Vikings | 2 | 0 | 1 | 5 | 5.0 | 5 | 0 | 0 | 0 | 0.0 | 0 | 0 |
| NFL TO | TALS | 2 | 0 | 1 | 5 | 5.0 | 5 | 0 | 0 | 0 | 0.0 | 0 | 0 |

2023 GAME-BY-GAME REGULAR-SEASON STATISTICS (JETS)

| | | | LULU | | EIVING | LUOLA | CEMOC | JII 0 1711 | RUS | HING | | | |
|---------|-------------|-------|------|------|--------|-------|-------|------------|------|------|----|--------|--------|
| DATE | OPPONENT | P/S | NO. | YDS. | AVG. | LG | TD | NO. | YDS. | AVG. | LG | TD W/L | SCORE |
| 09/11 | Bills | S | 1 | 2 | 2.0 | 2 | 0 | 0 | 0 | 0.0 | 0 | 0 W | 22-16+ |
| 09/17 | at Cowboys | S | 5 | 50 | 10.0 | 17 | 0 | 0 | 0 | 0.0 | 0 | 0 L | 10-30 |
| 09/24 | Patriots | S | 3 | 26 | 8.7 | 18 | 0 | 0 | 0 | 0.0 | 0 | 0 L | 10-15 |
| 10/01 | Chiefs | S | 4 | 58 | 14.5 | 25 | 0 | 0 | 0 | 0.0 | 0 | 0 L | 20-23 |
| 10/08 | at Broncos | S | 4 | 67 | 16.8 | 37 | 0 | 0 | 0 | 0.0 | 0 | 0 W | 31-21 |
| 10/15 | Eagles | Р | 3 | 24 | 8.0 | 14 | 0 | 0 | 0 | 0.0 | 0 | 0 W | 20-14 |
| 10/29 | at Giants | Р | 0 | 0 | 0.0 | 0 | 0 | 0 | 0 | 0.0 | 0 | 0 W | 13-10+ |
| 11/06 | Chargers | Р | 6 | 66 | 11.0 | 33 | 0 | 0 | 0 | 0.0 | 0 | 0 L | 6-27 |
| 11/12 | at Raiders | Р | 7 | 70 | 10.0 | 27 | 0 | 0 | 0 | 0.0 | 0 | 0 L | 12-16 |
| 11/19 | at Bills | S | 2 | 18 | 9.0 | 13 | 0 | 0 | 0 | 0.0 | 0 | 0 L | 6-32 |
| 11/24 | Dolphins | S | 4 | 33 | 8.3 | 9 | 0 | 0 | 0 | 0.0 | 0 | 0 L | 13-34 |
| 12/03 | Falcons | Р | 3 | 35 | 11.7 | 16 | 0 | 0 | 0 | 0.0 | 0 | 0 L | 8-13 |
| 12/10 | Texans | S | 4 | 57 | 14.3 | 24 | 0 | 0 | 0 | 0.0 | 0 | 0 W | 30-6 |
| 12/17 | at Dolphins | S | 4 | 18 | 4.5 | 10 | 0 | 0 | 0 | 0.0 | 0 | 0 L | 0-30 |
| 12/24 | Commanders | S | 4 | 36 | 9.0 | 13 | 0 | 1 | 0 | 0.0 | 0 | 0 W | 30-28 |
| 12/28 | at Browns | S | 5 | 45 | 9.0 | 20 | 0 | 0 | 0 | 0.0 | 0 | 0 L | 20-37 |
| 01/07 | at Patriots | S | 2 | 16 | 8.0 | 9 | 0 | 0 | 0 | 0.0 | 0 | 0 W | 17-3 |
| 2023 TO | DTALS | 17-12 | 61 | 621 | 10.2 | 37 | 0 | 1 | 0 | 0.0 | 0 | 0 7-10 | |







1315

TAKEOFF

» Rookie wide reciever who was selected by the New York Jets in the third round of the 2024 NFL draft.

BEFORE THE NFL

- Appeared in 50 games (32 starts) over four seasons at Western Kentucky (2020-23).
 Totaled 3,035 yards and 29 touchdowns on 259 receptions, averaging 61.9 yards per game Broke the program's career receptions record in 2023 with 259 • Finished second in program history in touchdown receptions (29) and third in receiving yards (3,035).

 Appeared in 13 games and started in 12 of them during the 2023 season, finishing with 984 yards and 11 touchdowns on 75 receptions
- His 75 receptions in a single season ranked eighth in program history, while the 11 touchdown receptions are tied for sixth in a single
- » As a sophomore at Western Kentucky (2022), started all 14 games, recording 1,295 yards with 101 catches, while adding 11 touchdowns • Ranked fourth in the nation in receiving yards and seventh in touchdowns • Ranked first in the nation in yards after catch with 975 and first in the country in missed tackles forced with 40.
- » In 2021 as a freshman, appeared in 14 games (five starts), collecting 73 catches which resulted in 691 yards and seven touchdowns.

| | | MAL | ACHI C | ORLEY'S | COLLEG | E RUSHIN | IG/RECE | IVING | STATIST | ICS | | | |
|--------|-------------|-----|--------|---------|--------|----------|---------|-------|---------|-------|--------|----|----|
| | | | | | RU | SHING | | | | REC | EIVING | | |
| DATE | TEAM | GP | GS | NO. | YDS. | AVG. | LG | TD | NO. | YDS. | AVG. | LG | TD |
| 2020 | Western Ky. | 9 | 1 | 0 | 0 | 0.0 | 0 | 0 | 6 | 65 | 10.8 | 17 | 0 |
| 2021 | Western Ky. | 14 | 5 | 1 | -6 | -6.0 | 0 | 0 | 73 | 691 | 9.5 | 45 | 7 |
| 2022 | Western Ky. | 14 | 14 | 11 | 87 | 7.9 | 29 | 0 | 101 | 1,295 | 12.8 | 76 | 11 |
| 2023 | Western Ky. | 13 | 12 | 4 | 11 | 2.8 | 6 | 0 | 79 | 984 | 12.5 | 75 | 11 |
| TOTALS | | 50 | 32 | 16 | 92 | 5.8 | 29 | 0 | 259 | 3,035 | 11.7 | 76 | 29 |



IETS.

TAKEOFF

- » Fifth-year safety who was selected by the New York Jets in the third round of the 2020 NFL Draft.
- » In 54 career games (21 starts), all with the Jets (2020-present), has registered 122 tackles, a 0.5 sack, six interceptions, 13 passes defensed, three forced fumbles, three fumble recoveries, and one forced safety, while adding 18 tackles on special teams.

2023 • Jets •

FLIGHT PATH

2023 • Jets • GP|GS|DNP|IA: 17|5|0|0

Appeared in all 17 games games (five starts) • Recorded 25 tackles, three interceptions, two fumble recoveries, a forced safety, and eight passes defensed, while adding 12 tackles on special teams • Recorded one tackle and an interception Week Four vs. KC, marking his second consecutive season with a rushing yard, an interception, and a special teams tackle - one of four Jets players to do so since 2000 • One of nine players in the League with at least three interceptions and two fumble recoveries.

2022 • Jets • 14|0|0|3

Appeared in 14 games • Registered the game-winning interception Week Two at CLV (9/18) • Taking a direct snap on a fake punt during Week Nine vs. BUF (11/6), he gained four yards giving the Jets a first down on fourth-and-one, becoming the first defensive player with a rushing attempt since 2018 • Added single-season best five tackles on special teams.

2021 • Jets • 13|10|0|0

Appeared in 13 games (10 starts) after spending the first three weeks on injured reserve • Registered 62 tackles, 0.5 sacks, two interceptions, three passes defensed, and three forced fumbles • One of just 11 players in 2021 with 50+ tackles, two+ INTs and two+ FFs, and one of just eight Jets since 2000 to do so, as he joined fellow safety Kerry Rhodes (2006) as the only two to accomplish the feat in one of their first two seasons.

2020 • Jets • 10|6|0|2

Appeared in 10 games (six starts), missing the final four weeks on injured reserve • Registered 35 tackles, a pass defensed, and a fumble recovery on defense • Added one tackle on special teams, while returning two kicks for 43 yards.

OFF THE FIELD

TRACK AND FIELD: Became a four-time All-American, Pac-12 champion, and two-time MPSF champion for the Cal track and field program after joining as a walk-on with no offers coming out of high school • Won the 110-meter hurdles on 14 occasions during his Cal career, including the Pac-12 Championships with a personal best time of 13.50 that ranks as the third-best mark in the event in school history.

His track career started late as he played baseball, basketball and mostly football growing up, joining the high school track team as a junior, only after his high school quarterback suggested it as a way to increase his speed for football • Despite his football and track success, he had no offers and attended the 2014 California High School State Track and Field Championships to try to find a school • He settled on Cal because of proximity and their willingness to let him try to continue his football career.

"My dad said, 'Just keep doing (track) and use it as a platform for where you want to go for football," Davis recalled to the Cal student newspaper. "It was really hard to find a school that was going to let me pursue football as well. When I visited Cal, the track staff was totally fine with me doing that, so it was just the right fit."

OF NOTE

DÓUBLE WALK-ON: A five-year defensive back, Davis initially joined Cal's football team as a walk-on a year after joining the track team as a walk-on • Appeared in 48 games (33 starts) over his football career, registering 171 tackles, seven interceptions (one returned for a touchdown), 12 passes defensed, three forced fumbles, and three fumble recoveries on defense, while adding 70 kickoff returns for 1,604 yards and a touchdown.

STATS PACK

TAKEAWAYS PER DEFENSIVE SNAP: While only playing 213 defensive snaps last season (2023), 396 fewer snaps than the League average of 608.7, safety Ashtyn Davis finished tied for the fifth-most defensive takeaways in the League (five) and recorded the highest takeaway rate per defensive snap, producing a takeaway once every 42.6 snaps played.

| | | TAKEAWAYS PER DEFENSIVE SNAP | 2023 SEASON | | |
|-----|-----------------|------------------------------|-------------|----|----------|
| Rk | Player | Team | Snaps | TA | Snaps/TA |
| 1. | Ashtyn Davis | Jets | 213 | 5 | 42.6 |
| 2. | Angelo Blackson | JAX | 203 | 3 | 67.7 |
| 3. | Antonio Johnson | JAX | 170 | 2 | 85.0 |
| 4. | Will Harris | DET | 178 | 2 | 89.0 |
| 5. | Dane Belton | NYG | 289 | 3 | 96.3 |
| 6. | Matt Milano | BUF | 199 | 2 | 99.5 |
| 7. | DaRon Bland | DAL | 911 | 9 | 101.2 |
| 8. | D'Anthony Bell | CLV | 214 | 2 | 107.0 |
| 9. | Ronnie Harrison | IND | 229 | 2 | 114.5 |
| 10. | Rasul Douglas | BUF | 950 | 8 | 118.8 |

(min. 150 defensive snaps, according to Tru Media)

3/5

THREE+ INT AND TWO+ FR: Of Davis' five takeaways in 2023, three were interceptions and two were fumble recoveries, making him one of nine players in the League last season to do so. The other eight players on the list played an average of 990 defensive snaps last season, while Davis only played 213.

| TA | KEAWAYS 2023 SEASON | | | |
|----------------------|-----------------------|-------|-----|----|
| Player | Team | Snaps | Int | FR |
| Julian Blackmon | IND | 952 | 4 | 2 |
| Antoine Winfield Jr. | TB | 1061 | 3 | 4 |
| Ahkello Witherspoon | LAR | 1009 | 3 | 2 |
| T.J. Edwards | CHI | 1008 | 3 | 2 |
| Xavier McKinney | NYG | 1091 | 3 | 2 |
| Ashtyn Davis | Jets | 213 | 3 | 2 |
| Rasul Douglas | BUF | 950 | 5 | 3 |
| Paulson Adebo | NO | 906 | 4 | 2 |
| Terrel Bernard | BUF | 943 | 3 | 3 |


| | | | ASHT | YNC |)AV | IS' | NFL | REG | ULA | R SE | ASO | N D | EFEN | ISIN | /E S | TAT | IS | TICS | 3 | | | | | | | | |
|--------|------|----|------|-----|-----|-----|-----|------|-----|------|-----|-----|-------|------|------|-----|----|------|-----|-----|----|----|----|----|----|-----|---|
| | | | | | | | TAC | KLES | | | | 11 | VTERC | ЕРП | ONS | | | 0. F | UME | 3 | | | ST | | | MIS | C |
| DATE | TEAM | GP | GS | TK | S | Α | TFL | YDS | SK | YDS | QBH | NO | YDS | LG | TD | PD | FF | FR | TD | YDS | TK | S | Α | FF | FR | S | Α |
| 2020 | Jets | 10 | 6 | 35 | 24 | 11 | 1 | 0 | 0.0 | 0.0 | 0 | 0 | 0 | 0 | 0 | 1 | 0 | 1 | 0 | 0 | 1 | 1 | 0 | 0 | 0 | 0 | 0 |
| 2021 | Jets | 13 | 10 | 62 | 43 | 19 | 0 | 0 | 0.5 | 3.0 | 1 | 2 | 18 | 18 | 0 | 3 | 3 | 0 | 0 | 0 | 0 | 0 | 0 | 0 | 0 | 0 | 0 |
| 2022 | Jets | 14 | 0 | 0 | 0 | 0 | 0 | 0 | 0.0 | 0.0 | 0 | - 1 | 14 | 14 | 0 | 1 | 0 | 0 | 0 | 0 | 5 | 3 | 2 | 0 | 0 | 0 | 0 |
| 2023 | Jets | 17 | 5 | 25 | 14 | 11 | 3 | 1 | 0.0 | 0.0 | 0 | 3 | 66 | 51 | 0 | 8 | 0 | 2 | 0 | 0 | 12 | 9 | 3 | 1 | 1 | 0 | 0 |
| NFL TO | TALS | 54 | 21 | 122 | 81 | 41 | 4 | 1 | 0.5 | 3.0 | 1 | 6 | 98 | 51 | 0 | 13 | 3 | 3 | 0 | 0 | 18 | 13 | 5 | 1 | 1 | 0 | 0 |

2023 GAME-BY-GAME REGULAR-SEASON STATISTICS (JETS)

| | | | | | | TA | CKLES | | / (IVI L | HEG | | IERO | | | | | | UMB | | . 0 | | ŝТ | | | MIS | C | | |
|---------|-------------|------|----|----|----|-----|-------|-----|----------|-----|----|------|----|----|----|----|----|-----|-----|-----|---|----|----|----|-----|---|-------|--------|
| DATE | OPPONENT | P/S | TK | S | Α | SK | YDS | TFL | YDS | QBH | NO | YDS | LG | TD | PD | FF | FR | TD | YDS | TK | S | A | FF | FR | S | Α | W/L/T | SCORE |
| 09/11 | Bills | Р | 0 | 0 | 0 | 0.0 | 0.0 | 0 | 0 | 0 | 0 | 0 | 0 | 0 | 0 | 0 | 0 | 0 | 0 | 0 | 0 | 0 | 0 | 0 | 0 | 0 | W | 22-16+ |
| 09/17 | at Cowboys | Р | 1 | 0 | 1 | 0.0 | 0.0 | 0 | 0 | 0 | 0 | 0 | 0 | 0 | 0 | 0 | 0 | 0 | 0 | 0 | 0 | 0 | 0 | 0 | 0 | 0 | L | 10-30 |
| 09/24 | Patriots | S | 0 | 0 | 0 | 0.0 | 0.0 | 0 | 0 | 0 | 0 | 0 | 0 | 0 | 0 | 0 | 0 | 0 | 0 | 2 | 2 | 0 | 0 | 0 | 0 | 0 | L | 10-15 |
| 10/01 | Chiefs | Р | 1 | 1 | 0 | 0.0 | 0.0 | 0 | 0 | 0 | 1 | 1 | 1 | 0 | 1 | 0 | 0 | 0 | 0 | 1 | 0 | 1 | 0 | 0 | 0 | 0 | L | 20-23 |
| 10/08 | at Broncos | Р | 1 | 0 | 1 | 0.0 | 0.0 | 0 | 0 | 0 | 0 | 0 | 0 | 0 | 0 | 0 | 0 | 0 | 0 | 0 | 0 | 0 | 0 | 0 | 0 | 0 | W | 31-21 |
| 10/15 | Eagles | S | 2 | 1 | 1 | 0.0 | 0.0 | 0 | 0 | 0 | 0 | 0 | 0 | 0 | 0 | 0 | 0 | 0 | 0 | 0 | 0 | 0 | 0 | 0 | 0 | 0 | W | 20-14 |
| 10/29 | at Giants | S | 2 | 1 | 1 | 0.0 | 0.0 | 1 | 1 | 0 | 0 | 0 | 0 | 0 | 1 | 0 | 0 | 0 | 0 | 1 | 1 | 0 | 1 | 0 | 0 | 0 | W | 13-10+ |
| 11/06 | Chargers | S | 2 | 0 | 2 | 0.0 | 0.0 | 0 | 0 | 0 | 0 | 0 | 0 | 0 | 0 | 0 | 0 | 0 | 0 | 0 | 0 | 0 | 0 | 0 | 0 | 0 | L | 6-27 |
| 11/12 | at Raiders | Р | 0 | 0 | 0 | 0.0 | 0.0 | 0 | 0 | 0 | 0 | 0 | 0 | 0 | 0 | 0 | 1 | 0 | 0 | 1 | 1 | 0 | 0 | 0 | 0 | 0 | L | 12-16 |
| 11/19 | at Bills | Р | 0 | 0 | 0 | 0.0 | 0.0 | 0 | 0 | 0 | 1 | 51 | 51 | 0 | 1 | 0 | 0 | 0 | 0 | 0 | 0 | 0 | 0 | 0 | 0 | 0 | L | 6-32 |
| 11/24 | Dolphins | S | 2 | 2 | 0 | 0.0 | 0.0 | 0 | 0 | 0 | 0 | 0 | 0 | 0 | 1 | 0 | 1 | 0 | 0 | 2 | 2 | 0 | 0 | 0 | 0 | 0 | L | 13-34 |
| 12/03 | Falcons | Р | 1 | 1 | 0 | 0.0 | 0.0 | 1 | 0 | 0 | 0 | 0 | 0 | 0 | 0 | 0 | 0 | 0 | 0 | 1 | 1 | 0 | 0 | 0 | 0 | 0 | L | 8-13 |
| 12/10 | Texans | Р | 2 | 2 | 0 | 0.0 | 0.0 | 0 | 0 | 0 | 0 | 0 | 0 | 0 | 0 | 0 | 0 | 0 | 0 | 1 | 0 | 1 | 0 | 0 | 0 | 0 | W | 30-6 |
| 12/17 | at Dolphins | Р | 3 | 2 | 1 | 0.0 | 0.0 | 1 | 0 | 0 | 0 | 0 | 0 | 0 | 0 | 0 | 0 | 0 | 0 | 3 | 2 | 1 | 0 | 0 | 0 | 0 | L | 0-30 |
| 12/24 | Commanders | Р | 1 | 1 | 0 | 0.0 | 0.0 | 0 | 0 | 0 | 0 | 0 | 0 | 0 | 1 | 0 | 0 | 0 | 0 | 0 | 0 | 0 | 0 | 1 | 0 | 0 | W | 30-28 |
| 12/28 | at Browns | Р | 2 | 0 | 2 | 0.0 | 0.0 | 0 | 0 | 0 | 0 | 0 | 0 | 0 | 0 | 0 | 0 | 0 | 0 | 0 | 0 | 0 | 0 | 0 | 0 | 0 | L | 20-37 |
| 01/07 | at Patriots | Р | 5 | 3 | 2 | 0.0 | 0.0 | 0 | 0 | 0 | 1 | 14 | 14 | 0 | 3 | 0 | 0 | 0 | 0 | 0 | 0 | 0 | 0 | 0 | 0 | 0 | W | 17-3 |
| 2023 TO | TALS | 17-5 | 25 | 14 | 11 | 0.0 | 0.0 | 3 | 1 | 0 | 3 | 66 | 51 | 0 | 8 | 0 | 2 | 0 | 0 | 12 | 9 | 3 | 1 | 1 | 0 | 0 | 7-10 | |







TAKEOFF

» Rookie running back who was selected by the New York Jets in the fifth round of the 2024 NFL Draft.

BEFORE THE NFL

- » Four-year running back at South Dakota State University where he appeared in 46 games (36 starts) for the Jackrabbits, recording 4,548 rushing yards on 676 attempts, while adding 50 touchdowns • Also recorded 53 receptions for 487 receiving yards • As a team captain his senior season, was twice named First Team All-Missouri Valley Football Conference (2022-23) and was honored as a First Team All-
- In 15 games, as a senior with the Jackrabbits (2023), registered 1,578 rushing yeards on 236 attempts, while adding 18 touchdowns, including one receiving Also recorded 23 receptions for 23 receiving yards.
 In 14 games, as a junior with the Jackrabbits (2022), rushed a team-high 1,451 yards (103.6 yards per game) and averaged 5.8 yards per carry Davis also had 21 receptions for 173 receiving yards and scored the team-best 15 touchdowns He entered the 2023 season ninth in program history with 2,970 career rushing yards and tied for eighth in program history with 32 career rushing touchdowns.
- » In seven games as a sophomore at South Dakota State (2021), registered 701 rushing yards on 95 attempts.
- In 10 games as a freshman with the Jackrabbits (2021), recorded 818 rushing yards on 96 attempts and seven receptions for 107 receiving yards.

OFF THE FIELD

HIGH SCHOOL STANDOUT: Davis led Joplin High School to the Missouri Class 6 state championship game during his senior season, rushing for 2,283 yards on only 253 carries (9.02 yards per catch) with 45 touchdowns. For his high school career, Davis rushed for 4,354 yards and scored a total of 83 touchdowns.

| | | | | CARE | ER RUSHIN | IG/RECEIV | ING STAT | TISTICS | | | | |
|--------|--------|----|------|-------|-----------|-----------|----------|---------|-----|------|-----|----|
| YEAR | TEAM | G | RUSH | YARDS | AVG. | LG | TD | REC | YDS | AVG | LG | TD |
| 2020 | SDakSt | 10 | 96 | 823 | 8.5 | 85t | 10 | 7 | 107 | 15.3 | 36 | 0 |
| 2021 | SDakSt | 7 | 95 | 709 | 7.4 | 53 | 7 | 2 | 8 | 4.0 | 8 | 0 |
| 2022 | SDakSt | 14 | 249 | 1478 | 5.8 | 47t | 15 | 21 | 173 | 8.2 | 19 | 0 |
| 2023 | SDakSt | 15 | 236 | 1600 | 6.7 | 66t | 18 | 23 | 199 | 8.7 | 23t | 1 |
| TOTALS | | 46 | 676 | 4610 | 6.7 | 85T | 50 | 53 | 487 | 9.2 | 36 | 1 |



IEI5

TAKEOFF

» Second-year offensive lineman who was claimed off waivers by the Jets during Week 11 of the 2023 season.

» Appeared in 12 career games (one start) for HST (2022-23).

2023 • HST

FLIGHT PATH

2023 • HST, JETS • GP|GS|DNP|IA: 7|1|0|1

Appeared in seven games (one start) for HST • Claimed off waivers by the Jets in Week 11.

2022 • HST • 5|0|1|11

Appeared in five games.

ETS

OF NOTE

TOP PROSPECT: A a senior at Cy-Fair High School in Cypress, TX, he was an honorable mention 6A All-State selection in 2016 • He was regarded as the nation's 14th-best overall prospect, the fifth overall offensive tackle by ESPN, and was ranked as the third overall prospect in Texas by ESPN • All in the same year, he participated in the 2016 Under Armour All-America Game and was a member of the VYPE/Houston Chronicle Greater Houston First Team.



IETS

TAKEOFF

- » Fourth-year cornerback who was selected by the New York Jets in the sixth round of the 2021 NFL Draft.
- In 41 career games (15 starts), all for the Jets (2021-present), has registered 77 tackles, three interceptions two of which were returned for touchdowns 13 passes defensed, and two tackles for loss.

» Pronounced: eck-ELS

2023 • Jets

FLIGHT PATH

2023 • Jets • GP|GS|DNP|IA: 14|1|0|2

Placed on the Commissioner Exempt List prior to the start of the season, forcing him to miss Week One • Appeared in 14 games (one start), recording nine tackles, one interception returned for a touchdown, and two passes defensed.

2022 • Jets • 13|0|0|4

Appeared in 13 games • Registered five tackles and two passes defensed • Added three special teams tackles.

2021 • Jets • 14|14|0|0

Started all 14 games played, missing three weeks on injured reserve • Joined Hamsah Nasirildeen as the first Jets rookies selected in the sixth round or later to start on Kickoff Weekend since Gerald Nichols (1987) and was one of just 12 non-offensive or defensive line rookies drafted in the sixth round or later to start at least 14 games since 2012 • Registered 63 tackles, nine passes defensed, one tackle for loss, two interceptions, one of which was returned for a 20-yard touchdown • Tied for the sixth-most passes defensed among rookies, the only rookie with nine+ PDs not selected in the first or second round • Voted Pepsi Zero Sugar Rookie of the Week at MIA (12/19) after he finished with an interception return touchdown, only the second defensive TD by a Jets rookie (Jonathan Vilma) since 2000.

JETS

OF NOTE

POSITION SWITCH: Despite a senior year at Southaven (MS) HS that saw him record 29 receptions for 406 yards, rush for 906 yards, and score 16 total touchdowns (rushing, receiving, and returning), Echols was a zero-star recruit and enrolled at NW Mississippi CC as a wide receiver before the coaching staff convinced him to play cornerback.

"I told our coaches, I'm gonna try him at corner and I think he'd be a pretty good corner. Our offensive coaches didn't like it and Brandin didn't like it," NWCC Head Coach Benjy Parker told the Daily News in 2021. "We saw how explosive he was and his natural athletic ability. It takes a great athlete to play corner."

MULTI-SPORT: He was a multi-sport athlete at Southaven (MS) HS, who also played basketball and ran track as a senior, earning a spot on Clarion-Ledger's all-state team after winning the state championship in the long jump.

| | | | BRAND | INI | ECH | l0L | S' NI | FL RI | EGU | LAR | SEAS | ON | DEF | ENS | VE | STA | TIS | TIC | S | | | | | | | | |
|--------|------|----|-------|-----|-----|-----|-------|-------|-----|-----|------|----|-------|-------|-----|-----|-----|------|-----|-----|----|---|----|----|----|-----|----|
| | | | | | | | TA | CKLES | 3 | | | | NTERO | CEPTI | ONS | | | 0. F | UMB | } | | | ST | | | MIS | SC |
| DATE | TEAM | GI | e GS | TK | S | Α | TFL | YDS | SK | YDS | QBH | NO | YDS | LG | TD | PD | FF | FR | TD | YDS | TK | S | A | FF | FR | S | Α |
| 2021 | Jets | 1- | 1 14 | 63 | 50 | 13 | 2 | 2 | 0.0 | 0.0 | 0 | 2 | 50 | 30 | 1 | 9 | 0 | 0 | 0 | 0 | 0 | 0 | 0 | 0 | 0 | 0 | 0 |
| 2022 | Jets | 1; | 3 0 | 5 | 4 | 1 | 0 | 0 | 0.0 | 0.0 | 0 | 0 | 0 | 0 | 0 | 2 | 0 | 0 | 0 | 0 | 3 | 2 | 1 | 0 | 0 | 0 | 0 |
| 2023 | Jets | 1- | 1 1 | 9 | 6 | 3 | 0 | 0 | 0.0 | 0.0 | 0 | 1 | 30 | 30t | 1 | 2 | 0 | 0 | 0 | 0 | 1 | 0 | 1 | 0 | 0 | 0 | 0 |
| NFL TO | TALS | 4 | 15 | 77 | 60 | 17 | 2 | 2 | 0.0 | 0.0 | 0 | 3 | 80 | 30T | 2 | 13 | 0 | 0 | 0 | 0 | 4 | 2 | 2 | 0 | 0 | 0 | 0 |

2023 GAME-BY-GAME REGULAR-SEASON STATISTICS (JETS)

| | | | | _= | | | | | GI7 1111 | _ !!_ | | | | | | | | | | · • , | | | | | | _ | | |
|---------|-------------|------|----|-----|---|-----|------|-----|----------|-------|----|-------|-------|-------|------|----|------|-----|-----|-------|---|----|----|----|-----|---|------|--------|
| | | | | | | | ACKL | ES | | | | NTERC | EPIII | JN2 | | | U. F | UMB | | | | ST | | | MIS | G | | |
| DATE | OPPONENT | P/S | TK | S | Α | SK | YDS | TFL | YDS | QBH | NO | YDS | LG | TD | PD | FF | FR | TD | YDS | TK | S | Α | FF | FR | S | Α | W/L | SCORE |
| 09/17 | at Cowboys | Р | 1 | 1 | 0 | 0.0 | 0.0 | 0 | 0 | 0 | 0 | 0 | 0 | 0 | 0 | 0 | 0 | 0 | 0 | 0 | 0 | 0 | 0 | 0 | 0 | 0 | L | 10-30 |
| 09/24 | Patriots | Р | (| 0 (| 0 | 0.0 | 0.0 | 0 | 0 | 0 | 0 | 0 | 0 | 0 | 0 | 0 | 0 | 0 | 0 | 0 | 0 | 0 | 0 | 0 | 0 | 0 | L | 10-15 |
| 10/01 | Chiefs | Р | (| 0 (| 0 | 0.0 | 0.0 | 0 | 0 | 0 | 0 | 0 | 0 | 0 | 0 | 0 | 0 | 0 | 0 | 1 | 0 | 1 | 0 | 0 | 0 | 0 | L | 20-23 |
| 10/08 | at Broncos | | | | | | | | | | | ON I | NACT | IVE L | LIST | | | | | | | | | | | | W | 31-21 |
| 10/15 | Eagles | | | | | | | | | | | ON I | NACT | IVE L | LIST | | | | | | | | | | | | W | 20-14 |
| 10/29 | at Giants | Р | (| 0 (| 0 | 0.0 | 0.0 | 0 | 0 | 0 | 0 | 0 | 0 | 0 | 0 | 0 | 0 | 0 | 0 | 0 | 0 | 0 | 0 | 0 | 0 | 0 | W | 13-10+ |
| 11/06 | Chargers | Р | 1 | 1 | 0 | 0.0 | 0.0 | 0 | 0 | 0 | 0 | 0 | 0 | 0 | 0 | 0 | 0 | 0 | 0 | 0 | 0 | 0 | 0 | 0 | 0 | 0 | L | 6-27 |
| 11/12 | at Raiders | Р | (| 0 (| 0 | 0.0 | 0.0 | 0 | 0 | 0 | 0 | 0 | 0 | 0 | 0 | 0 | 0 | 0 | 0 | 0 | 0 | 0 | 0 | 0 | 0 | 0 | L | 12-16 |
| 11/19 | at Bills | S | 5 | 3 | 2 | 0.0 | 0.0 | 0 | 0 | 0 | 0 | 0 | 0 | 0 | 1 | 0 | 0 | 0 | 0 | 0 | 0 | 0 | 0 | 0 | 0 | 0 | L | 6-32 |
| 11/24 | Dolphins | Р | 2 | 2 1 | 1 | 0.0 | 0.0 | 0 | 0 | 0 | 1 | 30 | 30 | 1 | 1 | 0 | 0 | 0 | 0 | 0 | 0 | 0 | 0 | 0 | 0 | 0 | L | 13-34 |
| 12/03 | Falcons | Р | (| 0 (| 0 | 0.0 | 0.0 | 0 | 0 | 0 | 0 | 0 | 0 | 0 | 0 | 0 | 0 | 0 | 0 | 0 | 0 | 0 | 0 | 0 | 0 | 0 | L | 8-13 |
| 12/10 | Texans | Р | (| 0 (| 0 | 0.0 | 0.0 | 0 | 0 | 0 | 0 | 0 | 0 | 0 | 0 | 0 | 0 | 0 | 0 | 0 | 0 | 0 | 0 | 0 | 0 | 0 | W | 30-6 |
| 12/17 | at Dolphins | Р | (| 0 (| 0 | 0.0 | 0.0 | 0 | 0 | 0 | 0 | 0 | 0 | 0 | 0 | 0 | 0 | 0 | 0 | 0 | 0 | 0 | 0 | 0 | 0 | 0 | L | 0-30 |
| 12/24 | Commanders | Р | (| 0 (| 0 | 0.0 | 0.0 | 0 | 0 | 0 | 0 | 0 | 0 | 0 | 0 | 0 | 0 | 0 | 0 | 0 | 0 | 0 | 0 | 0 | 0 | 0 | W | 30-28 |
| 12/28 | at Browns | Р | | 0 (| 0 | 0.0 | 0.0 | 0 | 0 | 0 | 0 | 0 | 0 | 0 | 0 | 0 | 0 | 0 | 0 | 0 | 0 | 0 | 0 | 0 | 0 | 0 | L | 20-37 |
| 01/07 | at Patriots | Р | (| 0 (| 0 | 0.0 | 0.0 | 0 | 0 | 0 | 0 | 0 | 0 | 0 | 0 | 0 | 0 | 0 | 0 | 0 | 0 | 0 | 0 | 0 | 0 | 0 | W | 17-3 |
| 2023 TC | DTALS | 14-1 | ĉ | 6 | 3 | 0.0 | 0.0 | 0 | 0 | 0 | | 30 | 30T | | 2 | 0 | 0 | 0 | 0 | | 0 | 1 | 0 | 0 | 0 | 0 | 6-10 | |





बंह

- » Sixth-year linebacker who entered the NFL as an undrafted free agent in 2019 after spending three seasons in the Canadian Football League.
- Acquired by the New York Jets via free agency signing during 2023 training camp.
- » In 81 career games with Miami (2019-22) and the Jets (2023-present), has recorded 61 tackles, four sacks, two passes defensed, 16 QB hits, and one touchdown.

2023 • Jets • GP|GS|DNP|IA: 15|0|0|2

FLIGHT PATH

TAKEOFF

Appeared in 15 games, primarily on special teams • Recorded three special teams tackles and one tackle on defense.

2022 • MIA • 17|0|0|0

Appeared in all 17 games • Recorded three tackles while spending the majority of time on special teams.

2021 • MIA • 17|0|0|0

Appeared in all 17 games, recording 12 tackles, a 0.5 sack, and one fumble recovery that led to a touchdown • Recorded a season-high six tackles Week One vs. NE.

2020 • MIA • 16|1|0|0

Appeared in 16 games (one start) • Recorded five tackles • Spent majority of time on special teams.

2019 • MIA • 16|6|0|0

Appeared in 16 games (six starts) • Recorded a career-high 40 tackles and 3.5 sacks for a cumulative loss of 22.5 yards • Recorded a career high eight tackles Week Three vs. DAL.

| | | SAM | UEL | EG | JAV | OE | N'S | NFL | REG | ULAF | R SEA | 102/ | N DE | | SIV | E S | TAT | IST | ICS | | | | | | | | |
|--------|----------|-----|-----|----|-----|----|-----|-------|-----|------|-------|------|-------|----|-----|-----|-----|-----|-----|-----|----|---|----|----|----|-----|----|
| | | | | | | | | CKLES | | | | | ITERC | | | | | | UMB | | | | ST | | | MIS | :C |
| DATE | TEAM | GP | GS | TK | S | Α | TFL | YDS | SK | YDS | QBH | NO | YDS | LG | TD | PD | FF | FR | TD | YDS | TK | S | Α | FF | FR | S | Α |
| 2019 | Dolphins | 16 | 6 | 40 | 21 | 19 | 7 | 40 | 3.5 | 22.5 | 9 | 0 | 0 | 0 | 0 | 1 | 0 | 1 | 0 | 0 | 2 | 1 | 1 | 0 | 0 | 0 | 0 |
| 2020 | Dolphins | 15 | 1 | 5 | 3 | 2 | 1 | 6 | 0.0 | 0.0 | 0 | 0 | 0 | 0 | 0 | 1 | 0 | 0 | 0 | 0 | 4 | 2 | 2 | 0 | 0 | 0 | 0 |
| 2021 | Dolphins | 17 | 0 | 12 | 5 | 7 | 0 | 0 | 0.5 | 4.5 | 7 | 0 | 0 | 0 | 0 | 0 | 0 | 1 | 1 | 0 | 4 | 4 | 0 | 0 | 0 | 0 | 0 |
| 2022 | Dolphins | 17 | 0 | 3 | 2 | 1 | 0 | 0 | 0.0 | 0.0 | 0 | 0 | 0 | 0 | 0 | 0 | 0 | 0 | 0 | 0 | 1 | 0 | 1 | 0 | 0 | 0 | 0 |
| 2023 | Jets | 15 | 0 | 1 | 1 | 0 | 0 | 0 | 0.0 | 0.0 | 0 | 0 | 0 | 0 | 0 | 0 | 0 | 0 | 0 | 0 | 3 | 2 | 1 | 0 | 1 | 0 | 0 |
| NFL TO | TALS | 80 | 7 | 61 | 32 | 29 | 8 | 46 | 4.0 | 27.0 | 16 | 0 | 0 | 0 | 0 | 2 | 0 | 2 | 1 | 0 | 14 | 9 | 5 | 0 | 1 | 0 | 0 |

| | | S | AMUI | 1 | Gl | JA | VOE | N'S N | IFL I | POST | SEAS | SON | DEF | ENS | IVE | STA | ATI\$ | STIC | S | | | | | | | | |
|--------|----------|----|------|----|----|----|-----|-------|-------|------|------|-----|-------|------|-----|-----|-------|------|-----|-----|----|---|----|----|----|-----|---|
| | | | | | | | | ACKLE | S | | | | NHERO | ЕРПІ | ONS | | | 0. F | UMB | | | | ST | | | MIS | C |
| DATE | TEAM | GP | GS | TK | S | Α | TFL | YDS | SK | YDS | QBH | NO | YDS | LG | TD | PD | FF | FR | TD | YDS | TK | S | A | FF | FR | S | Α |
| 2022 | Dolphins | 1 | 0 | 0 | 0 | 0 | 0 | 0 | 0.0 | 0.0 | 0 | 0 | 0 | 0 | 0 | 0 | 0 | 0 | 0 | 0 | 1 | 0 | 1 | 0 | 0 | 0 | 0 |
| NFL TO | TALS | 1 | 0 | 0 | 0 | 0 | 0 | 0 | 0.0 | 0.0 | 0 | 0 | 0 | 0 | 0 | 0 | 0 | 0 | 0 | 0 | 1 | 0 | 1 | 0 | 0 | 0 | 0 |

2023 GAME-BY-GAME REGULAR-SEASON STATISTICS (JETS)

| | | | | | | | ACKL | | J. 1111 | | | HERC | | | | | 0. FL | | | .0, | | ST | | | MIS | C | | |
|---------|-------------|------|----|---|---|-----|------|-----|---------|-----|----|-------|------|------|------|----|-------|----|-----|-----|---|----|----|----|-----|---|-------|--------|
| DATE | OPPONENT | P/S | TK | S | Α | SK | YDS | TFL | YDS | QBH | NO | YDS | LG | TD | PD | FF | FR | TD | YDS | TK | S | Α | FF | FR | S | | W/L/T | SCORE |
| 09/11 | Bills | Р | 0 | 0 | 0 | 0.0 | 0.0 | 0 | 0 | 0 | 0 | 0 | 0 | 0 | 0 | 0 | 0 | 0 | 0 | 0 | 0 | 0 | 0 | 0 | 0 | 0 | W | 22-16+ |
| 09/17 | at Cowboys | Р | 0 | 0 | 0 | 0.0 | 0.0 | 0 | 0 | 0 | 0 | 0 | 0 | 0 | 0 | 0 | 0 | 0 | 0 | 0 | 0 | 0 | 0 | 0 | 0 | 0 | L | 10-30 |
| 09/24 | Patriots | Р | 0 | 0 | 0 | 0.0 | 0.0 | 0 | 0 | 0 | 0 | 0 | 0 | 0 | 0 | 0 | 0 | 0 | 0 | 0 | 0 | 0 | 0 | 0 | 0 | 0 | L | 10-15 |
| 10/01 | Chiefs | Р | 0 | 0 | 0 | 0.0 | 0.0 | 0 | 0 | 0 | 0 | 0 | 0 | 0 | 0 | 0 | 0 | 0 | 0 | 0 | 0 | 0 | 0 | 0 | 0 | 0 | L | 20-23 |
| 10/08 | at Broncos | Р | 0 | 0 | 0 | 0.0 | 0.0 | 0 | 0 | 0 | 0 | 0 | 0 | 0 | 0 | 0 | 0 | 0 | 0 | 0 | 0 | 0 | 0 | 1 | 0 | 0 | W | 31-21 |
| 10/15 | Eagles | Р | 0 | 0 | 0 | 0.0 | 0.0 | 0 | 0 | 0 | 0 | 0 | 0 | 0 | 0 | 0 | 0 | 0 | 0 | 1 | 1 | 0 | 0 | 0 | 0 | 0 | W | 20-14 |
| 10/29 | at Giants | Р | 0 | 0 | 0 | 0.0 | 0.0 | 0 | 0 | 0 | 0 | 0 | 0 | 0 | 0 | 0 | 0 | 0 | 0 | 1 | 0 | 1 | 0 | 0 | 0 | 0 | W | 13-10+ |
| 11/06 | Chargers | Р | 0 | 0 | 0 | 0.0 | 0.0 | 0 | 0 | 0 | 0 | 0 | 0 | 0 | 0 | 0 | 0 | 0 | 0 | 0 | 0 | 0 | 0 | 0 | 0 | 0 | L | 6-27 |
| 11/12 | at Raiders | Р | 0 | 0 | 0 | 0.0 | 0.0 | 0 | 0 | 0 | 0 | 0 | 0 | 0 | 0 | 0 | 0 | 0 | 0 | 1 | 1 | 0 | 0 | 0 | 0 | 0 | L | 12-16 |
| 11/19 | at Bills | | | | | | | | | | | II NO | NACT | IVE | LIST | - | | | | | | | | | | | L | 6-32 |
| 11/24 | Dolphins | | | | | | | | | | | I | NAC | TIVE | | | | | | | | | | | | | L | 13-34 |
| 12/03 | Falcons | Р | 0 | 0 | 0 | 0.0 | 0.0 | 0 | 0 | 0 | 0 | 0 | 0 | 0 | 0 | 0 | 0 | 0 | 0 | 0 | 0 | 0 | 0 | 0 | 0 | 0 | L | 8-13 |
| 12/10 | Texans | Р | 1 | 1 | 0 | 0.0 | 0.0 | 0 | 0 | 0 | 0 | 0 | 0 | 0 | 0 | 0 | 0 | 0 | 0 | 0 | 0 | 0 | 0 | 0 | 0 | 0 | W | 30-6 |
| 12/17 | at Dolphins | Р | 0 | 0 | 0 | 0.0 | 0.0 | 0 | 0 | 0 | 0 | 0 | 0 | 0 | 0 | 0 | 0 | 0 | 0 | 0 | 0 | 0 | 0 | 0 | 0 | 0 | L | 0-30 |
| 12/24 | Commanders | Р | 0 | 0 | 0 | 0.0 | 0.0 | 0 | 0 | 0 | 0 | 0 | 0 | 0 | 0 | 0 | 0 | 0 | 0 | 0 | 0 | 0 | 0 | 0 | 0 | 0 | W | 30-28 |
| 12/28 | at Browns | Р | 0 | 0 | 0 | 0.0 | 0.0 | 0 | 0 | 0 | 0 | 0 | 0 | 0 | 0 | 0 | 0 | 0 | 0 | 0 | 0 | 0 | 0 | 0 | 0 | 0 | L | 20-37 |
| 01/07 | at Patriots | Р | 0 | 0 | 0 | 0.0 | 0.0 | 0 | 0 | 0 | 0 | 0 | 0 | 0 | 0 | 0 | 0 | 0 | 0 | 0 | 0 | 0 | 0 | 0 | 0 | 0 | W | 17-3 |
| 2023 TO | OTALS | 15-0 | 1 | 1 | 0 | 0.0 | 0.0 | 0 | 0 | 0 | 0 | 0 | 0 | 0 | 0 | 0 | 0 | 0 | 0 | 3 | 2 | 1 | 0 | 1 | 0 | 0 | 7-10 | |

^{+ -} Overtime



1315

TAKEOFF

» Rookie wide reciever who signed with the Jets as a undrafted free agent (2024).

BEFORE THE NFL

- » Played six years at the collegiate level, beginning at Fordham in 2017 prior to transferring to Eastern Michigan in 2022 Did not compete in the 2022 campaign for Eastern Michigan.
 Appeared in 30 games at Fordham (2017-21), totaling 1,138 yards receiving and five touchdowns on 110 receptions.
- » Played in 13 games (six starts) for Eastern Michigan (2023), recording 27 receptions for 360 receiving yards, while adding two touchdowns.
- Participated in the Jets rookie minicamp (2024).

OFF THE FIELD

HOMETOWN CONNECTION: Attended the same high school Head Coach Robert Saleh attended, Fordson High School in Dearborn, MI.

| | | HAN | IZE EL- | ZAYAT'S | COLLEG | E RUSHIN | IG/RECE | IVING S | STATISTI | CS | | | |
|---------|---------------|-----|---------|---------|--------|----------|---------|---------|----------|-------|--------|----|----|
| | | | | | RU | SHING | | | | REC | EIVING | | |
| DATE | TEAM | GP | GS | NO. | YDS. | AVG. | LG | TD | NO. | YDS. | AVG. | LG | TD |
| 2017 | Fordham | 1 | 0 | 0 | 0 | 0.0 | 0 | 0 | 0 | 0 | 0.0 | 0 | 0 |
| 2018 | Fordham | 6 | 0 | 0 | 0 | 0.0 | 0 | 0 | 0 | 0 | 0.0 | 0 | 0 |
| 2019 | Fordham | 12 | 10 | 1 | 3 | 3.0 | 3 | 0 | 63 | 648 | 10.3 | 36 | 4 |
| 2020 | Fordham | 2 | 2 | 0 | 0 | 0.0 | 0 | 0 | 7 | 90 | 12.9 | 34 | 0 |
| 2021 | Fordham | 9 | 0 | 0 | 0 | 0.0 | 0 | 0 | 40 | 400 | 10.0 | 36 | 1 |
| 2022 | Eastern Mich. | 0 | 0 | 0 | 0 | 0.0 | 0 | 0 | 0 | 0 | 0.0 | 0 | 0 |
| 2023 | Eastern Mich. | 13 | 6 | 2 | 7 | 3.5 | 6 | 0 | 27 | 360 | 13.3 | 50 | 2 |
| TOTAL S | 3 | 43 | 18 | 3 | 10 | 3 3 | 6 | 0 | 137 | 1 498 | 10.9 | 50 | 7 |

| | | | IAWIZE EL | -ZAYAI'S | CULLEG | E KETU | IN STATE | 21162 | | | | |
|--------|---------------|------|-----------|----------|--------|--------|----------|-------|------------------|------|----|----|
| | | | KICKOFF | RETURNS | | | | | PUNT RETU | RNS | | |
| DATE | TEAM | RET. | YDS. | AVG. | LG | TD | NO. | FC | YDS. | AVG. | LG | TD |
| 2017 | Fordham | 0 | 0 | 0.0 | 0 | 0 | 0 | 0 | 0 | 0.0 | 0 | 0 |
| 2018 | Fordham | 2 | 35 | 17.5 | 22 | 0 | 0 | 0 | 0 | 0.0 | 0 | 0 |
| 2019 | Fordham | 0 | 0 | 0.0 | 0 | 0 | 0 | 0 | 0 | 0.0 | 0 | 0 |
| 2020 | Fordham | 0 | 0 | 0.0 | 0 | 0 | 0 | 0 | 0 | 0.0 | 0 | 0 |
| 2021 | Fordham | 0 | 0 | 0.0 | 0 | 0 | 0 | 0 | 0 | 0.0 | 0 | 0 |
| 2022 | Eastern Mich. | 0 | 0 | 0.0 | 0 | 0 | 0 | 0 | 0 | 0.0 | 0 | 0 |
| 2023 | Eastern Mich. | 9 | 208 | 23.1 | 96 | 1 | 13 | 0 | 142 | 10.9 | 29 | 0 |
| TOTALS | | 11 | 243 | 22.1 | 96 | 1 | 13 | 0 | 142 | 10.9 | 29 | 0 |





- **TAKEOFF**
- Entered the NFL as an undrafted free agent in 2022 (DET). Has spent time on the practice squad with DET (2022-23), PIT (2023), and Jets (2023).



FLIGHT PATH

2023 • DET, PIT, Jets • GP|GS|DNP|IA: 0|0|0|0

Started the season on the Lions practice squad • Joined the Steelers practice squad before signing with the Jets (practice squad) to end the season.

2022 • DET • 0|0|0|0

Spent the duration of the season on the Lions practice squad.

BEFORE THE NFL

- Played one season (2021) for Texas Christian University, and four seasons (2017-20) for Memphis at left tackle
- » Started all 12 game's at left tackle his senior year, giving him 37 consecutive starts to close his collegiate career One of two players on the offensive line to start each game of the season • 2021 Honorable-Mention Big 12 Offensive Newcomer of the Year.

14/17

OFF THE FIELD

- » A native of Nigeria, originally came to the United States to play basketball.
- Attended Davidson Academy (Nashville, Tenn.) where he played his first season of varsity football in 2016.
- Son of Chuma and Ifeoma Eze, both of whom live in Nigeria.
- » Has four siblings in Nigeria: Tuvia, Sandra, Stephanie and Precious.

| | | | | OBINNA EZE'S NFL REGULAR SEASON STATISTICS |
|--------|----------|----|----|--|
| DATE | TEAM | GP | GS | |
| 2022 | Lions | 0 | 0 | |
| 2023 | Lions | 0 | 0 | |
| 2023 | Steelers | 0 | 0 | |
| 2023 | TOTAL | 0 | 0 | |
| NFL TO | TALS | 0 | 0 | |



1315

TAKEOFF

» Rookie offensive tackle who entered the League as a first-round draft selection (11th overall) by the Jets (2024).

BEFORE THE NFL

- Three-year offensive lineman at Penn State, where he appeared in 29 games (21 starts).
 In 12 games (all starts) as a senior, allowed zero sacks in 382 pass blocking snaps Named the Rimington-Pace Big Ten Offensive Lineman of the Year and became Penn State's 44th consensus All-Ameircan and first offensive lineman to be named a consensus All-American • Served as a team captain his senior year.
- Limited to the first eight games (eight starts) due to injury his junior (2022), allowing zero sacks in 281 pass blocking snaps.
 In nine games (one start), as a sophmore (2021), helped guide the Penn State offense to 493 yards of total offense Earned an
- Academic All Big Ten honors.

ETS

OFF THE FIELD

COLLEGE DEGREE: Earned his bachelor's degree in supply chain and information systems from the Smeal College of Business.

| | | | | OLU FASHANU'S COLLEGE STATISTICS |
|--------|----------|----|----|----------------------------------|
| DATE | TEAM | GP | GS | |
| 2021 | Penn St. | 9 | 1 | |
| 2022 | Penn St. | 8 | 8 | |
| 2023 | Penn St. | 12 | 10 | |
| TOTALS | } | 29 | 19 | |



IETS

- **TAKEOFF**
- » Seventh-year tight end who entered the NFL by signing with the Jets as an UDFA (2017).
- » Re-joined the Jets as a free agent during training camp (2024).
- » Prónounced: FERK-sir
- » In 71 career games (four starts) with TEN (2018-21), ATL (2022), and DET (2023), has totaled 1,207 yards and five touchdowns on 115 receptions. Has three career fumble recoveries.
- Has appeared in eight career postseason games, with TEN (2019-21) and DET (2023) and totaled 97 yards on six receptions and two touchdowns.

2023 • NE

FLIGHT PATH

2023 • NE, DET • GP|GS|DNP|IA: 1|0|0|0

Appeared in one game with DET • Recorded eight yards on one reception in three post season appearances.

2022 • ATL • 10|1|0|6

Appeared in 10 games (one start) • Registered 94 yards on eight receptions.

2021 • TEN • 15|1|0|2

Appeared in 15 games (one start) • Tallied 291 yards and two touchdowns on 34 receptions • Added three fumble recoveries

2020 • TEN • 16|1|0|0

Appeared in a single-season best 16 games (one start) • Produced 387 yards and one touchdown on 39 receptions • Added 44 yards on two receptions in one playoff contest.

2019 • TEN • 15|1|0|1

Appeared in 15 games (one start) • Totaled 204 yards and one touchdown on 14 receptions • Made his postseason debut as he appeared in three playoff contests and recorded 45 yards and two touchdowns on three receptions.

2018 • TEN • 12|0|2|1

Appeared in all 12 games • Totaled 225 yards and one touchdown on 19 receptions.

2017 • Jets, KC • 0|0|0|0

Spent time on the practice squad.

| | | ANTHO | NY FIRK | SER'S NF | L REGULA | AR SEASO | N RUSH | ING/REC | CEIVING S | STATISTIC | S | | |
|--------|----------|-------|---------|----------|----------|----------|--------|---------|-----------|-----------|-------|----|----|
| | | | | | RECE | EIVING | | | | RUS | SHING | | |
| DATE | TEAM | GP | GS | NO. | YDS. | AVG. | LG | TD | NO. | YDS. | AVG. | LG | TD |
| 2017 | Chiefs | 0 | 0 | 0 | 0 | 0.0 | 0 | 0 | 0 | 0 | 0.0 | 0 | 0 |
| 2018 | Titans | 12 | 0 | 19 | 225 | 11.8 | 28 | 1 | 0 | 0 | 0.0 | 0 | 0 |
| 2019 | Titans | 15 | 1 | 14 | 204 | 14.6 | 39 | 1 | 0 | 0 | 0.0 | 0 | 0 |
| 2020 | Titans | 16 | 1 | 39 | 387 | 9.9 | 45 | 1 | 0 | 0 | 0.0 | 0 | 0 |
| 2021 | Titans | 15 | 1 | 34 | 291 | 8.6 | 24 | 2 | 0 | 0 | 0.0 | 0 | 0 |
| 2022 | Falcons | 11 | 1 | 9 | 100 | 11.1 | 22 | 0 | 0 | 0 | 0.0 | 0 | 0 |
| 2023 | Patriots | 0 | 0 | 0 | 0 | 0.0 | 0 | 0 | 0 | 0 | 0.0 | 0 | 0 |
| 2023 | Lions | 2 | 0 | 0 | 0 | 0.0 | 0 | 0 | 0 | 0 | 0.0 | 0 | 0 |
| 2023 | TOTAL | 2 | 0 | 0 | 0 | 0.0 | 0 | 0 | 0 | 0 | 0.0 | 0 | 0 |
| NFL TO | TALS | 71 | 4 | 115 | 1,207 | 10.5 | 45 | 5 | 0 | 0 | 0.0 | 0 | 0 |

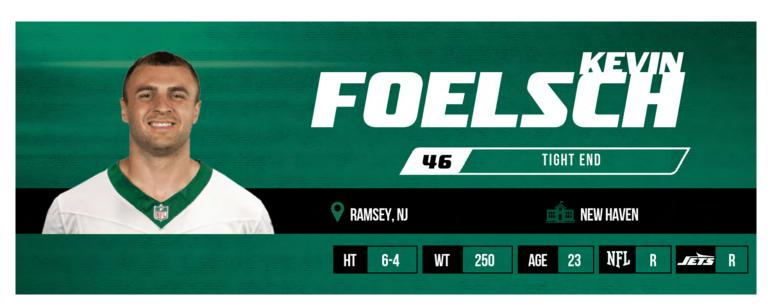
| | | ANIA | UNY FIR | INDEN D | | SEASUN | пиони | u/NEGE | VING ST | | | | |
|--------|--------|------|---------|---------|------|--------|-------|--------|---------|------|-------|----|----|
| | | | | | REC | EIVING | | | | RU | SHING | | |
| DATE | TEAM | GP | GS | NO. | YDS. | AVG. | LG | TD | NO. | YDS. | AVG. | LG | TD |
| 2017 | Chiefs | 0 | 0 | 0 | 0 | 0.0 | 0 | 0 | 0 | 0 | 0.0 | 0 | 0 |
| 2019 | Titans | 3 | 0 | 3 | 45 | 15.0 | 22t | 2 | 0 | 0 | 0.0 | 0 | 0 |
| 2020 | Titans | 1 | 0 | 2 | 44 | 22.0 | 35 | 0 | 0 | 0 | 0.0 | 0 | 0 |
| 2021 | Titans | 1 | 0 | 0 | 0 | 0.0 | 0 | 0 | 0 | 0 | 0.0 | 0 | 0 |
| 2023 | Lions | 3 | 0 | 1 | 8 | 8.0 | 8 | 0 | 0 | 0 | 0.0 | 0 | 0 |
| NFL TO | TALS | 8 | 0 | 6 | 97 | 16.2 | 35 | 2 | 0 | 0 | 0.0 | 0 | 0 |

2023 GAME-BY-GAME REGULAR-SEASON STATISTICS (PATRIOTS/LIONS)

| | | LU | LU UAIVIL | | | III OLITO | 011 017 | 11101100 |) (I AIIIIC | | <u> </u> | | | |
|---------|-------------|-----|-----------|------|--------|-----------|-----------|-------------|-------------|-------|----------|----|-----|-------|
| | | | | REC | EIVING | | | | KU | SHING | | | | |
| DATE | OPPONENT | P/S | NO. | YDS. | AVG. | LG | TD | NO. | YDS. | AVG. | LG | TD | W/L | SCORE |
| 09/17 | Dolphins | | | | | | ID NOT P | LAY | | | | | L | 17-24 |
| 09/24 | at Jets | | | | | | ID NOT P | LAY | | | | | W | 15-10 |
| 10/01 | at Cowboys | | | | | | ID NOT P | LAY | | | | | L | 3-38 |
| 10/08 | Saints | | | | | | ID NOT P | LAY | | | | | L | 0-34 |
| 10/15 | at Raiders | | | | | NO | OT ON ROS | STER | | | | | L | 17-21 |
| | | | | | | Went fro | m Patriot | s to Lions. | | | | | _ | |
| 10/22 | at Ravens | | | | | PR | ACTICE SO | QUAD | | | | | L | 6-38 |
| 10/30 | Raiders | | | | | PR | ACTICE SO | QUAD | | | | | W | 26-14 |
| 11/12 | at Chargers | | | | | PR | ACTICE SO | QUAD | | | | | W | 41-38 |
| 11/19 | Bears | | | | | PR | ACTICE SO | QUAD | | | | | W | 31-26 |
| 11/23 | Packers | | | | | PR | ACTICE SO | QUAD | | | | | L | 22-29 |
| 12/03 | at Saints | | | | | PR | ACTICE SO | QUAD | | | | | W | 33-28 |
| 12/10 | at Bears | | | | | PR | ACTICE SO | QUAD | | | | | L | 13-28 |
| 12/16 | Broncos | | | | | PR | ACTICE SO | QUAD | | | | | W | 42-17 |
| 12/24 | at Vikings | | | | | PR | ACTICE SO | QUAD | | | | | W | 30-24 |
| 12/30 | at Cowboys | Р | 0 | 0 | 0.0 | 0 | 0 | 0 | 0 | 0.0 | 0 | 0 | L | 19-20 |
| 01/07 | Vikings | | | | | PR | ACTICE S | QUAD | | | | | W | 30-20 |
| 2023 TO | DTALS | 1-0 | 0 | 0 | 0.0 | 0 | 0 | 0 | 0 | 0.0 | 0 | 0 | 8-8 | |

2023 GAME-BY-GAME POSTSEASON STATISTICS (LIONS)

| | | | | . W | | | _,,,,,,,,,,,,,,,,,,,,,,,,,,,,,,,,,,,,,, | 01711101 | .00 (=:0: | , | | | | |
|---------|------------|-----|-----|------|--------|----|---|----------|-----------|-------|----|----|-----|-------|
| | | | | REC | EIVING | | | | RUS | SHING | | | | |
| DATE | OPPONENT | P/S | NO. | YDS. | AVG. | LG | TD | NO. | YDS. | AVG. | LG | TD | W/L | SCORE |
| 01/14 | Rams | Р | 0 | 0 | 0.0 | 0 | 0 | 0 | 0 | 0.0 | 0 | 0 | W | 24-23 |
| 01/21 | Buccaneers | Р | 0 | 0 | 0.0 | 0 | 0 | 0 | 0 | 0.0 | 0 | 0 | W | 31-23 |
| 01/28 | at 49ers | Р | 1 | 8 | 8.0 | 8 | 0 | 0 | 0 | 0.0 | 0 | 0 | L | 31-34 |
| 2023 TO | 2 IATO | 3-0 | 1 | 8 | 8 N | 8 | Π | Π | Π | 0 0 | n | N | 2-1 | |



14/5

TAKEOFF

» Rookie tight end who signed with the Jets as an undrafted free agent (2024).

BEFORE THE NFL

- » Had a five-year career at the University of New Haven (2019-23) where he appeared in 46 games, recording 73 receptions for 660 receiving yards, while adding 16 touchdowns.


 **Note: The control of the control
- » As a senior with the New Haven Chargers (2022), started all 11 games and finished the year with 191 yards on 25 catches with five touchdowns, the second most among all receivers.
- As a junior (2021), started all 11 games at tight end, accumulating 151 yards on 16 completions with four touchdowns, while adding four tackles on special teams.
- » Did not play in 2020 due to the season being cancelled because of COVID-19.

OFF THE FIELD

JERSEY NATIVE: A Ramsey, NJ native who grew up 40 minutes away from the Jets training facility, played three years of varsity football for the Rams of Ramsey HS.

COLLEGE DEGREE: Earned his bachelor's degree in sports management with a minor in marketing in May 2023 from the University of New Haven.

| | | K | EVIN | F0 | ELS | CH' | s col | LLE | GE D | EFEN | VSIV | E ST | ΑT | STI | CS | | | | | | | | | | | |
|--------|----------------|------|------|-----|-----|-----|-------|-----|------|------|------|------|------|-----|-----|----|------|-----|-----|----|---|----|----|----|-----|----|
| | | | | | | TΑ | CKLES | | | | II. | HERO | EPTI | ONS | | | 0. F | UMB | | | | ST | | | MIS | C. |
| DATE | TEAM | GP G | S TK | S | Α | TFL | YDS | SK | YDS | QBH | NO | YDS | LG | TD | PD | FF | FR | TD | YDS | TK | S | A | FF | FR | S | Α |
| 2018 | Northern Ariz. | 10 | 0 2 | 2 | 0 | 0.0 | 0.0 | 0.0 | 0.0 | 0 | 0 | 0 | 0 | 0 | 0 | 0 | 0 | 0 | 0 | 0 | 0 | 0 | 0 | 0 | 0 | 0 |
| 2019 | Northern Ariz. | 12 | 0 3 | 1 | 2 | 0.0 | 0.0 | 0.0 | 0.0 | 0 | 0 | 0 | 0 | 0 | 0 | 0 | 0 | 0 | 0 | 0 | 0 | 0 | 0 | 0 | 0 | 0 |
| 2020 | Northern Ariz. | 4 | 0 8 | 3 | 5 | 2.0 | 14.0 | 0.0 | 0.0 | 0 | 0 | 0 | 0 | 0 | 0 | 0 | 0 | 0 | 0 | 0 | 0 | 0 | 0 | 0 | 0 | 0 |
| 2021 | Northern Ariz. | 9 | 3 17 | ' 6 | 11 | 0.0 | 0.0 | 0.0 | 0.0 | 1 | 1 | 21 | 21 | 0 | - 1 | 0 | 0 | 0 | 0 | 0 | 0 | 0 | 0 | 0 | 0 | 0 |
| 2022 | Northern Ariz. | 11 | 4 29 | 18 | 11 | 4.0 | 13.0 | 0.5 | 5.0 | 1 | 0 | 0 | 0 | 0 | - 1 | 0 | 0 | 0 | 0 | 0 | 0 | 0 | 0 | 0 | 0 | 0 |
| TOTALS | 3 | 46 | 7 59 | 30 | 29 | 6.0 | 27.0 | 0.5 | 5.0 | 2 | 1 | 21 | 21 | 0 | 2 | 0 | 0 | 0 | 0 | 0 | 0 | 0 | 0 | 0 | 0 | 0 |
| | | | | | | | | | | | | | | | | | | | | | | | | | | _ |



7/47

TAKEOFF

- » Fourth-year defensive lineman who was acquired by the Jets this offseason (2024).
- Drafted by AZ in the fourth round (114th overall) of the 2020 NFL Draft.
- In 56 career games (21 starts), has recorded 89 tackles, 12 tackles for loss, 3.5 sacks, seven quarterback hits, 27 QB pressures, three passes defensed, one forced fumble, and one fumble recovery.
- » Pronounced: LECK-ee FOH-too

FLIGHT PATH

2023 • AZ • GP|GS|DNP|IA: 11|9|0|1

Appeared in 11 games (nine starts) • Recorded 28 tackles, career highs in tackles for loss (five), and sacks (2.5), two quarterback hits, and nine QB pressures.

2022 • AZ • 17|9|0|0

Appeared in every game (nine starts) • Recorded 31 tackles, one tackle for loss, two quarterback hits, and three QB pressures, and one forced fumble.

2021 • AZ • 17|3|0|0

Appeared in every game (three starts) • Recorded 19 tackles, two tackles for loss, two quarterback pressures, three passes defensed, and one forced fumble.

2020 • AZ • 11|0|0|2

Appeared in 11 games, recording 11 tackles, four tackles for loss, 1.0 sack, three quarterback hits, and 13 QB pressures.

OF NOTE

RUGBY STAR: Rugby was a big deal in the Fotu family. Leki's older brothers, Joe and Anthony, each played for the USA Rugby High School Boys All-American team, and he would soon follow in their footsteps. Before his junior year of high school, Fotu traveled to London, England to play for the U-18 Wasps, a Premiership Rugby team. After playing both rugby and football in high school, it looked as though Fotu could have a successful professional career in either sport. After discussing it with his family, he decided to pursue football, earning a scholarship to Utah State, and eventually being drafted in the fourth round of the 2020 NFL Draft by the Arizona Cardinals.

| | | | LEK | FO | TU | 'S N | IFL | REGU | LAF | R SEA | SON | DE | FENS | IVE | ST | ATI | STI | CS | | | | | | | | | |
|------|-----------|----|-----|----|----|------|-----|-------|-----|-------|-----|----|-------|------|-----|-----|-----|------|-----|-----|----|---|----|----|----|-----|----|
| | | | | | | | ΤA | CKLES | 3 | | | | NTERC | EPTI | ONS | | | 0. F | UME | 3 | | | ST | | | MIS | SC |
| DATE | TEAM | GP | GS | TK | S | Α | TFL | YDS | SK | YDS | QBH | NO | YDS | LG | TD | PD | FF | FR | TD | YDS | TK | S | Α | FF | FR | S | Α |
| 2020 | Cardinals | 11 | 0 | 11 | 6 | 5 | 4 | 13 | 1.0 | 8.0 | 3 | 0 | 0 | 0 | 0 | 0 | 0 | 0 | 0 | 0 | 0 | 0 | 0 | 0 | 0 | 0 | 0 |
| 2021 | Cardinals | 17 | 3 | 19 | 8 | 11 | 2 | 0 | 0.0 | 0.0 | 0 | 0 | 0 | 0 | 0 | 3 | 1 | 0 | 0 | 0 | 0 | 0 | 0 | 0 | 0 | 0 | 0 |
| 2022 | Cardinals | 17 | 9 | 31 | 13 | 18 | 1 | 2 | 0.0 | 0.0 | 2 | 0 | 0 | 0 | 0 | 0 | 0 | - 1 | 0 | 0 | 0 | 0 | 0 | 0 | 0 | 0 | 0 |
| 2023 | Cardinals | 11 | 9 | 28 | 15 | 13 | 5 | 18 | 2.5 | 14.0 | 2 | 0 | 0 | 0 | 0 | 0 | 0 | 0 | 0 | 0 | 0 | 0 | 0 | 0 | 0 | 0 | 0 |
| | TALS | 56 | 21 | 89 | 42 | 47 | 12 | 33 | 3.5 | 22.0 | 7 | 0 | 0 | 0 | 0 | 3 | 1 | 1 | 0 | 0 | 0 | 0 | 0 | 0 | 0 | 0 | 0 |

2023 GAME-BY-GAME REGULAR-SEASON STATISTICS (CARDINALS)

| | | | | | | TA | CKLES | | | | IN | ERCE | PΠ | ONS | | | 0. F | ÙMB | | | Ś | Γ | | N | IISO |) | | |
|---------|---------------|------|----|----|----|-----|-------|-----|------|-------|------|--------|------|------|-----|------|------|-----|-----|----|-----|----|----|---|------|---|------|-------|
| DATE | OPPONENT | P/S | TK | S | Α | SK | YDS | TFL | YDS | QBH | NO | YDS | LG | TD | PD | FF | FR | TD | YDS | TK | SF | FF | FR | | S | Α | W/L | SCORE |
| 09/10 | at Commanders | S | 1 | 1 | 0 | 1.0 | 1.0 | 1 | 1 | 0 | 0 | 0 | 0 | 0 | 0 | 0 | 0 | 0 | 0 | 0 | 0 (| 0 | (|) | 0 | 0 | L | 16-20 |
| 09/17 | Giants | | | | | | | | | [LEG | ACY] | INJU | RED | /DID | NO | T PL | .AY | | | | | | | | | | L | 28-31 |
| 09/24 | Cowboys | S | 1 | 0 | 1 | 0.0 | 0.0 | 0 | 0 | 0 | 0 | 0 | 0 | 0 | 0 | 0 | 0 | 0 | 0 | 0 | 0 (| 0 | (|) | 0 | 0 | W | 28-16 |
| 10/01 | at 49ers | S | 4 | 2 | 2 | 0.0 | 0.0 | 0 | 0 | 0 | 0 | 0 | 0 | 0 | 0 | 0 | 0 | 0 | 0 | 0 | 0 (| 0 | (|) | 0 | 0 | L | 16-35 |
| 10/08 | Bengals | S | 3 | 2 | 1 | 0.0 | 0.0 | 0 | 0 | 0 | 0 | 0 | 0 | 0 | 0 | 0 | 0 | 0 | 0 | 0 | 0 (| 0 | (|) | 0 | 0 | L | 20-34 |
| 10/15 | at Rams | Р | 2 | 1 | 1 | 0.0 | 0.0 | 0 | 0 | 0 | 0 | 0 | 0 | 0 | 0 | 0 | 0 | 0 | 0 | 0 | 0 (| 0 | (|) | 0 | 0 | L | 9-26 |
| 10/22 | at Seahawks | S | 3 | 2 | 1 | 0.0 | 0.0 | 0 | 0 | 0 | 0 | 0 | 0 | 0 | 0 | 0 | 0 | 0 | 0 | 0 | 0 (| 0 | (|) | 0 | 0 | L | 10-20 |
| 10/29 | Ravens | S | 1 | 0 | 1 | 0.0 | 0.0 | 0 | 0 | 0 | 0 | 0 | 0 | 0 | 0 | 0 | 0 | 0 | 0 | 0 | 0 (| 0 | (|) | 0 | 0 | L | 24-31 |
| 11/05 | at Browns | S | 5 | 3 | 2 | 0.5 | 3.0 | 2 | 7 | 1 | 0 | 0 | 0 | 0 | 0 | 0 | 0 | 0 | 0 | 0 | 0 (| 0 | (|) | 0 | 0 | L | 0-27 |
| 11/12 | Falcons | S | 1 | 0 | 1 | 0.0 | 0.0 | 0 | 0 | 0 | 0 | 0 | 0 | 0 | 0 | 0 | 0 | 0 | 0 | 0 | 0 (| 0 | (|) | 0 | 0 | W | 25-23 |
| 11/19 | at Texans | S | 4 | 4 | 0 | 1.0 | 10.0 | 2 | 10 | 1 | 0 | 0 | 0 | 0 | 0 | 0 | 0 | 0 | 0 | 0 | 0 (| 0 | (|) | 0 | 0 | L | 16-21 |
| 11/26 | Rams | | | | | | | | | | IN | JURE | DΚ | ESEF | ٧É | | | | · | | | | | • | | | L | 14-37 |
| 12/03 | at Steelers | | | | | | | | | | IN | JURE | DΚ | ESEF | VΕ | | | | | | | | | | | | W | 24-10 |
| 12/17 | 49ers | | | | | | | | | | IN | JURE | DΚ | ESER | ΝE | | | | | | | | | | | | L | 29-45 |
| 12/24 | at Bears | | | | | | | | | | IN | JURE | DΚ | ESER | ΝE | | | | | | | | | | | | L | 16-27 |
| 12/31 | at Eagles | | | | | | | | INJU | RED R | ESER | VE - [|)ESI | GNA | TED | FOF | R RE | TUR | N | | | | | | | | W | 35-31 |
| 01/07 | Seahawks | Р | 3 | 0 | 3 | 0.0 | 0.0 | 0 | 0 | 0 | 0 | 0 | 0 | 0 | 0 | 0 | 0 | 0 | 0 | 0 | 0 (| 0 | (|) | 0 | 0 | L | 20-21 |
| 2023 TO | TALS | 11-9 | 28 | 15 | 13 | 2.5 | 14.0 | 5 | 18 | 2 | 0 | 0 | 0 | 0 | 0 | 0 | 0 | 0 | 0 | 0 | 0 (| 0 | (| | 0 | 0 | 4-13 | |



ETS

TAKEOFF

- Third-year cornerback who was selected by the Jets in the first round (fourth overall) of the 2022 NFL Draft.
- » In 33 games (all starts) for the Jets, has registered 132 tackles, five tackles for loss, 32 passes defensed, one forced fumble, one QB hit, two quarterback pressures, and two interceptions.
- » Earned Defensive Rookie of the Year, First Team All-Pro recognition, and Pro Bowl honors during his rookie season (2022) Became the first All-Pro rookie in franchise history, the youngest Pro Bowler in team history and the first rookie to start the Pro Bowl at cornerback since 1981, and one of only 13 rookies to start on defense since 1970 Earned First Team All-Pro recognition and a Pro Bowl selection again during his second season (2023).

2023 • Jets

FLIGHT PATH

2023 • Jets • GP|GS|DNP|IA: 16|16|0|1

Became the first cornerback since the merger (1970) to be named First Team All-Pro in each of his first two seasons • One of 17 position players since 2010 to make the Pro Bowl in each of his first two seasons, and one of five to be named a starter • Appeared in 16 games (all starts) • Recorded 57 tackles, 12 passes defensed, and one forced fumble • Season high three passes defensed Week Nine vs. LAC • Named to the 2024 Pro Bowl.

2022 • Jets • 17|17|0|0

Selected as Defensive Rookie of the Year - the fifth in Jets history, First Team All-Pro - first rookie in team history, and youngest Jets Pro Bowler and the first rookie to start at cornerback since 1981 • Started all 17 games as part of a defense that finished fourth in total defense, allowing 4.8 yards per play, the second-best total in the NFL, and a secondary that held opposing QBs to an 80.5 rating (second best) and a 62.4% completion percentage (ninth) • Registered a League-high 20 passes defensed, in addition to 75 tackles, three tackles for loss, one quarterback hit, and two interceptions • Named Pepsi Zero Rookie of the Week three times (Weeks Five, Seven, and Nine) and AFC Defensive Player of the Week (Week Seven) • Finished the season first in the NFL in reception percentage allowed (45.9%), yards allowed (361), and passer rating allowed (53.9), among all corners with at least 500 coverage snaps.

IFT5

OFF THE FIELD

A1 SAUCE: Curtez Harris, his little league football coach, expanded on an early nickname "A1" and called him, "A1 Sauce Sweet Feet Gardner." Gardner has since shortened the nickname to "Sauce."

"My personal meaning is a level of confidence," he said during the pre-draft process. "When I'm on and off the field, I make sure I've got the sauce. That just keeps me going. When I'm in my little calm mood, it's just me being Ahmad. The Sauce is within me, so I'm always Sauce. I have to know when to flip the switch up and turn the switch off."

OF NOTE

NÓ TOUCHDOWNS ALLOWED: Three-year starter at Cincinnati who finished his career with 99 tackles, five tackles for loss, 3.5 sacks, nine interceptions, including two returned for touchdowns, 18 passes defensed, and a forced fumble, while also scoring another touchdown on a blocked field goal return • Over 1,000+ collegiate coverage snaps, did not allow a touchdown for a defense that ranked in the top three in pass efficiency allowed in each of his last two seasons • One of two players in FBS with at least three interceptions in each season from 2019-21.

In his final season with the Bearcats (2021), started all 14 games as Cincinnati advanced to the FBS Playoffs following a 13-0 regular season

• Named a consensus First Team All-American and only the second unanimous AAC Defensive Player of the Year, the second-such honor in

league history as well as a Jim Thorpe Award semifinalist • For the season, allowed only 13 receptions for 117 yards, and finished with 40 tackles, three sacks, three interceptions, four passes defensed, and a forced fumble.

STATS PACK

PRO BÓWL STARTER: The first cornerback since the merger to be named First Team All pro in each of his first two seasons (2022-23), Sauce Gardner has also been selected as a Pro Bowl starter in each of his first two seasons. Since 2010, only 17 position players have made the Pro Bowl in each of their first two seasons, while only five others were named starters in each of their first two Pro Bowls.

| | PRO BOWL SELECTIONS IN EACH OF | FIRST TWO SEASONS SIN | NCE 2010 | |
|---------|--------------------------------|-------------------------|----------|--------|
| Year | Player | Team | Ages | Starts |
| 2022-23 | Sauce Gardner | Jets | 22-23 | 2 |
| 2021-22 | Ja'Marr Chase | CIN | 21-22 | 1 |
| 2021-22 | Micah Parsons | DAL | 22-23 | 2 |
| 2020-21 | Justin Jefferson | MIN | 21-22 | 0 |
| 2018-19 | Quenton Nelson | IND | 22-23 | 1 |
| 2017-18 | Alvin Kamara | NO | 22-23 | 0 |
| 2015-16 | Amari Cooper | DAL | 21-22 | 2 |
| 2015-16 | Marcus Peters | KC | 22-23 | 2 |
| 2014-15 | Odell Beckham Jr. | NYG | 22-23 | 2 |
| 2014-15 | Aaron Donald | SL | 23-24 | 1 |
| 2014-15 | Zack Martin | DAL | 24-25 | 1 |
| 2013-14 | Kyle Long | CHI | 25-26 | 1 |
| 2013-14 | Russell Wilson | SEA | 24-25 | 0 |
| 2012-13 | Andrew Luck | IND | 23-24 | 1 |
| 2011-12 | A.J. Green | CIN | 23-24 | 1 |
| 2011-12 | Von Miller | DEN | 22-23 | 2 |
| 2010-11 | Maurkice Pouncey | PIT | 21-22 | 1 |

(according to Next Gen Stats)

LOW TARGETS: Among the 49 corners that played 300+ snaps as an outside corner in 2023, Sauce Gardner had the lowest targeted percentage. When targeted, he allowed the second fewest receiving yards per coverage snaps and the third fewest receptions per snap.

| | | LOWEST TA | RGET PC1 | T. PER C | OVERAGE SNAP | 2023 SI | EASON | | | |
|----|----------------|-----------|------------|----------|--------------|---------|-------|----|-----|-------|
| Rk | Player | Team | Snps | Tgts | Tgt% | Rec | Rec/S | Rk | Yds | Yds/s |
| 1. | Sauce Gardner | Jets | 430 | 53 | 12.33% | 30 | 0.070 | 3 | 325 | 0.76 |
| 2. | Steven Nelson | HST | 503 | 64 | 12.72% | 38 | 0.076 | 4 | 596 | 1.18 |
| 3. | Jaylon Johnson | CHI | 422 | 55 | 13.03% | 32 | 0.076 | 5 | 275 | 0.65 |
| 4. | Derek Stingley | HST | 312 | 41 | 13.14% | 21 | 0.067 | 2 | 320 | 1.03 |
| 5. | Joey Porter | PIT | 386 | 54 | 13.99% | 24 | 0.062 | 1 | 350 | 0.91 |

(min. 300 coverage snaps as an outside corner; according to Next Gen Stats)

FIVE+ TARGET GAMES: Since the start of his career, Sauce Gardner has been targeted five or more times in 12 games. In those 12 games, he has allowed 30 or more yards just four times (33.3%), the best rate in the NFL.

| | | FIVE+ TARGET GAMES SIN | CE 2022 | | |
|----|-----------------|--------------------------|---------|-----|--------|
| Rk | Player | Team | Gms | 30+ | Pct |
| 1. | Sauce Gardner | Jets | 12 | 4 | 33.3% |
| 2. | L'Jarius Sneed | KC | 11 | 5 | 45.45% |
| 3. | Kristian Fulton | TEN | 13 | 6 | 46.15% |
| 4. | D.J. Reed | Jets | 17 | 8 | 47.06% |
| 5. | Denzel Ward | CLV | 14 | 7 | 50.00% |

(outside cornerbacks; according to Next Gen Stats)

| | | SA | UCE | GAR | DN | ER' | S NI | L RE | GU | LAR | SEAS | ON | DEF | ENSI | VE | STA | TIS | TIC | S | | | | | | | | |
|--------|------|----|-----|-----|----|-----|------|-------|-----|-----|------|----|------|-------|-----|-----|-----|------|-----|-----|----|---|----|----|----|-----|---|
| | | | | | | | TA | CKLES | | | | | NTER | CEPTI | ONS | | | 0. F | UME | } | | | ST | | | MIS | C |
| DATE | TEAM | GP | GS | TK | S | Α | TFL | YDS | SK | YDS | QBH | ИО | YDS | LG | TD | PD | FF | FR | TD | YDS | TK | S | Α | FF | FR | S | Α |
| 2022 | Jets | 17 | 17 | 75 | 51 | 24 | 3 | 3 | 0.0 | 0.0 | 1 | 2 | 54 | 35t | 1 | 20 | 0 | 0 | 0 | 0 | 0 | 0 | 0 | 0 | 0 | 0 | 0 |
| 2023 | Jets | 16 | 16 | 57 | 41 | 16 | 2 | 3 | 0.0 | 0.0 | 0 | 0 | 0 | 0 | 0 | 12 | 1 | 0 | 0 | 0 | 0 | 0 | 0 | 0 | 0 | 0 | 0 |
| NFL TO | TALS | 33 | 33 | 132 | 92 | 40 | 5 | 6 | 0.0 | 0.0 | 1 | 2 | 54 | 35T | 1 | 32 | 1 | 0 | 0 | 0 | 0 | 0 | 0 | 0 | 0 | 0 | 0 |

2023 GAME-BY-GAME REGULAR-SEASON STATISTICS (JETS)

| | | | | | | | | | / \\\\ | HEC | | 111 0 | | | | | | | | υ, | | | | | | _ | | |
|---------|-------------|-------|----|----|----|-----|-------|-----|--------|-----|-----|-------|-------------|------|-----|----|------|------|-----|----|---|----|----|----|-----|---|------|--------|
| | | | | | | IΑ | CKLES | 5 | | | IIN | TERC | :PII | UN3 | | | 0. F | JIMB | | | | ST | | | MIS | U | | |
| DATE | OPPONENT | P/S | TK | S | A | SK | YDS | TFL | YDS | QBH | NO | YDS | LG | TD | PD | FF | FR | TD | YDS | TK | S | Α | FF | FR | S | A | W/L | SCORE |
| 09/11 | Bills | S | 3 | 2 | 1 | 0.0 | 0.0 | 0 | 0 | 0 | 0 | 0 | 0 | 0 | 0 | 0 | 0 | 0 | 0 | 0 | 0 | 0 | 0 | 0 | 0 | 0 | W | 22-16+ |
| 09/17 | at Cowboys | S | 6 | 4 | 2 | 0.0 | 0.0 | 0 | 0 | 0 | 0 | 0 | 0 | 0 | 1 | 1 | 0 | 0 | 0 | 0 | 0 | 0 | 0 | 0 | 0 | 0 | L | 10-30 |
| 09/24 | Patriots | S | 3 | 1 | 2 | 0.0 | 0.0 | 0 | 0 | 0 | 0 | 0 | 0 | 0 | 0 | 0 | 0 | 0 | 0 | 0 | 0 | 0 | 0 | 0 | 0 | 0 | L | 10-15 |
| 10/01 | Chiefs | S | 3 | 2 | 1 | 0.0 | 0.0 | 0 | 0 | 0 | 0 | 0 | 0 | 0 | 0 | 0 | 0 | 0 | 0 | 0 | 0 | 0 | 0 | 0 | 0 | 0 | L | 20-23 |
| 10/08 | at Broncos | S | 5 | 4 | 1 | 0.0 | 0.0 | 0 | 0 | 0 | 0 | 0 | 0 | 0 | 2 | 0 | 0 | 0 | 0 | 0 | 0 | 0 | 0 | 0 | 0 | 0 | W | 31-21 |
| 10/15 | Eagles | | | | | | | | | | (| NI NC | ACTI | VE L | IST | | | | | | | | | | | | W | 20-14 |
| 10/29 | at Giants | S | 4 | 4 | 0 | 0.0 | 0.0 | 1 | 1 | 0 | 0 | 0 | 0 | 0 | 0 | 0 | 0 | 0 | 0 | 0 | 0 | 0 | 0 | 0 | 0 | 0 | W | 13-10+ |
| 11/06 | Chargers | S | 2 | 2 | 0 | 0.0 | 0.0 | 0 | 0 | 0 | 0 | 0 | 0 | 0 | 3 | 0 | 0 | 0 | 0 | 0 | 0 | 0 | 0 | 0 | 0 | 0 | L | 6-27 |
| 11/12 | at Raiders | S | 5 | 4 | 1 | 0.0 | 0.0 | 0 | 0 | 0 | 0 | 0 | 0 | 0 | 0 | 0 | 0 | 0 | 0 | 0 | 0 | 0 | 0 | 0 | 0 | 0 | L | 12-16 |
| 11/19 | at Bills | S | 2 | 2 | 0 | 0.0 | 0.0 | 0 | 0 | 0 | 0 | 0 | 0 | 0 | 1 | 0 | 0 | 0 | 0 | 0 | 0 | 0 | 0 | 0 | 0 | 0 | L | 6-32 |
| 11/24 | Dolphins | S | 6 | 2 | 4 | 0.0 | 0.0 | 0 | 0 | 0 | 0 | 0 | 0 | 0 | 1 | 0 | 0 | 0 | 0 | 0 | 0 | 0 | 0 | 0 | 0 | 0 | L | 13-34 |
| 12/03 | Falcons | S | 4 | 3 | 1 | 0.0 | 0.0 | 0 | 0 | 0 | 0 | 0 | 0 | 0 | 0 | 0 | 0 | 0 | 0 | 0 | 0 | 0 | 0 | 0 | 0 | 0 | L | 8-13 |
| 12/10 | Texans | S | 4 | 3 | 1 | 0.0 | 0.0 | 1 | 2 | 0 | 0 | 0 | 0 | 0 | 2 | 0 | 0 | 0 | 0 | 0 | 0 | 0 | 0 | 0 | 0 | 0 | W | 30-6 |
| 12/17 | at Dolphins | S | 3 | 2 | 1 | 0.0 | 0.0 | 0 | 0 | 0 | 0 | 0 | 0 | 0 | 0 | 0 | 0 | 0 | 0 | 0 | 0 | 0 | 0 | 0 | 0 | 0 | L | 0-30 |
| 12/24 | Commanders | S | 2 | 2 | 0 | 0.0 | 0.0 | 0 | 0 | 0 | 0 | 0 | 0 | 0 | 0 | 0 | 0 | 0 | 0 | 0 | 0 | 0 | 0 | 0 | 0 | 0 | W | 30-28 |
| 12/28 | at Browns | S | 1 | 1 | 0 | 0.0 | 0.0 | 0 | 0 | 0 | 0 | 0 | 0 | 0 | 1 | 0 | 0 | 0 | 0 | 0 | 0 | 0 | 0 | 0 | 0 | 0 | L | 20-37 |
| 01/07 | at Patriots | S | 4 | 3 | 1 | 0.0 | 0.0 | 0 | 0 | 0 | 0 | 0 | 0 | 0 | 1 | 0 | 0 | 0 | 0 | 0 | 0 | 0 | 0 | 0 | 0 | 0 | W | 17-3 |
| 2023 TO | TALS | 16-16 | 57 | 41 | 16 | 0.0 | 0.0 | 2 | 3 | 0 | 0 | 0 | 0 | 0 | 12 | 1 | 0 | 0 | 0 | 0 | 0 | 0 | 0 | 0 | 0 | 0 | 7-10 | |







14/17

TAKEOFF

- » Second-year wide receiver who signed with the New York Jets as an undrafted free agent (2023).
- » In 17 career games (three starts), has returned 33 punts for 319 yards and a touchdown and 22 kicks for 511 yards, while adding 229 yards on 21 receptions and 68 yards and one touchdown on eight carries.

FLIGHT PATH

2023 • Jets • GP|GS|DNP|IA: 17|3|0|0

Appeared in every game (three starts), returning 33 punts for 319 yards and a touchdown and 22 kicks for 511 yards, while adding 229 yards on 21 receptions and 68 yards and one touchdown on eight carries • Named AFC Special Teams Player of the Week and AFC Rookie of the Week for Week One after returning two punts for 66 yards, including a game-winning overtime touchdown, and two kicks for 46 yards. Became the 14th player and seventh rookie in Jets history to record a reception, rush, punt return, and kick return in a single game Week Four vs. KC • Career high 77 receiving yards Week 13 vs. ATL.

STATS PACK

ONE OF FOUR: Undrafted wide receiver Xavier Gipson was one of four rookies in the NFL last season (2023) to record at least one reception, one rush, one kickoff return, and one punt return in the same game, and did so four times, the most in the NFL.

| | REC, RUSH, KR, PR IN SAME GAME 2023 SEASON | | | | | | | | | |
|----|--|------|-----|--|--|--|--|--|--|--|
| Rk | Player | Team | No. | | | | | | | |
| 1. | Xavier Gipson | Jets | 4 | | | | | | | |
| 2. | Derius Davis | LAC | 3 | | | | | | | |
| 3. | Marvin Mims Jr. | DEN | 2 | | | | | | | |
| 4. | Tank Dell | HST | 1 | | | | | | | |

(among rookies, according to Tru Media)

| | REC, RUSI | I, KR, PR IN THE SAME GAME JETS HIS | STORY | |
|----|-----------------|---------------------------------------|-------|-----|
| Rk | Player | Team | Year | No. |
| 1. | Xavier Gipson | Jets | 2023 | 4 |
| 2. | JoJo Natson | Jets | 2017 | 1 |
| 3. | Leon Washington | Jets | 2006 | 1 |

(among rookies, according to Tru Media)

EARLY IMPACT: In addition to being one of four rookies last season (2023) to have recorded a kickoff return, punt return, reception, and rush in the same game, Gipson joined Marvin Mims Jr. (kickoff return TD) as the only rookies to score a return touchdown and a scrimmage touchdown last season, and one of 19 to do so since 2015.

| | XAVIER GIPSON'S NFL REGULAR SEASON RUSHING/RECEIVING STATISTICS | | | | | | | | | | | | |
|--------|---|----|----|-----|------|------|----|----|-----|------|------|----|----|
| | RECEIVING RUSHING | | | | | | | | | | | | |
| DATE | TEAM | GP | GS | NO. | YDS. | AVG. | LG | TD | NO. | YDS. | AVG. | LG | TD |
| 2023 | Jets | 17 | 3 | 21 | 229 | 10.9 | 36 | 0 | 8 | 68 | 8.5 | 18 | 1 |
| NFL TO | TALS | 17 | 3 | 21 | 229 | 10.9 | 36 | 0 | 8 | 68 | 8.5 | 18 | 1 |

| | XAVIER GIPSON'S NFL REGULAR SEASON RETURN STATISTICS | | | | | | | | | | | |
|--------|--|------|------|------|----|----|-----|----|------|------|-----|----|
| | KICKOFF RETURNS PUNT RETURNS | | | | | | | | | | | |
| DATE | TEAM | RET. | YDS. | AVG. | LG | TD | NO. | FC | YDS. | AVG. | LG | TD |
| 2023 | Jets | 22 | 511 | 23.2 | 34 | 0 | 33 | 30 | 319 | 9.7 | 65t | 1 |
| NFL TO | NFL TOTALS 22 511 23.2 34 0 33 30 319 9.7 65T 1 | | | | | | | | | | | |

2023 GAME-BY-GAME REGULAR-SEASON STATISTICS (JETS)

| | | | LULU | | | - 40 - 711 | CENTO | 711 0 1711 | 101100 (0 | | | | |
|---------|--------------|------|------|------|--------|------------|-------|------------|-----------|------|----|--------|--------|
| | | | | KEU | EIVING | | | | KUS | HING | | | |
| DATE | OPPONENT | P/S | NO. | YDS. | AVG. | LG | TD | NO. | YDS. | AVG. | LG | TD W/L | SCORE |
| 09/11 | Bills | Р | 0 | 0 | 0.0 | 0 | 0 | 0 | 0 | 0.0 | 0 | 0 W | 22-16+ |
| 09/17 | at Cowboys | Р | 0 | 0 | 0.0 | 0 | 0 | 0 | 0 | 0.0 | 0 | 0 L | 10-30 |
| 09/24 | Patriots | Р | 0 | 0 | 0.0 | 0 | 0 | 0 | 0 | 0.0 | 0 | 0 L | 10-15 |
| 10/01 | Chiefs | Р | 1 | 4 | 4.0 | 4 | 0 | 2 | 13 | 6.5 | 14 | 0 L | 20-23 |
| 10/08 | at Broncos | Р | 0 | 0 | 0.0 | 0 | 0 | 0 | 0 | 0.0 | 0 | 0 W | 31-21 |
| 10/15 | Eagles | Р | 0 | 0 | 0.0 | 0 | 0 | 1 | 18 | 18.0 | 18 | 0 W | 20-14 |
| 10/29 | at Giants | Р | 0 | 0 | 0.0 | 0 | 0 | 1 | 3 | 3.0 | 3 | 0 W | 13-10+ |
| 11/06 | Chargers | Р | 2 | 32 | 16.0 | 19 | 0 | 0 | 0 | 0.0 | 0 | 0 L | 6-27 |
| 11/12 | at Raiders | Р | 1 | 24 | 24.0 | 24 | 0 | 0 | 0 | 0.0 | 0 | 0 L | 12-16 |
| 11/19 | at Bills | S | 1 | 7 | 7.0 | 7 | 0 | 0 | 0 | 0.0 | 0 | 0 L | 6-32 |
| 11/24 | Dolphins | Р | 2 | 15 | 7.5 | 8 | 0 | 0 | 0 | 0.0 | 0 | 0 L | 13-34 |
| 12/03 | Falcons | Р | 5 | 77 | 15.4 | 36 | 0 | 1 | 1 | 1.0 | 1 | 0 L | 8-13 |
| 12/10 | Texans | Р | 1 | 3 | 3.0 | 3 | 0 | 1 | 9 | 9.0 | 9t | 1 W | 30-6 |
| 12/17 | at Dolphins | Р | 2 | 29 | 14.5 | 21 | 0 | 0 | 0 | 0.0 | 0 | 0 L | 0-30 |
| 12/24 | Commanders | S | 1 | 1 | 1.0 | 1 | 0 | 1 | 16 | 16.0 | 16 | 0 W | 30-28 |
| 12/28 | at Browns | Р | 4 | 33 | 8.3 | 15 | 0 | 1 | 8 | 8.0 | 8 | 0 L | 20-37 |
| 01/07 | at Patriots | S | 1 | 4 | 4.0 | 4 | 0 | 0 | 0 | 0.0 | 0 | 0 W | 17-3 |
| 2023 TO | OTALS | 17-3 | 21 | 229 | 10.9 | 36 | 0 | 8 | 68 | 8.5 | 18 | 1 7-10 | |

^{+ -} Overtime

2023 GAME-BY-GAME REGULAR-SEASON STATISTICS (JETS)

| | | | | KICKOFF | RETURNS | 3 | | | | PUNT RET | URNS | | | | |
|---------|-------------|------|-----|---------|---------|----|----|----|----|----------|------|-----|----|------|--------|
| DATE | OPPONENT | P/S | RET | YDS | AVG | LG | TD | NO | FC | YDS | AVG | LG | TD | W/L | SCORE |
| 09/11 | Bills | Р | 2 | 46 | 23.0 | 28 | 0 | 2 | 1 | 66 | 33.0 | 65t | 1 | W | 22-16+ |
| 09/17 | at Cowboys | Р | 0 | 0 | 0.0 | 0 | 0 | 1 | 2 | 7 | 7.0 | 7 | 0 | L | 10-30 |
| 09/24 | Patriots | Р | 2 | 55 | 27.5 | 30 | 0 | 4 | 2 | 39 | 9.8 | 18 | 0 | L | 10-15 |
| 10/01 | Chiefs | Р | 1 | 22 | 22.0 | 22 | 0 | 1 | 1 | 11 | 11.0 | 11 | 0 | L | 20-23 |
| 10/08 | at Broncos | Р | 1 | 20 | 20.0 | 20 | 0 | 2 | 1 | 14 | 7.0 | 14 | 0 | W | 31-21 |
| 10/15 | Eagles | Р | 0 | 0 | 0.0 | 0 | 0 | 0 | 0 | 0 | 0.0 | 0 | 0 | W | 20-14 |
| 10/29 | at Giants | Р | 1 | 22 | 22.0 | 22 | 0 | 3 | 3 | 20 | 6.7 | 10 | 0 | W | 13-10+ |
| 11/06 | Chargers | Р | 0 | 0 | 0.0 | 0 | 0 | 3 | 3 | 8 | 2.7 | 8 | 0 | L | 6-27 |
| 11/12 | at Raiders | Р | 1 | 14 | 14.0 | 14 | 0 | 1 | 2 | 5 | 5.0 | 5 | 0 | L | 12-16 |
| 11/19 | at Bills | S | 4 | 76 | 19.0 | 28 | 0 | 0 | 1 | 0 | 0.0 | 0 | 0 | L | 6-32 |
| 11/24 | Dolphins | Р | 1 | 28 | 28.0 | 28 | 0 | 0 | 0 | 0 | 0.0 | 0 | 0 | L | 13-34 |
| 12/03 | Falcons | Р | 1 | 25 | 25.0 | 25 | 0 | 4 | 3 | 45 | 11.3 | 17 | 0 | L | 8-13 |
| 12/10 | Texans | Р | 0 | 0 | 0.0 | 0 | 0 | 3 | 4 | 17 | 5.7 | 14 | 0 | W | 30-6 |
| 12/17 | at Dolphins | Р | 0 | 0 | 0.0 | 0 | 0 | 0 | 3 | 0 | 0.0 | 0 | 0 | L | 0-30 |
| 12/24 | Commanders | S | 3 | 82 | 27.3 | 30 | 0 | 1 | 3 | 9 | 9.0 | 9 | 0 | W | 30-28 |
| 12/28 | at Browns | Р | 3 | 82 | 27.3 | 34 | 0 | 2 | 0 | 30 | 15.0 | 20 | 0 | L | 20-37 |
| 01/07 | at Patriots | S | 2 | 39 | 19.5 | 24 | 0 | 6 | 1 | 48 | 8.0 | 13 | 0 | W | 17-3 |
| 2023 TO | DTALS | 17-3 | 22 | 511 | 23.2 | 34 | 0 | 33 | 30 | 319 | 9.7 | 65T | 1 | 7-10 | |

^{+ -} Overtime



ETS

TAKEOFF

- » First-year offensive lineman who entered the NFL as an undrafted free agent with KC (2022).
- » Signed to the New York Jets practice squad prior to the start of the 2022 season.
- » Has appeared in two games on special teams Has spent time on the practice squad with the Jets (2022-23).
- » Pronounced: GLAZE-er

2023 • Jets

FLIGHT PATH

2023 • Jets • GP|GS|DNP|IA: 5|1|2|0

Made his NFL debut Week Nine vs. LAC, appearing on special teams • Made his first career start Week 11 at BUF • Spent time on the practice squad.

2022 • Jets

After spending Training Camp with KC, signed to the Jets practice squad • Spent three different stints on the practice squad.

JETS

OF NOTE

GAMES PLAYED: Five-year offensive lineman who saw action in 62 games at both guard positions at Virginia, including a streak of 22 consecutive starts • As a fifth-year senior, was part of an offensive line that blocked for the third-ranked offense in the country in yards per game (515.8) and the second-ranked passing offense (392.6) – both single-season school records.

| | CHRIS GLASER'S NFL REGULAR SEASON STATISTICS | | | | | | | | |
|--------|--|----|----|--|--|--|--|--|--|
| DATE | TEAM | GP | GS | | | | | | |
| 2022 | Jets | 0 | 0 | | | | | | |
| 2023 | Jets | 5 | 1 | | | | | | |
| NFL TO | TALS | 5 | 1 | | | | | | |



TAKEOFF

- » Third-year running back who was selected by the New York Jets in the second round of the 2022 NFL Draft.
- » In 24 career games (18 starts) with the Jets (2022-present), has totaled 1,457 yards and nine touchdowns on 303 carries and 809 yards and five touchdowns on 95 receptions.
- One of four rookies since 1970 with a game of 100+ rushing yards and a game of 100+ receiving yards in their first six career contests. and one of just 17 to do so in their entire rookie season.

FLIGHT PATH

2023 • Jets • GP|GS|DNP|IA: 17|16|0|0

Appeared in every game (16 starts) • Selected as a Pro Bowl alternate • On the season, recorded 994 yards and five touchdowns on 223 carries, while adding 591 yards and four touchdowns on 76 receptions • Recorded 127 rushing yards on 10 attempts, including a career long 83 yard rush, the second longest in franchise history Week One vs. BUF • Rushed for a career high 177 yards Week Five at DEN, which included a 72-yard touchdown • Recorded 95 rushing yards, 96 receiving yards, and two rushing touchdowns Week 16 vs. WAS, becoming the first Jets player to record 70+ rushing yards, 70+ receiving yards, and multiple scrimmage touchdowns in a single game, while also becoming the first NFL player in the Super Bowl Era to record 190+ scrimmage yards, 12 receptions, and two rushing touchdowns in a single game.

2022 • Jets • 7|2|0|1

Limited to seven games (two starts) prior to a season-ending injury Week Seven • Despite receiving 15 or fewer touches in each of his first three games, totaled 463 yards and four touchdowns (one in each of his final four games) on 80 carries and 218 yards and a touchdown on 19 receptions • Produced 16 explosive plays (12 runs of 12+ yards and four receptions of 16+ yards), including at least one in all seven games played • At the time of his injury (Week Seven), led all rookies and ranked seventh in scrimmage yards as well as 10th in rushing yards • Became one of just two rookies since 1970 to record at least 275 rushing yards and 213 receiving yards in their first five games and one of four rookies since 1970 with a game of 100+ rushing yards and a game of 100+ receiving yards in their first six career contests • Won Pepsi Zero Rookie of the Week twice for his performances at PIT (10/2) and at GB (10/16).

OFF THE FIELD

FAMILY AFFAIR: Stepfather, Jeff Smith, spent four seasons in the NFL with KC and TB, while his cousin is four-time Pro Bowler and 1988 Offensive Player of the Year, Roger Craig, who spent 11 seasons in the League with SF, LAA, and MIN.

"(Craig) has always been there," he told the New York Post after getting drafted. "He's always there to cheer me on. He texts me after every game, he always tells me if I have a question or if I want to call, just to call or text away."

OF NOTE

ACCOLADES GALORE: Two-time First Team All-American and two-time Big 12 Offensive Player of the Year who finished his three-year career at Iowa State as the school's second-leading rusher and first with 56 scrimmage touchdowns, one of 11 Cyclone records he finished with • Set FBS record with a touchdown in 24 straight games • In 36 games (30 starts), totaled 3,941 yards and 50 touchdowns on 718 carries (5.5 yards per), while he added 734 yards and six touchdowns on 82 receptions.

The Big 12 Offensive Player of the Year, First Team All-American selection, Doak Walker Award finalist, he finished 10th in Heisman Trophy voting after he started all 12 games in his final season (2021) and finished with 1,472 yards and 20 touchdowns on 253 carries for a singleseason best 5.8 yards per carry • Added single-season highs with 36 receptions for 302 yards and three touchdowns.

As a true sophomore (2020), earned Big 12 Offensive Player of the Year honors and was a First Team All-American selection, Doak Walker Award finalist, sixth in Heisman Trophy voting • Led the nation in rushing (1,572 yards), the third-highest single-season total in school history • Scored 21 rushing touchdowns • Became the only player in FBS with 75+ yards and a rushing touchdown in all 12 games, and first since LaDainian Tomlinson (2000).

ALL-METRO SELECTION: Before enrolling at Iowa State, was a two-time First Team All-State and All-Metro selection and was named Metro Player of the Year as a senior, helping the team to a runner-up finish in Class 5A with a 12-1 record • Rushed for 2,127 yards and 29 touchdowns and caught 20 passes for 588 yards and eight touchdowns as a senior.

STATS PACK

TOP OF THE LEAGUE: Last season (2023), Hall finished fourth in the NFL in scrimmage yards and first among all first or second year players.

| | | SCRIM | MAGE YARDS 2023 | SEASON | | |
|----|---------------------|-------|-------------------|--------|-------|-------|
| RK | Player | Tm | Touch | Rush | Rex | Scrim |
| 1 | Christian McCaffrey | SF | 339 | 339 | 1,459 | 2,023 |
| 2 | CeeDee Lamb | DAL | 149 | 113 | 1,749 | 1,862 |
| 3 | Tyreek Hill | MIA | 125 | 15 | 1,799 | 1,814 |
| 4 | Breece Hall | Jets | 299 | 994 | 591 | 1,585 |
| 5 | Puka Nacua | LAR | 117 | 89 | 1,486 | 1,575 |

(according to Tru Media)

Additionally, Hall's 1,585 scrimmage yard season in 2023 was the 10th 1,500 scrimmage yard season in franchise history. His 5.3 yards per touch were the most of any running back in the top 10.

ONE OF ONE: Hall became the only running back in 2023 to record 75+ receptions and 500+ receiving yards.

| RECEPTION | INS AMONG RUNNING BACKS | 2023 SEAS | SON | | |
|---------------------|-------------------------|-----------|-----|-------|----|
| Player | Tm | Rec | Rk | Yards | Rk |
| Breece Hall | Jets | 76 | 1 | 591 | 1 |
| Christian McCaffrey | SF | 67 | 3 | 564 | 2 |
| Rachaad White | TB | 64 | 4 | 549 | 3 |
| Alvin Kamara | NO | 75 | 2 | 466 | 6 |
| Bijan Robinson | ATL | 58 | 6 | 487 | 4 |

JETS HISTORY: In only 24 career games, Hall currently ranks as the second player in Jets history in receptions among running backs (76) and fourth in running back receiving yards (591).

| | | RECEPTIONS AMONG RUNNING BACKS NEW YORK JE | TS HISTORY | | |
|----|-----------------|--|------------|-----|--|
| Rk | Player | Year | Rec | Yds | |
| 1 | Richie Anderson | 2000 | 88 | 853 | |
| 2 | Breece Hall | 2023 | 76 | 591 | |
| 3 | Adrian Murrell | 1995 | 71 | 465 | |
| 4 | Curtis Martin | 2000 | 70 | 508 | |
| 5 | Johnny Johnson | 1993 | 67 | 641 | |
| 6 | Le'veon Bell | 2019 | 66 | 461 | |
| 7 | Dick Christy | 1962 | 62 | 538 | |
| 8 | Bilal Powelĺ | 2016 | 58 | 388 | |
| 9 | Matt Snell | 1964 | 56 | 393 | |
| 10 | Clark Gaines | 1977 | 55 | 469 | |

(according to Tru Media)

| | | RUNNING BACK RECEIVING YARDS NEW YORK JETS | HISTORY | | |
|----|-----------------|--|---------|-------|--|
| Rk | Player | Year | Rec | Yards | |
| 1 | Richie Anderson | 2000 | 88 | 853 | |
| 2 | Johnny Johnson | 1993 | 67 | 641 | |
| 3 | Bruce Harper | 1980 | 50 | 634 | |
| 4 | Breece Hall | 2023 | 76 | 591 | |
| 5 | Dick Christy | 1962 | 62 | 538 | |
| 6 | Dick Christy | 1961 | 29 | 521 | |
| 7 | Curtis Martin | 2000 | 70 | 508 | |
| 8 | Clark Gaines | 1977 | 55 | 469 | |
| 9 | Adrian Murrell | 1995 | 71 | 465 | |
| 10 | Le'Veon | 2019 | 66 | 461 | |

PLAYS OF 50+ YARDS: Last season (2023), Hall was the only running back in the NFL to record four 50+ yard plays.

| | RBS W/ MUL | TIPLE 50+ YARD PLAYS 2023 SEASON | | |
|-----|---------------------|------------------------------------|-------|-----|
| Rk | Player | Tm | Plays | TDs |
| 1 | Breece Hall | Jets | 4 | |
| 2t. | Christian McCaffrey | SF | 3 | 1 |
| 2t. | De'Von Achane | MIA | 3 | 2 |
| 2t. | Jerome Ford | CLV | 2 | |
| 5t. | Derrick Henry | TEN | 0 | |
| 5t. | Travis Etienne | JAX | 2 | |

(according to StatsPass)

| | | BREE(| CE HAL | L'S NFL I | REGULAR | SEASON F | RUSHING | G/RECEI | VING STA | ATISTICS | | | |
|--------|------|-------|--------|-----------|---------|----------|---------|---------|----------|----------|--------|-----|----|
| | | | | | RUS | SHING | | | | REC | EIVING | | |
| DATE | TEAM | GP | GS | NO. | YDS. | AVG. | LG | TD | NO. | YDS. | AVG. | LG | TD |
| 2022 | Jets | 7 | 2 | 80 | 463 | 5.8 | 62t | 4 | 19 | 218 | 11.5 | 79 | 1 |
| 2023 | Jets | 17 | 16 | 223 | 994 | 4.5 | 83 | 5 | 76 | 591 | 7.8 | 50t | 4 |
| NFL TO | TALS | 24 | 18 | 303 | 1,457 | 4.8 | 83 | 9 | 95 | 809 | 8.5 | 79 | 5 |

100-YARD RECEIVING GAMES (1): REGULAR SEASON

| | | 100 171112 1120211 | | | | |
|----------|-------------|--------------------|--------------------|-------------|-----|----|
| DATE | TEAM | NO. | YDS. | AVG. | LG | TD |
| 10/09/22 | DOLPHINS | 2 | 100 | 50.0 | 79 | 0 |
| | | 100-YARD RUSHI | ING GAMES (4): REG | ULAR SEASON | | |
| DATE | TEAM | ATT. | YDS. | AVG. | LG | TD |
| 10/16/22 | at Packers | 20 | 116 | 5.8 | 34t | 1 |
| 09/11/23 | BILLS | 10 | 127 | 12.7 | 83 | 0 |
| 10/08/23 | at Broncos | 22 | 177 | 8.0 | 72t | 1 |
| 01/07/24 | at Patriots | 37 | 178 | 4.8 | 50t | 1 |

2023 GAME-BY-GAME REGULAR-SEASON STATISTICS (JETS)

| | | | | RUS | SHING | | | | REC | EIVINĠ | | | |
|---------|-------------|-------|-----|------|-------|-----|----|-----|------|--------|-----|--------|--------|
| DATE | OPPONENT | P/S | NO. | YDS. | AVG. | LG | TD | NO. | YDS. | AVG. | LG | TD W/L | SCORE |
| 09/11 | Bills | S | 10 | 127 | 12.7 | 83 | 0 | 1 | 20 | 20.0 | 20 | 0 W | 22-16+ |
| 09/17 | at Cowboys | S | 4 | 9 | 2.3 | 9 | 0 | 0 | 0 | 0.0 | 0 | 0 L | 10-30 |
| 09/24 | Patriots | S | 12 | 18 | 1.5 | 7 | 0 | 1 | 9 | 9.0 | 9 | 0 L | 10-15 |
| 10/01 | Chiefs | S | 6 | 56 | 9.3 | 43 | 0 | 3 | 13 | 4.3 | 7 | 0 L | 20-23 |
| 10/08 | at Broncos | S | 22 | 177 | 8.0 | 72t | 1 | 3 | 17 | 5.7 | 12 | 0 W | 31-21 |
| 10/15 | Eagles | S | 12 | 39 | 3.3 | 9 | 1 | 5 | 54 | 10.8 | 25 | 0 W | 20-14 |
| 10/29 | at Giants | S | 12 | 17 | 1.4 | 5 | 0 | 6 | 76 | 12.7 | 50t | 1 W | 13-10+ |
| 11/06 | Chargers | S | 16 | 50 | 3.1 | 10 | 0 | 4 | 10 | 2.5 | 5 | 0 L | 6-27 |
| 11/12 | at Raiders | S | 13 | 28 | 2.2 | 7 | 0 | 3 | 47 | 15.7 | 35 | 0 L | 12-16 |
| 11/19 | at Bills | S | 10 | 23 | 2.3 | 14 | 0 | 5 | 50 | 10.0 | 15 | 1 L | 6-32 |
| 11/24 | Dolphins | S | 7 | 25 | 3.6 | 11 | 0 | 7 | 24 | 3.4 | 13 | 0 L | 13-34 |
| 12/03 | Falcons | S | 13 | 16 | 1.2 | 9 | 0 | 6 | 29 | 4.8 | 9 | 0 L | 8-13 |
| 12/10 | Texans | Р | 10 | 40 | 4.0 | 15 | 0 | 8 | 86 | 10.8 | 27 | 1 W | 30-6 |
| 12/17 | at Dolphins | S | 6 | 12 | 2.0 | 5 | 0 | 1 | 6 | 6.0 | 6 | 0 L | 0-30 |
| 12/24 | Commanders | S | 20 | 95 | 4.8 | 36t | 2 | 12 | 96 | 8.0 | 15 | 0 W | 30-28 |
| 12/28 | at Browns | S | 13 | 84 | 6.5 | 25 | 0 | 9 | 42 | 4.7 | 21t | 1 L | 20-37 |
| 01/07 | at Patriots | S | 37 | 178 | 4.8 | 50t | 1 | 2 | 12 | 6.0 | 11 | 0 W | 17-3 |
| 2023 TO | DTALS | 17-16 | 223 | 994 | 4.5 | 83 | 5 | 76 | 591 | 7.8 | 50T | 4 7-10 | |

^{+ -} Overtime





TAKEOFF

FLIGHT PATH

- » Second-year offensive lineman who signed with the Jets as a free agent (2023) Originally entered the League as a sixth-round draft selection (208th overall) by GB in the 2020 NFL Draft.
- Has appeared in 19 career games (five starts) while with GB (2020-22) and Jets (2023-Present), seeing time on offense and special teams.
- Started all 49 games he appeared in at center over four years at Oregon (2016-19), earning Second Team All-Pacific-12 honors from The Associated Press as a junior and a senior.

2023 • Jets • GP|GS|DNP|IA: 7|4|0|6

Signed to the practice squad Week 10 • Signed to the active roster prior to Week 14 • Appeared in seven games (four starts), seeing action on offense and special teams.

2022 • GB • 6|1|0|1

Appeared in six games (one start), seeing action on offense and special teams • Placed on injured reserve Week Nine.

2021 • GB • 5|0|9|3

Appeared in five games, seeing action on offense and special teams.

2020 • GB

Drafted by GB in the sixth round of the 2020 NFL Draft • Spent the first five weeks of the season on the practice squad prior to being placed on injured reserve mid season.

BEFORE THE NFL

COLLEGE CAREER: Started all 49 games he appeared in at center over four years at Oregon (2016-19), earning Second Team All-Pacific-12 honors from The Associated Press as a junior and a senior.

| | | | JAK | KE HANSON'S NFL REGULAR SEASON STATISTICS |
|--------|---------|----|-----|---|
| DATE | TEAM | GP | GS | |
| 2020 | Packers | 0 | 0 | |
| 2021 | Packers | 5 | 0 | |
| 2022 | Packers | 6 | 1 | |
| 2023 | Jets | 7 | 4 | |
| NFL TO | TALS | 18 | 5 | |



1315

TAKEOFF

» Rookie wide reciever who signed with the Jets as an undrafted free agent (2024).

BEFORE THE NFL

- » Began the first four seasons of his collegiate career at Louisville, playing in 17 games (two starts), recording 20 receptions for 559 yards and six scores during his time with the Cardinals (2018-21), before spending the 2022 season at the University of Alabama and transferring to the University of Miami (2023).
- Played in 36 games (two starts) over the span of six seasons, totaling 622 yards, 26 receptions, and six touchdowns.
 Appeared in 13 games (two starts) during the 2021 season, finishing with 18 catches for 523 yards, averaging 29.1 yards per catch and six touchdowns.

| | | TYL | ER HAF | RRELL'S | COLLEGE | RUSHIN | G/RECEI | VING S | TATISTIC | S | | | |
|--------|------------|-----|--------|---------|---------|--------|---------|--------|----------|------|--------|----|----|
| | | | | | RU | SHING | | | | REC | EIVING | | |
| DATE | TEAM | GP | GS | NO. | YDS. | AVG. | LG | TD | NO. | YDS. | AVG. | LG | TD |
| 2018 | Louisville | 3 | 0 | 0 | 0 | 0.0 | 0 | 0 | 2 | 36 | 18.0 | 31 | 0 |
| 2019 | Louisville | 1 | 0 | 0 | 0 | 0.0 | 0 | 0 | 0 | 0 | 0.0 | 0 | 0 |
| 2020 | Louisville | 0 | 0 | 0 | 0 | 0.0 | 0 | 0 | 0 | 0 | 0.0 | 0 | 0 |
| 2021 | Louisville | 13 | 2 | 0 | 0 | 0.0 | 0 | 0 | 18 | 523 | 29.1 | 92 | 6 |
| 2022 | Alabama | 6 | 0 | 0 | 0 | 0.0 | 0 | 0 | 2 | 18 | 9.0 | 12 | 0 |
| 2023 | Miami (FL) | 13 | 0 | 1 | 7 | 7.0 | 7 | 0 | 4 | 45 | 11.3 | 14 | 0 |
| TOTALS | | 36 | 2 | 1 | 7 | 7.0 | 7 | 0 | 26 | 622 | 23.9 | 92 | 6 |

| | | | TYLER HA | ARRELL'S | COLLEG | E RETUF | RN STATIS | STICS | | | | |
|--------|------------|------|----------|----------|--------|---------|-----------|-------|-----------|------|----|----|
| | | | KICKOFF | RETURNS | | | | | PUNT RETU | RNS | | |
| DATE | TEAM | RET. | YDS. | AVG. | LG | TD | NO. | FC | YDS. | AVG. | LG | TD |
| 2018 | Louisville | 3 | 71 | 23.7 | 37 | 0 | 0 | 0 | 0 | 0.0 | 0 | 0 |
| 2019 | Louisville | 0 | 0 | 0.0 | 0 | 0 | 0 | 0 | 0 | 0.0 | 0 | 0 |
| 2020 | Louisville | 0 | 0 | 0.0 | 0 | 0 | 0 | 0 | 0 | 0.0 | 0 | 0 |
| 2021 | Louisville | 4 | 90 | 22.5 | 30 | 0 | 0 | 0 | 0 | 0.0 | 0 | 0 |
| 2022 | Alabama | 0 | 0 | 0.0 | 0 | 0 | 0 | 0 | 0 | 0.0 | 0 | 0 |
| 2023 | Miami (FL) | 1 | 6 | 6.0 | 6 | 0 | 0 | 0 | 0 | 0.0 | 0 | 0 |
| TOTALS | 3 | 8 | 167 | 20.9 | 37 | 0 | 0 | 0 | 0 | 0.0 | 0 | 0 |



TAKEOFF

- Fourth-year defensive lineman who entered the League as an undrafted free agent in 2018.
 Originally signed by the Jets as free agent during 2023 training camp.
- >> Has appeared in 16 games (one start) in his career, totaling 11 tackles, and a 0.5 sack.

FLIGHT PATH

2023 • HST, Jets • GP|GS|DNP|IA: 2|0|0|5

Spent time with HST and the Jets • Appeared in two games for the Jets, recording four tackles.

2022 • DET

Spent time as a member of the practice squad.

2021 • DET • 3|0|0|0

Appeared in three games, recording five tackles • Spent time as a member of the practice squad.

2020 • CAR • 0|0|0|2

Did not see game action • Spent majority of season as a member of the practice squad.

2019 • PHI • 3|1|0|0

Appeared in three games, making one start • Spent majority of season as a member of the practice squad.

2018 • BLT • 8|0|2|0

Appeared in eight games, registering two tackles and a 0.5 sack • Spent time as a member of the practice squad.

| | | В | RUCE | ΗE | CTC | R'S N | IFL R | EGU | ILAR | SEA | SON | DEF | ENS | IVE | ST | ATIS | STIC | S | | | | | | | | |
|--------|----------|----|------|----|-----|-------|-------|-----|------|-----|-----|-------|------|-----|----|------|------|-----|-----|----|---|----|----|----|-----|---|
| | | | | | | П | ACKLE | S | | | | NTERC | EPTI | ONS | | | 0. F | UMB | | | | ST | | | MIS | C |
| DATE | TEAM | GP | GS | TK | S | A TFL | YDS | SK | YDS | QBH | NO | YDS | LG | TD | PD | FF | FR | TD | YDS | TK | S | A | FF | FR | S | Α |
| 2018 | Eagles | 8 | 0 | 2 | 0 | 2 0 | 0 | 0.5 | 5.5 | 1 | 0 | 0 | 0 | 0 | 0 | 0 | 0 | 0 | 0 | 0 | 0 | 0 | 0 | 0 | 0 | 0 |
| 2019 | Eagles | 3 | 1 | 0 | 0 | 0 0 | 0 | 0.0 | 0.0 | 1 | 0 | 0 | 0 | 0 | 0 | 0 | 0 | 0 | 0 | 0 | 0 | 0 | 0 | 0 | 0 | 0 |
| 2020 | Panthers | 0 | 0 | 0 | 0 | 0 0 | 0 | 0.0 | 0.0 | 0 | 0 | 0 | 0 | 0 | 0 | 0 | 0 | 0 | 0 | 0 | 0 | 0 | 0 | 0 | 0 | 0 |
| 2021 | Lions | 3 | 0 | 5 | 3 | 2 0 | 0 | 0.0 | 0.0 | 0 | 0 | 0 | 0 | 0 | 0 | 0 | 0 | 0 | 0 | 0 | 0 | 0 | 0 | 0 | 0 | 0 |
| 2022 | Lions | 0 | 0 | 0 | 0 | 0 0 | 0 | 0.0 | 0.0 | 0 | 0 | 0 | 0 | 0 | 0 | 0 | 0 | 0 | 0 | 0 | 0 | 0 | 0 | 0 | 0 | 0 |
| 2023 | Texans | 0 | 0 | 0 | 0 | 0 0 | 0 | 0.0 | 0.0 | 0 | 0 | 0 | 0 | 0 | 0 | 0 | 0 | 0 | 0 | 0 | 0 | 0 | 0 | 0 | 0 | 0 |
| 2023 | Jets | 2 | 0 | 4 | 2 | 2 1 | 2 | 0.0 | 0.0 | 0 | 0 | 0 | 0 | 0 | 0 | 0 | 0 | 0 | 0 | 0 | 0 | 0 | 0 | 0 | 0 | 0 |
| 2023 | TOTAL | 2 | 0 | 4 | 2 | 2 1 | 2 | 0.0 | 0.0 | 0 | 0 | 0 | 0 | 0 | 0 | 0 | 0 | 0 | 0 | 0 | 0 | 0 | 0 | 0 | 0 | 0 |
| NFL TO | TALS | 16 | 1 | 11 | 5 | 6 1 | 2 | 0.5 | 5.5 | 2 | 0 | 0 | 0 | 0 | 0 | 0 | 0 | 0 | 0 | 0 | 0 | 0 | 0 | 0 | 0 | 0 |



IETS

TAKEOFF

- **»** Eighth-year long snapper who entered the NFL as an undrafted free agent with IND (2017).
- » Acquired by the New York Jets via trade prior to the start of the 2017 season Signed his second contract extension during the 2023 offseason.
- » In 115 career games, all with the Jets (2017-present), has snapped for 11 kickers and four punters on 225 field goal attempts, 186 extra point attempts, and 598 punts Registered 25 tackles and a forced fumble on special teams coverage.
- The longest tenured Jet, he has appeared in every game for the Jets since entering the League (2017), with his 98 consecutive games the tied for the sixth-longest streak among long snappers and his 20 special teams tackles and six straight season with at least two are both tied for the most.



FLIGHT PATH

2023 • Jets • GP|DNP|IA: 17|17|0|0

Appeared in every game • Recorded five special teams tackles, tying his career high • Helped K Greg Zuerlein set single season franchise records in field goals made (35) and completion percentage (92.1%).

2022 • Jets • 17|17|0|0

Appeared in all 17 games, the sixth consecutive season without missing a game • Helped K Greg Zuerlein set a franchise-high 60-yard field goal during Week 13 at MIN (12/4) • Registered two special teams tackles.

2021 • Jets • 17|17|0|0

Appeared in all 17 games, the fifth consecutive season without missing a game • Snapped for three punters, Braden Mann, Thomas Morstead, and Matt Ammendola, and three kickers, Ammendola, Alex Kessman, and Eddy Piñeiro • Helped Piñeiro finish the season eight-for-eight, one of two kickers to connect on all of their eight+ field goal attempts • Registered two special teams tackles.

2020 • Jets • 16|16|0|0

Appeared in all 16 games for the fourth consecutive season • Snapped for three kickers, Sam Ficken, Sergio Castillo, and Chase McLaughlin as well as Mann's franchise rookie record 82 punts • Registered five special teams tackles.

2019 • Jets • 16|16|0|0

Appeared in all 16 games for the third consecutive season • Helped Lachlan Edwards establish a franchise record in net punting average for the third consecutive season • Snapped for 28 field goal attempts for two different kickers, Ficken and Kaare Vedvik, the third and fourth different kickers in his career • Registered six special teams tackles.

2018 • Jets • 16|16|0|0

Appeared in all 16 games for the second consecutive season • Snapped as Jason Myers matched the single-season franchise record for the field goal percentage (91.7%) and made all five of his attempts of 55+ yards en route to the first Pro Bowl appearance by a Jets kicker • Helped Edwards establish a franchise mark in net punting average for the second straight season • Finished tied for third on the team in special teams tackles (11).

2017 • Jets • 16|16|0|0

Appeared in all 16 games as an undrafted rookie free agent after being acquired via trade before the start of the regular season • Snapped for two record-long kicks, first an NFL-record, 70-yard punt by Edwards in overtime vs. JAX (10/1), and a week later, a 57-yard field goal by Chandler Catanzaro at (10/8) to set a new franchise best • Registered five tackles and a forced fumble on special teams coverage.

OF NOTE

UNDÉFEATED: A Rockland County (Bardonia, NY) native, he attended Don Bosco (NJ) Prep where in his three seasons with the team, the school went 35-0 with two National Championships (2009 & 2011 by USA Today) and three state titles.

FAMILY AFFAIR: Younger brother, Matt, was selected by ATL in the third round of the 2020 NFL Draft, following a four-year career at Temple • The two brothers faced each other for the first time as pros in the 2021 during the NFL London Series at Tottenham Hotspur Stadium.

STATS PACK

STATS PACK
UNTIL THE WHISTLE: Since long snapper Thomas Hennessy was acquired via trade prior to final cutdowns (2017), he is first among all NFL long snappers in special teams tackles with 25. Additionally, he has at least two special teams tackles in each of his first seven seasons, one of only two active streaks that long in the League.

| SPECIA | L TEAMS TACKLES LONG SNAPPERS | |
|------------------|---------------------------------|-------|
| Player | Team | Total |
| Thomas Hennessy | Jets | 25 |
| Rick Lovato | PHI | 20 |
| Josh Harris | LAC | 19 |
| Jon Week | HST | 16 |
| Charley Hughlett | CLV | 16 |
| Ross Matiscik | JAX | 16 |

(according to TruMedia)

| | | THO | DMAS HENNESSY'S NFL REGULAR SEASON STATISTICS |
|--------|----------|-----|---|
| DATE | TEAM | GP | |
| 2017 | Jets | 16 | |
| 2017 | Colts | 0 | |
| 2017 | TOTAL | 16 | |
| 2018 | Jets | 16 | |
| 2019 | Jets | 16 | |
| 2020 | Jets | 16 | |
| 2021 | Jets | 17 | |
| 2022 | Jets | 17 | |
| 2023 | Jets | 17 | |
| NFL TO | | 115 | |
| MILES. | <u>.</u> | | |



TAKEOFF

- » Sixth-year defensive lineman who entered the League as a fourth-round selection by MIN in 2018.
- Acquired by the New York Jets via free agency signing during 2023 Training Camp.
 Has appeared in 33 games in his career, recording 62 tackles and 2.0 sacks.

FLIGHT PATH

2023 • Jets • GP|GS|DNP|IA: 5|0|0|0

Appeared in five games, recording five tackles and one sack • Signed to the active roster after Week 15 at MIA.

2022 • CHI • 1|0|0|0

Appeared in one game, recording three tackles • Spent time as a member of the practice squad.

2021 • NO • 8|1|0|5

Appeared in eight games (one start), recording 14 tackles, two of which were for loss, and one pass defensed.

2020 • MIN • 14|9|0|2

Appeared in 14 games, making nine starts • Recorded 36 tackles, two of which were for loss, two passes defensed, and four QB hits • Career high six tackles Week 11 vs. DAL.

2019 • MIN • 6|0|3|7

Appeared in six games, recording four tackles.

2018 • MIN • 5|0|11|0

Appeared in five games, recording three tackles, one sack, and one QB hit.

| | | | JALYN | I H | OLN | IES' | ' NF | L RE(| GUL | AR S | EASO |)N D | EFE | VSIV | /E S | STA | TIST | TICS | S | | | | | | | | |
|--------|---------|----|-------|-----|-----|------|------|-------|-----|------|------|------|-------|------|------|-----|------|------|-----|-----|----|---|----|----|----|-----|----|
| | | | | | | | TA | CKLES | 3 | | | | NTERC | EPTI | ONS | } | | 0. F | UME | } | | | ST | | | MIS | sc |
| DATE | TEAM | GP | GS | TK | S | Α | TFL | YDS | SK | YDS | QBH | NO | YDS | LG | TD | PD | FF | FR | TD | YDS | TK | S | Α | FF | FR | S | Α |
| 2018 | Vikings | 5 | 0 | 3 | 3 | 0 | 1 | 5 | 1.0 | 5.0 | 1 | 0 | 0 | 0 | 0 | 0 | 0 | 0 | 0 | 0 | 0 | 0 | 0 | 0 | 0 | 0 | 0 |
| 2019 | Vikings | 6 | 0 | 4 | 2 | 2 | 1 | 8 | 0.0 | 0.0 | 0 | 0 | 0 | 0 | 0 | 0 | 0 | 0 | 0 | 0 | 0 | 0 | 0 | 0 | 0 | 0 | 0 |
| 2020 | Vikings | 14 | 9 | 36 | 16 | 20 | 2 | 12 | 0.0 | 0.0 | 4 | 0 | 0 | 0 | 0 | 2 | 0 | 0 | 0 | 0 | 0 | 0 | 0 | 0 | 0 | 0 | 0 |
| 2021 | Vikings | 0 | 0 | 0 | 0 | 0 | 0 | 0 | 0.0 | 0.0 | 0 | 0 | 0 | 0 | 0 | 0 | 0 | 0 | 0 | 0 | 0 | 0 | 0 | 0 | 0 | 0 | 0 |
| 2021 | Saints | 8 | 1 | 14 | 7 | 7 | 2 | 6 | 0.0 | 0.0 | 0 | 0 | 0 | 0 | 0 | 1 | 0 | 0 | 0 | 0 | 0 | 0 | 0 | 0 | 0 | 0 | 0 |
| 2021 | TOTAL | 8 | 1 | 14 | 7 | 7 | 2 | 6 | 0.0 | 0.0 | 0 | 0 | 0 | 0 | 0 | - 1 | 0 | 0 | 0 | 0 | 0 | 0 | 0 | 0 | 0 | 0 | 0 |
| 2023 | Jets | 5 | 0 | 5 | 3 | 2 | 1 | 5 | 1.0 | 5.0 | 1 | 0 | 0 | 0 | 0 | 0 | 0 | 0 | 0 | 0 | 0 | 0 | 0 | 0 | 0 | 0 | 0 |
| NFL TO | TALS | 38 | 10 | 62 | 31 | 31 | 7 | 36 | 2.0 | 10.0 | 6 | 0 | 0 | 0 | 0 | 3 | 0 | 0 | 0 | 0 | 0 | 0 | 0 | 0 | 0 | 0 | 0 |
| | | • | | | | | | | | | | | | | | | | | | • | | | | | | | |



IETS

TAKEOFF

- » Third-year edge rusher who was selected by the New York Jets in the first round (26th overall) of the 2022 NFL Draft.
- » In 31 career games (17 starts) with the Jets (2022-present), has registered 84 tackles, 14 tackles for loss, one interception returned for a touchdown, seven passes defensed, 10.0 sacks, 21 quarterback hits, and 64 QB pressures Added two blocked punts, including one his rookie season (2022) and a safety (2022).
- » Selected to the 2023 Pro Bowl.

2023 • Jets •

FLIGHT PATH

2023 • Jets • GP|GS|DNP|IA: 17|17|0|0

Appeared in all 17 games (all starts) • Pro Bowl selection • Made his first career start in the Week One victory vs. BUF, recording five tackles, two tackles for loss, one quarterback hit and one sack • Recorded the second blocked punt of his career during Week 16 vs. WAS • Recorded 55 tackles, 7.5 sacks, 16 quarterback hits, 53 QB pressures, one interception returned for a touchdown, seven passes defensed, one forced fumble, and one fumble recovery on the season.

2022 • Jets • 14|0|0|3

Appeared in 14 games as part of a defense that finished fourth in total defense, allowing 4.8 yards per play, the second-best total in the NFL, and as part of a pass rush that produced a 30.6% pressure rate, seventh best in the League • Registered 29 tackles, three tackles for loss, 2.5 sacks, five quarterback hits, and 11 QB pressures • Recorded a QB pressure in each of his first seven games, one of three rookies to do so that season • Blocked a punt that went out of the endzone for one of nine safeties in the League in 2022 • Along with teammate Micheal Clemons, they each registered the first blocked punt by a Jets rookie since 2001 (Jamie Henderson), while his safety was the first by a Jets rookie since 2011 (Muhammad Wilkerson).

OFF THE FIELD

LAST CHANCE U: During the third season of Last Chance U on Netflix, Johnson appeared as a player at Independence (KS) Community College. Although he turned down the opportunity to have a major role in the series, the show gave him the best chance to reach the NFL.

"On the show, I told everybody Jermaine was a first-rounder and he ended up being a first-rounder," said Jason Brown, former Independence Coach.

OF NOTE

DOUBLE TRANSFER: In 33 games (16 starts) at Georgia (2019-20) and Florida State (2021), registered 106 tackles, including 26 tackles for loss, 18.5 sacks, four passes defensed, three forced fumbles, and a fumble recovery touchdown • In his lone season at FSU (2021), named ACC Defensive Player of the Year, the first player to earn Player of the Year recognition in their first season in an ACC program • Registered 70 tackles, 12.0 sacks, two passes defensed, two forced fumbles, recovered one fumble for a touchdown, 18 tackles for loss and 12 quarterback hits • Before Florida State and Georgia, was at Independence (KS) CC as one of the top-rated junior college players after he recorded 12.5 sacks, four forced fumbles, and four fumble recoveries in 20 games over two seasons (2017-18).

STATS PACK

YEAR TWO INCREASE: Second-year linebacker Jermaine Johnson was named a Pro Bowl alternate in his second season (2023), after increasing every number from his rookie season, recording 55 tackles, 7.5 sacks, 16 quarterback hits, and 53 QB pressures. Johnson also logged a 37-yard interception return for a touchdown and a forced fumble and fumble recovery.

Among his draft class, he ranked top five in tackles for loss, quarterback hits and QB pressures and was one of just five second-year players with an interception, forced fumble and fumble recovery and the only one of those five to score a defensive touchdown.

| | JERMAINE JOHNSON NOS. | & RANKS ROO | KIE YEAR VS. YEAR TWO | | |
|------------------|-----------------------|---------------|-----------------------|-------|--|
| Stat | Rookie | Rk1 | Year Two | Rk2 | |
| Tackles | 29 | t-48th | 55 | 31st | |
| Tackles for Loss | 3 | t-23rd | 11 | 5th | |
| Sacks | 2.5 | t-13th | 7.5 | 7th | |
| QB Hits | 5 | t-13th | 16 | t-5th | |
| Pressures | 11 | t-16th | 53 | t-4th | |

(according to Tru Media)

Overall, in the NGS era (since 2016), Johnson's +42 increase in pressure from year one to year two represents the second-largest increase, while his increase in press percentage from 7.48% (rookie year) to 13.18% (year two) represents the eight-largest increase among the 106 players with 400+ pass rush snaps over their first two seasons.

| | | JE | RMAIN | ΕJ | OHI | VSC | N'S | NFL | REG | ULAF | R SE <i>F</i> | 180 | N DE | FEN | SIV | E S | AT | IST | ICS | | | | | | | | |
|--------|------|----|-------|----|-----|-----|-----|-------|------|------|---------------|-----|-------|------|-----|-----|----|------|-----|-----|----|---|----|----|----|-----|----|
| | | | | | | | 1/ | ACKLE | S | | | | NTERO | EPTI | ONS | | | 0. F | UME | 3 | | | ST | | | MIS | sc |
| DATE | TEAM | GP | GS | TK | S | Α | TFL | YDS | SK | YDS | QBH | NO | YDS | LG | TD | PD | FF | FR | TD | YDS | TK | S | A | FF | FR | S | Α |
| 2022 | Jets | 14 | 0 | 29 | 18 | 11 | 3 | 18 | 2.5 | 14.0 | 5 | 0 | 0 | 0 | 0 | 0 | 0 | 0 | 0 | 0 | 0 | 0 | 0 | 0 | 0 | 0 | 0 |
| 2023 | Jets | 17 | 17 | 55 | 36 | 19 | 11 | 48 | 7.5 | 50.0 | 16 | 1 | 37 | 37t | 1 | 7 | 1 | 1 | 0 | 0 | 0 | 0 | 0 | 0 | 0 | 0 | 0 |
| NFL TO | TALS | 31 | 17 | 84 | 54 | 30 | 14 | 66 | 10.0 | 64.0 | 21 | 1 | 37 | 37T | 1 | 7 | 1 | 1 | 0 | 0 | 0 | 0 | 0 | 0 | 0 | 0 | 0 |

2023 GAME-BY-GAME REGULAR-SEASON STATISTICS (JETS)

| | | | | | | TAC | CKLES | | | | IN | TERO | EPTI | ONS | | | 0. Fl | UMB | | | ST | | | MI | SC | | |
|---------|-------------|-------|----|----|--------------|------|----------------|----|-----|-----|----|------|------|-----|----|----|-------|-----|-----|----|-----|----|----|----|----|------|--------|
| DATE | OPPONENT | P/S | TK | S | A S | K Y | YDS TI | FL | YDS | QBH | NO | YDS | LG | TD | PD | FF | FR | TD | YDS | TK | S A | FF | FR | S | A | W/L | SCORE |
| 09/11 | Bills | S | 5 | 4 | 1 1 | .0 | 2.0 | 2 | 2 | 1 | 0 | 0 | 0 | 0 | 0 | 0 | 0 | 0 | 0 | 0 | 0 0 | 0 | 0 | 0 | 0 | W | 22-16+ |
| 09/17 | at Cowboys | S | 4 | 4 | 0 0 | .0 | 0.0 | 0 | 0 | 0 | 0 | 0 | 0 | 0 | 0 | 0 | 0 | 0 | 0 | 0 | 0 0 | 0 | 0 | 0 | 0 | L | 10-30 |
| 09/24 | Patriots | S | 3 | 2 | 1 0 | .0 | 0.0 | 0 | 0 | 0 | 0 | 0 | 0 | 0 | 0 | 0 | 0 | 0 | 0 | 0 | 0 0 | 0 | 0 | 0 | 0 | L | 10-15 |
| 10/01 | Chiefs | S | 1 | 1 | 0 0 | .0 | 0.0 | 1 | 4 | 0 | 0 | 0 | 0 | 0 | 0 | 0 | 0 | 0 | 0 | 0 | 0 0 | 0 | 0 | 0 | 0 | L | 20-23 |
| 10/08 | at Broncos | S | 3 | 2 | 1 1 | .0 1 | 11.0 | 1 | 11 | 1 | 0 | 0 | 0 | 0 | 0 | 1 | 0 | 0 | 0 | 0 | 0 0 | 0 | 0 | 0 | 0 | W | 31-21 |
| 10/15 | Eagles | S | 2 | 2 | 0 0 | .0 | 0.0 | 0 | 0 | 0 | 0 | 0 | 0 | 0 | 3 | 0 | 0 | 0 | 0 | 0 | 0 0 | 0 | 0 | 0 | 0 | W | 20-14 |
| 10/29 | at Giants | S | 6 | 3 | 3 2 | .0 | 9.0 | 2 | 9 | 4 | 0 | 0 | 0 | 0 | 0 | 0 | 0 | 0 | 0 | 0 | 0 0 | 0 | 0 | 0 | 0 | W | 13-10+ |
| 11/06 | Chargers | S | 2 | 1 | 1 0 | .5 | 4.5 | 0 | 0 | 3 | 0 | 0 | 0 | 0 | 0 | 0 | 0 | 0 | 0 | 0 | 0 0 | 0 | 0 | 0 | 0 | L | 6-27 |
| 11/12 | at Raiders | S | 2 | 0 | 2 0 | .5 | 4.0 | 0 | 0 | 1 | 0 | 0 | 0 | 0 | 1 | 0 | 0 | 0 | 0 | 0 | 0 0 | 0 | 0 | 0 | 0 | L | 12-16 |
| 11/19 | at Bills | S | 5 | 3 | 2 0 | .0 | 0.0 | 0 | 0 | 0 | 0 | 0 | 0 | 0 | 0 | 0 | 0 | 0 | 0 | 0 | 0 0 | 0 | 0 | 0 | 0 | L | 6-32 |
| 11/24 | Dolphins | S | 4 | 1 | 3 0 | .0 | 0.0 | 0 | 0 | 0 | 0 | 0 | 0 | 0 | 0 | 0 | 0 | 0 | 0 | 0 | 0 0 | 0 | 0 | 0 | 0 | L | 13-34 |
| 12/03 | Falcons | S | 4 | 2 | 2 1 | .5 1 | 12.5 | 2 | 11 | 3 | 0 | 0 | 0 | 0 | 0 | 0 | 0 | 0 | 0 | 0 | 0 0 | 0 | 0 | 0 | 0 | L | 8-13 |
| 12/10 | Texans | S | 2 | 1 | 1 0 | .0 | 0.0 | 0 | 0 | 0 | 0 | 0 | 0 | 0 | 1 | 0 | 0 | 0 | 0 | 0 | 0 0 | 0 | 0 | 0 | 0 | W | 30-6 |
| 12/17 | at Dolphins | S | 5 | 3 | 2 0 | .0 | 0.0 | 2 | 4 | 0 | 0 | 0 | 0 | 0 | 0 | 0 | 0 | 0 | 0 | 0 | 0 0 | 0 | 0 | 0 | 0 | L | 0-30 |
| 12/24 | Commanders | S | 2 | 2 | 0 0 | .0 | 0.0 | 0 | 0 | 2 | 0 | 0 | 0 | 0 | 1 | 0 | 0 | 0 | 0 | 0 | 0 0 | 0 | 0 | 0 | 0 | W | 30-28 |
| 12/28 | at Browns | S | 3 | 3 | 0 0 | .0 | 0.0 | 0 | 0 | 0 | 1 | 37 | 37 | 1 | 1 | 0 | 1 | 0 | 0 | 0 | 0 0 | 0 | 0 | 0 | 0 | L | 20-37 |
| 01/07 | at Patriots | S | 2 | 2 | 0 1 | .0 | 7.0 | 1 | 7 | 1 | 0 | 0 | 0 | 0 | 0 | 0 | 0 | 0 | 0 | 0 | 0 0 | 0 | 0 | 0 | 0 | W | 17-3 |
| 2023 TO | TALS | 17-17 | 55 | 36 | 19 7. | 5 5 | 5 0.0 1 | ĺ | 48 | 16 | 1 | 37 | 37T | 1 | 7 | 1 | 1 | 0 | 0 | 0 | 0 0 | 0 | 0 | 0 | 0 | 7-10 | |

+ - Overtime



TAKEOFF

» Rookie cornerback who signed with the Jets as an undrafted free agent (2024).

BEFORE THE NFL

- » Lettered four years at Texas A&M (2017-22) as a defensive back and one season at Duke (2023) where he saw the field as a cornerback.
- Played in 62 career games (31 starts), recording 131 tackles (94 solo), six interceptions, 31 passes defensed, two forced fumbles, and one fumble recovery.
- In 49 games (30 starts) with the Aggies, registered 124 tackles, four interceptions, and 29 passes defended. In four games (one start) at Duke, compiled seven tackles (four solo), two interceptions, and one forced fumble.

| | | | MY | LES | J | INC | ES' (| COLL | EGE | DEF | ENS | IVE | STAT | TIS' | TIC | S | | | | | | | | | | | |
|--------|-----------|------|----|------------|----|-----|-------|-------|-----|-----|-----|-----|------|------|-----|----|----|------|-----|-----|----|---|----|----|----|-----|----|
| | | | | | | | TA | CKLES | | | | IN | TERC | EPT | ONS | | | 0. F | UMB | } | | | SТ | | | MIS | SC |
| DATE | TEAM | GP (| S | TK | S | Α | TFL | YDS | SK | YDS | QBH | NO | YDS | LG | TD | PD | FF | FR | TD | YDS | TK | S | A | FF | FR | S | Α |
| 2017 | Texas A&M | 13 | 4 | 35 | 27 | 8 | 1.0 | 1.0 | 0.0 | 0.0 | 0 | 1 | 0 | 0 | 0 | 8 | 0 | 1 | 0 | 0 | 0 | 0 | 0 | 0 | 0 | 0 | 0 |
| 2018 | Texas A&M | 12 | 4 | 18 | 12 | 6 | 1.0 | 2.0 | 0.0 | 0.0 | 0 | 0 | 0 | 0 | 0 | 9 | 0 | 0 | 0 | 0 | 0 | 0 | 0 | 0 | 0 | 0 | 0 |
| 2019 | Texas A&M | 13 | 13 | 29 | 18 | 11 | 2.0 | 5.0 | 0.0 | 0.0 | 0 | 2 | 33 | 19 | 0 | 6 | 1 | 0 | 0 | 0 | 0 | 0 | 0 | 0 | 0 | 0 | 0 |
| 2020 | Texas A&M | 8 | 8 | 39 | 30 | 9 | 2.0 | 7.0 | 0.0 | 0.0 | 1 | 1 | 0 | 0 | 0 | 5 | 0 | 0 | 0 | 0 | 0 | 0 | 0 | 0 | 0 | 0 | 0 |
| 2021 | Texas A&M | 2 | 0 | 2 | 2 | 0 | 0.0 | 0.0 | 0.0 | 0.0 | 0 | 0 | 0 | 0 | 0 | 0 | 0 | 0 | 0 | 0 | 0 | 0 | 0 | 0 | 0 | 0 | 0 |
| 2022 | Texas A&M | 1 | 1 | 1 | 1 | 0 | 0.0 | 0.0 | 0.0 | 0.0 | 0 | 0 | 0 | 0 | 0 | 1 | 0 | 0 | 0 | 0 | 0 | 0 | 0 | 0 | 0 | 0 | 0 |
| 2023 | Duke | 13 | 1 | 7 | 4 | 3 | 0.5 | 1.0 | 0.0 | 0.0 | 0 | 2 | 8 | 5 | 0 | 2 | 1 | 0 | 0 | 0 | 0 | 0 | 0 | 0 | 0 | 0 | 0 |
| TOTALS | | 62 | 31 | 131 | 94 | 37 | 6.5 | 16.0 | 0.0 | 0.0 | 1 | 6 | 41 | 19 | 0 | 31 | 2 | 1 | 0 | 0 | 0 | 0 | 0 | 0 | 0 | 0 | 0 |
| | | | | | | | | | | | | | | | | | | | | | | | | | | | |



1315

TAKEOFF

» Rookie defensive back who was selected by the New York Jets in the seventh round of the 2024 NFL draft.

BEFORE THE NFL

- » Spent four seasons at Alabama-Birmingham (2019-22) prior to transferring to the University of Alabama (2023).
- » In 2023 with Alabama, he played in 14 games, recording 60 tackles (35 solo), including 1.5 for loss, a pass defensed, and one interception.
- » Played in 44 career games for the Blazers (2019-22), finishing with 78 tackles, including 4.5 for loss, 1.0 sacks, two forced fumbles, a
- fumble recovery, two passes defended, and three interceptions.
 As a senior with the Blazers in 2022, he ranked third on the team in tackles with 60 Had three interceptions, 4.5 tackles for loss, two forced fumbles • Led a UAB defense that is one of the top pass defenses in the nation.
- » As a junior (2021), appeared in 10 games, recording six tackles, one pass breakup, and one fumble recovery for 20 yards.

| | | | | | | | | | | 11.67 | М- | STAT | IUI | IUU | | | | | | | | | | |
|---------|--------------------------|---|--|--|--|--|--|---|--|--|--|--|--|---|---|--|--|---|--|--|---|---|--|---|
| | | | | | | TA | CKLES | | | | II | TERC | EPTI | ONS | | | O. FU | JMB | | | SI | | | MIS |
| TEAM | GP | GS | TK | S | Α | TFL | YDS | SK | YDS | QBH | NO | YDS | LG | TD | PD | FF | FR | TD | YDS | TK | SA | FF | FR | S |
| UAB | 14 | 0 | 3 | 3 | 0 | 0.0 | 0.0 | 0.0 | 0.0 | 0 | 0 | 0 | 0 | 0 | 0 | 0 | 0 | 0 | 0 | 0 | 0 0 | 0 | 0 | 0 |
| UAB | 7 | 1 | 9 | 8 | 1 | 0.0 | 0.0 | 0.0 | 0.0 | 1 | 0 | 0 | 0 | 0 | 0 | 0 | 0 | 0 | 0 | 0 | 0 0 | 0 | 0 | 0 |
| UAB | 10 | 0 | 6 | 6 | 0 | 0.0 | 0.0 | 0.0 | 0.0 | 0 | 0 | 0 | 0 | 0 | 1 | 0 | 1 | 0 | 20 | 0 | 0 0 | 0 | 0 | 0 |
| UAB | 13 | 8 | 60 | 41 | 19 | 4.5 | 16.0 | 1.0 | 7.0 | 0 | 3 | 89 | 45 | 0 | 1 | 2 | 0 | 0 | 0 | 0 | 0 0 | 0 | 0 | 0 |
| Alabama | 14 | 13 | 60 | 35 | 25 | 1.5 | 2.0 | 0.0 | 0.0 | 0 | 1 | 13 | 13 | 0 | 1 | 0 | 0 | 0 | 0 | 0 | 0 0 | 0 | 0 | 0 |
| | 58 | 22 | 138 | 93 | 45 | 6.0 | 18.0 | 1.0 | 7.0 | 1 | 4 | 102 | 45 | 0 | 3 | 2 | 1 | 0 | 20 | 0 | 0 0 | 0 | 0 | 0 |
| L | Jab Jab Jab Jab | JAB 14 JAB 7 JAB 10 JAB 13 Alabama 14 | JAB 14 0 JAB 7 1 JAB 10 0 JAB 13 8 Alabama 14 13 | JAB 14 0 3 JAB 7 1 9 JAB 10 0 6 JAB 13 8 60 Alabama 14 13 60 | JAB 14 0 3 3 JAB 7 1 9 8 JAB 10 0 6 6 JAB 13 8 60 41 Alabama 14 13 60 35 | JAB 14 0 3 3 0 JAB 7 1 9 8 1 JAB 10 0 6 6 0 JAB 13 8 60 41 19 Alabama 14 13 60 35 25 | IEAM GP GS TK S A TFL JAB 14 0 3 3 0 0.0 JAB 7 1 9 8 1 0.0 JAB 10 0 6 6 0 0.0 JAB 13 8 60 41 19 4.5 Alabama 14 13 60 35 25 1.5 | IEAM GP GS TK S A TFL YDS JAB 14 0 3 3 0 0.0 0.0 JAB 7 1 9 8 1 0.0 0.0 JAB 10 0 6 6 0 0.0 0.0 JAB 13 8 60 41 19 4.5 16.0 Alabama 14 13 60 35 25 1.5 2.0 | IEAM GP GS TK S A TFL YDS SK JAB 14 0 3 3 0 0.0< | IEAM GP GS TK S A TFL YDS SK YDS JAB 14 0 3 3 0 0.0< | IEAM GP GS TK S A TFL YDS SK YDS QBH JAB 14 0 3 3 0 0.0 0.0 0.0 0.0 0.0 0.0 0.0 0.0 0.0 0.0 0.0 0.0 0.0 0.0 1 1 JAB 10 0 6 6 0 0.0 | IEAM GP GS TK S A TFL YDS SK YDS QBH NO JAB 14 0 3 3 0 0.0 0.0 0.0 0.0 0 | IEAM GP GS TK S A TFL YDS SK YDS QBH NO YDS JAB 14 0 3 3 0 0.0 0.0 0.0 0 | IEAM GP GS TK S A TFL YDS SK YDS QBH NO YDS LG JAB 14 0 3 3 0 0.0 0.0 0.0 0.0 0 <t< td=""><td>IEAM GP GS TK S A TFL YDS SK YDS QBH NO YDS LG TD JAB 14 0 3 3 0 0.0 0.0 0.0 <td< td=""><td>IEAM GP GS TK S A TFL YDS SK YDS QBH NO YDS LG TD PD JAB 14 0 3 3 0 0.0 0.0 0.0 <t< td=""><td>IEAM GP GS TK S A TFL YDS SK YDS QBH NO YDS LG TD PD FF JAB 14 0 3 3 0 0.0 0.0 0.0 1 0 1 <</td><td>IEAM GP GS TK S A TFL YDS SK YDS QBH NO YDS LG TD PD FF FR JAB 14 0 3 3 0 0.0 0.0 0.0 0</td><td>IEAM GP GS TK S A TFL YDS SK YDS QBH NO YDS LG TD PD FF FR TD JAB 14 0 3 3 0 0.0 0.0 0.0 0</td><td>IEAM GP GS TK S A TFL YDS SK YDS QBH NO YDS LG TD PD FF FR TD YDS JAB 14 0 3 3 0 0.0 0.0 0.0 0</td><td>IEAM GP GS TK S A TFL YDS SK YDS QBH NO YDS LG TD PD FF FR TD YDS TK JAB 14 0 3 3 0 0.0 0.0 0.0 0</td><td>IEAM GP GS TK S A TFL YDS SK YDS QBH NO YDS LG TD PD FF FR TD YDS TK S A JAB 14 0 3 3 0 0.0 0.0 0.0 0</td><td>IEAM GP GS TK S A TFL YDS SK YDS QBH NO YDS LG TD PD FF FR TD YDS TK S A FF JAB 14 0 3 3 0 0.0 0.0 0.0 0</td><td>IEAM GP GS TK S A TFL YDS SK YDS QBH NO YDS LG TD PD FF FR TD YDS TK S A FF FR JAB 14 0 3 3 0 0.0 0.0 0.0 0</td></t<></td></td<></td></t<> | IEAM GP GS TK S A TFL YDS SK YDS QBH NO YDS LG TD JAB 14 0 3 3 0 0.0 0.0 0.0 0 <td< td=""><td>IEAM GP GS TK S A TFL YDS SK YDS QBH NO YDS LG TD PD JAB 14 0 3 3 0 0.0 0.0 0.0 <t< td=""><td>IEAM GP GS TK S A TFL YDS SK YDS QBH NO YDS LG TD PD FF JAB 14 0 3 3 0 0.0 0.0 0.0 1 0 1 <</td><td>IEAM GP GS TK S A TFL YDS SK YDS QBH NO YDS LG TD PD FF FR JAB 14 0 3 3 0 0.0 0.0 0.0 0</td><td>IEAM GP GS TK S A TFL YDS SK YDS QBH NO YDS LG TD PD FF FR TD JAB 14 0 3 3 0 0.0 0.0 0.0 0</td><td>IEAM GP GS TK S A TFL YDS SK YDS QBH NO YDS LG TD PD FF FR TD YDS JAB 14 0 3 3 0 0.0 0.0 0.0 0</td><td>IEAM GP GS TK S A TFL YDS SK YDS QBH NO YDS LG TD PD FF FR TD YDS TK JAB 14 0 3 3 0 0.0 0.0 0.0 0</td><td>IEAM GP GS TK S A TFL YDS SK YDS QBH NO YDS LG TD PD FF FR TD YDS TK S A JAB 14 0 3 3 0 0.0 0.0 0.0 0</td><td>IEAM GP GS TK S A TFL YDS SK YDS QBH NO YDS LG TD PD FF FR TD YDS TK S A FF JAB 14 0 3 3 0 0.0 0.0 0.0 0</td><td>IEAM GP GS TK S A TFL YDS SK YDS QBH NO YDS LG TD PD FF FR TD YDS TK S A FF FR JAB 14 0 3 3 0 0.0 0.0 0.0 0</td></t<></td></td<> | IEAM GP GS TK S A TFL YDS SK YDS QBH NO YDS LG TD PD JAB 14 0 3 3 0 0.0 0.0 0.0 0 <t< td=""><td>IEAM GP GS TK S A TFL YDS SK YDS QBH NO YDS LG TD PD FF JAB 14 0 3 3 0 0.0 0.0 0.0 1 0 1 <</td><td>IEAM GP GS TK S A TFL YDS SK YDS QBH NO YDS LG TD PD FF FR JAB 14 0 3 3 0 0.0 0.0 0.0 0</td><td>IEAM GP GS TK S A TFL YDS SK YDS QBH NO YDS LG TD PD FF FR TD JAB 14 0 3 3 0 0.0 0.0 0.0 0</td><td>IEAM GP GS TK S A TFL YDS SK YDS QBH NO YDS LG TD PD FF FR TD YDS JAB 14 0 3 3 0 0.0 0.0 0.0 0</td><td>IEAM GP GS TK S A TFL YDS SK YDS QBH NO YDS LG TD PD FF FR TD YDS TK JAB 14 0 3 3 0 0.0 0.0 0.0 0</td><td>IEAM GP GS TK S A TFL YDS SK YDS QBH NO YDS LG TD PD FF FR TD YDS TK S A JAB 14 0 3 3 0 0.0 0.0 0.0 0</td><td>IEAM GP GS TK S A TFL YDS SK YDS QBH NO YDS LG TD PD FF FR TD YDS TK S A FF JAB 14 0 3 3 0 0.0 0.0 0.0 0</td><td>IEAM GP GS TK S A TFL YDS SK YDS QBH NO YDS LG TD PD FF FR TD YDS TK S A FF FR JAB 14 0 3 3 0 0.0 0.0 0.0 0</td></t<> | IEAM GP GS TK S A TFL YDS SK YDS QBH NO YDS LG TD PD FF JAB 14 0 3 3 0 0.0 0.0 0.0 1 0 1 < | IEAM GP GS TK S A TFL YDS SK YDS QBH NO YDS LG TD PD FF FR JAB 14 0 3 3 0 0.0 0.0 0.0 0 | IEAM GP GS TK S A TFL YDS SK YDS QBH NO YDS LG TD PD FF FR TD JAB 14 0 3 3 0 0.0 0.0 0.0 0 | IEAM GP GS TK S A TFL YDS SK YDS QBH NO YDS LG TD PD FF FR TD YDS JAB 14 0 3 3 0 0.0 0.0 0.0 0 | IEAM GP GS TK S A TFL YDS SK YDS QBH NO YDS LG TD PD FF FR TD YDS TK JAB 14 0 3 3 0 0.0 0.0 0.0 0 | IEAM GP GS TK S A TFL YDS SK YDS QBH NO YDS LG TD PD FF FR TD YDS TK S A JAB 14 0 3 3 0 0.0 0.0 0.0 0 | IEAM GP GS TK S A TFL YDS SK YDS QBH NO YDS LG TD PD FF FR TD YDS TK S A FF JAB 14 0 3 3 0 0.0 0.0 0.0 0 | IEAM GP GS TK S A TFL YDS SK YDS QBH NO YDS LG TD PD FF FR TD YDS TK S A FF FR JAB 14 0 3 3 0 0.0 0.0 0.0 0 |



7/47

TAKEOFF

- » Fourth-year defensive lineman who entered the League as a first-round pick (14th overall) in the 2020 NFL Draft.
- In 41 games (28 starts) with SF, has recorded 70 tackles, seven tackles for loss, 5.0 sacks, 11 quarterback hits, 46 QB pressures, one interception, and seven passes defensed.
- » Has appeared in six playoff games (three starts) with SF, recording 14 tackles, three tackles for loss, one quarterback hit, and five QB pressures.
- Pronounced: juh-VONN

7

2023 • SF • GP|GS|DNP|IA: 17|6|0|0 • 3|0

FLIGHT PATH

Appeared in every game (six starts) • Recorded 25 tackles, four tackles for loss, 3.5 sacks, six guarterback hits, 18 QB pressures, and three passes defensed • In three playoff games, registered nine tackles, two tackles for loss, one quarterback hit, and three quarterback pressures • Appeared in Super Bowl LVIII.

2022 • SF • 6|6|0|2 • 3|3

Appeared in six games (all starts) • Recorded four tackles and six QB pressures • Appeared in three playoff games (all starts), recording five tackles, one tackle for loss, and two passes defensed • Placed on injured reserve Week Six before being activated Week 16.

2021 • SF • 4|4|0|2

Appeared in four games (all starts), before being placed on injured reserve Week Eight for the remainder of the season • Recorded eight tackles, one quarterback hit, and seven QB pressures.

2020 • SF • 14|12|0|2

Appeared in 14 games (12 starts) • Recorded a career high 33 tackles, three tackles for loss, 1.5 sacks, four quarterback hits, 15 QB pressures, one interception, and four passes defensed.

OFF THE FIELD

Extra Motivation: Always known for his work ethic on and off the field, Kinlaw received a boost of extra motivation in the form of his daughter, Eden Amara, born in April of 2019. With his daughter as his why, Kinlaw reached a new level during his final year at South Carolina, earning national recognition, and positioning himself to be a first round pick in the 2020 NFL Draft. "When she was born, not that he didn't work hard before, but I saw a guy that was on a mission," South Carolina Head Coach Will Muschamp said. "[He] understood that there was a lot more out there for him right now in taking care of his daughter and taking care of his family."

| | | | JAVON | l KI | NL <i>I</i> | \W' | S NF | L RE | GUI | AR S | SEAS | ON | DEFE | NSI | VE S | TA | [S | TICS | 3 | | | | | | | | |
|------|-------|----|-------|------|-------------|-----|------|-------|-----|------|------|----|-------|------|------|----|----|------|-----|-----|----|---|----|----|----|-----|---|
| | | | | | | | TA | CKLES | 3 | | | | NTERO | EPTI | ONS | | | 0. F | UMB | | | | ST | | | MIS | C |
| DATE | TEAM | GP | GS | TK | S | A | TFL | YDS | SK | YDS | QBH | NO | YDS | LG | TD | PD | FF | FR | TD | YDS | TK | S | A | FF | FR | S | Α |
| 2020 | 49ers | 14 | 12 | 33 | 15 | 18 | 3 | 8 | 1.5 | 7.5 | 4 | 1 | 27 | 27t | 1 | 4 | 0 | 0 | 0 | 0 | 0 | 0 | 0 | 0 | 0 | 0 | 0 |
| 2021 | 49ers | 4 | 4 | 8 | 1 | 7 | 0 | 0 | 0.0 | 0.0 | 1 | 0 | 0 | 0 | 0 | 0 | 0 | 0 | 0 | 0 | 0 | 0 | 0 | 0 | 0 | 0 | 0 |
| 2022 | 49ers | 6 | 6 | 4 | 2 | 2 | 0 | 0 | 0.0 | 0.0 | 0 | 0 | 0 | 0 | 0 | 0 | 0 | 0 | 0 | 0 | 0 | 0 | 0 | 0 | 0 | 0 | 0 |
| 2023 | 49ers | 17 | 6 | 25 | 13 | 12 | 4 | 34 | 3.5 | 34.5 | 6 | 0 | 0 | 0 | 0 | 3 | 0 | 0 | 0 | 0 | 0 | 0 | 0 | 0 | 0 | 0 | 0 |
| | TALS | 41 | 28 | 70 | 31 | 39 | 7 | 42 | 5.0 | 42.0 | 11 | 1 | 27 | 27T | 1 | 7 | 0 | 0 | 0 | 0 | 0 | 0 | 0 | 0 | 0 | 0 | 0 |

2023 GAME-BY-GAME REGULAR-SEASON STATISTICS (49ERS)

| | | | | | | TA | CKLES | | | | IN | TERC | PΠ | ONS | | | 0. F | UMB | | | S | Ī | | MI | SC | | |
|---------|---------------|------|----|----|------|-----|-------|-----|-----|-----|----|------|----|-----|----|----|------|-----|-----|----|-----|----|----|----|----|------|-------|
| DATE | OPPONENT | P/S | TK | S | Α | SK | YDS | TFL | YDS | QBH | ИО | YDS | LG | TD | PD | FF | FR | TD | YDS | TK | SA | FF | FR | S | Α | W/L | SCORE |
| 09/10 | at Steelers | Р | 1 | 1 | 0 | 0.0 | 0.0 | 0 | 0 | 0 | 0 | 0 | 0 | 0 | 0 | 0 | 0 | 0 | 0 | 0 | 0 (| 0 | 0 | 0 | 0 | W | 30-7 |
| 09/17 | at Rams | Р | 1 | 0 | 1 | 0.0 | 0.0 | 0 | 0 | 0 | 0 | 0 | 0 | 0 | 1 | 0 | 0 | 0 | 0 | 0 | 0 (| 0 | 0 | 0 | 0 | W | 30-23 |
| 09/21 | Giants | Р | 0 | 0 | 0 | 0.0 | 0.0 | 0 | 0 | 0 | 0 | 0 | 0 | 0 | 0 | 0 | 0 | 0 | 0 | 0 | 0 (| 0 | 0 | 0 | 0 | W | 30-12 |
| 10/01 | Cardinals | Ρ | 1 | 1 | 0 | 0.0 | 0.0 | 0 | 0 | 0 | 0 | 0 | 0 | 0 | 0 | 0 | 0 | 0 | 0 | 0 | 0 (| 0 | 0 | 0 | 0 | W | 35-16 |
| 10/08 | Cowboys | Ρ | 0 | 0 | 0 | 0.0 | 0.0 | 0 | 0 | 0 | 0 | 0 | 0 | 0 | 0 | 0 | 0 | 0 | 0 | 0 | 0 (| 0 | 0 | 0 | 0 | W | 42-10 |
| 10/15 | at Browns | Р | 2 | 0 | 2 | 0.0 | 0.0 | 0 | 0 | 0 | 0 | 0 | 0 | 0 | 1 | 0 | 0 | 0 | 0 | 0 | 0 (| 0 | 0 | 0 | 0 | L | 17-19 |
| 10/23 | at Vikings | Р | 1 | 1 | 0 | 0.0 | 0.0 | 0 | 0 | 0 | 0 | 0 | 0 | 0 | 0 | 0 | 0 | 0 | 0 | 0 | 0 (| 0 | 0 | 0 | 0 | L | 17-22 |
| 10/29 | Bengals | Р | 1 | 1 | 0 | 0.0 | 0.0 | 0 | 0 | 1 | 0 | 0 | 0 | 0 | 0 | 0 | 0 | 0 | 0 | 0 | 0 (| 0 | 0 | 0 | 0 | L | 17-31 |
| 11/12 | at Jaguars | S | 1 | 1 | 0 | 0.0 | 0.0 | 0 | 0 | 0 | 0 | 0 | 0 | 0 | 1 | 0 | 0 | 0 | 0 | 0 | 0 (| 0 | 0 | 0 | 0 | W | 34-3 |
| 11/19 | Buccaneers | Р | 2 | 1 | 1 (| 0.0 | 0.0 | 0 | 0 | 0 | 0 | 0 | 0 | 0 | 0 | 0 | 0 | 0 | 0 | 0 | 0 (| 0 | 0 | 0 | 0 | W | 27-14 |
| 11/23 | at Seahawks | Р | 1 | 1 | 0 | 0.0 | 0.0 | 0 | 0 | 1 | 0 | 0 | 0 | 0 | 0 | 0 | 0 | 0 | 0 | 0 | 0 (| 0 | 0 | 0 | 0 | W | 31-13 |
| 12/03 | at Eagles | Ρ | 4 | 2 | 2 | 2.0 | 24.0 | 2 | 24 | 2 | 0 | 0 | 0 | 0 | 0 | 0 | 0 | 0 | 0 | 0 | 0 (| 0 | 0 | 0 | 0 | W | 42-19 |
| 12/10 | Seahawks | S | 3 | 2 | 1 (| 0.5 | 3.5 | 1 | 3 | 1 | 0 | 0 | 0 | 0 | 0 | 0 | 0 | 0 | 0 | 0 | 0 (| 0 | 0 | 0 | 0 | W | 28-16 |
| 12/17 | at Cardinals | S | 2 | 1 | 1 | 1.0 | 7.0 | 1 | 7 | 1 | 0 | 0 | 0 | 0 | 0 | 0 | 0 | 0 | 0 | 0 | 0 (| 0 | 0 | 0 | 0 | W | 45-29 |
| 12/25 | Ravens | S | 1 | 0 | 1 (| 0.0 | 0.0 | 0 | 0 | 0 | 0 | 0 | 0 | 0 | 0 | 0 | 0 | 0 | 0 | 0 | 0 (| 0 | 0 | 0 | 0 | L | 19-33 |
| 12/31 | at Commanders | S | 2 | 0 | 2 | 0.0 | 0.0 | 0 | 0 | 0 | 0 | 0 | 0 | 0 | 0 | 0 | 0 | 0 | 0 | 0 | 0 (| 0 | 0 | 0 | 0 | W | 27-10 |
| 01/07 | Rams | S | 2 | 1 | 1 (| 0.0 | 0.0 | 0 | 0 | 0 | 0 | 0 | 0 | 0 | 0 | 0 | 0 | 0 | 0 | 0 | 0 (| 0 | 0 | 0 | 0 | L | 20-21 |
| 2023 TO | TALS | 17-6 | 25 | 13 | 12 3 | 3.5 | 34.5 | 4 | 34 | 6 | 0 | 0 | 0 | 0 | 3 | 0 | 0 | 0 | 0 | 0 | 0 (| 0 | 0 | 0 | 0 | 12-5 | |



IETS.

TAKEOFF

- » Second-year tight end who was selected by the New York Jets in the seventh round of the 2023 NFL Draft.
- » Has appeared in one career game.
- » Pronounced: KOO-ntz

2023 • Jets

FLIGHT PATH

2023 • Jets • GP|GS|DNP|IA: 1|0|0|1

Appeared in one game on special teams • Spent majority of the season on the practice squad.

IETS

OF NOTE

RÉLATÍVÉLY ATHLETIC: His perfect 10.00 Relative Athletic Score (RAS) - a method of comparing a player's athletic tests to their size and past performance that combines all of a player's measurements, including height, weight, wingspan, hand size, athletics, and drill performance - was the best score out of the 1,020 tight ends measured from 1987 to 2023.

CAMP HILL CHAMP: At Camp Hill (PA) HS he helped team win back-to-back Division 3 Class A Championships (2014 and 2015) • A team captain as a senior, he was picked for the USA Today All-USA Pennsylvania Football Team and was selected to Pennsylvania Football Writers All-State Class 2A First Team.

TRIPLE SPORT THREAT: In addition to two championships in football, won the State Class AA Championship in the 110-meter hurdles (2017) and the district title for the 300-meter hurdles three separate times • As a sophomore and junior, won the district in the high jump and won titles in the 4x100 and 4x400 relays • Additionally, he played on the basketball team for three years.

| | | ZAC | CK KUNT | Z'S NFL | REGULAR | SEASON | RUSHIN | G/RECE | EIVING STA | ATISTICS | | | |
|--------|------|-----|---------|---------|---------|---------|--------|--------|------------|----------|-------|----|----|
| | | | | | RE(| CEIVING | | | | RU | SHING | | |
| DATE | TEAM | GP | GS | NO. | YDS. | AVG. | LG | TD | NO. | YDS. | AVG. | LG | TD |
| 2023 | Jets | 1 | 0 | 0 | 0 | 0.0 | 0 | 0 | 0 | 0 | 0.0 | 0 | 0 |
| NFL TO | TALS | 1 | 0 | 0 | 0 | 0.0 | 0 | 0 | 0 | 0 | 0.0 | 0 | 0 |



1315

TAKEOFF

» Rookie offensive lineman who signed with the Jets as an undrafted free agent (2024).

BEFORE THE NFL

- Played five years at Arkansas (2019-23) as an offensive lineman where he appeared in 48 games (47 starts), recording 1,737 offensive snaps in his junior and senior seasons combined (2022-23). As a senior at Arkansas (2023) with the Razorbacks, allowed only three sacks in 378 passing yards while his pass blocking grade of
- 78.7 was second-best on the team.
- » In 2022, started in all 13 games, and helped the team gain 6,128 total yards, the second-most in school history while rushing for 3,077 yards is the 10th most in school history.
- » As a sophomore (2021) at Arkansas, appeared and started in all 13 games, lining up primarily at left guard where he played in 890 snaps throughout the season, posting seven games with a pass blocking grade of 80.0 or higher.

| | | | | BRADY LATHAM'S COLLEGE STATISTICS |
|--------|----------|----|----|-----------------------------------|
| DATE | TEAM | GP | GS | |
| 2019 | Arkansas | 2 | 0 | |
| 2020 | Arkansas | 10 | 10 | |
| 2021 | Arkansas | 13 | 13 | |
| 2022 | Arkansas | 12 | 12 | |
| 2023 | Arkansas | 11 | 11 | |
| TOTALS | | 48 | 46 | |



IETS

TAKEOFF

- » Sixth-year wide receiver who entered the NFL as an undrafted free agent with JAX (2018).
- » Signed with the New York Jets as an unrestricted free agent (2023).
- In 71 career games (52 starts) with GB (2018-22) and the Jets (2023-present), has totaled 2,547 yards and 21 touchdowns on 192 receptions and added 70 yards on eight carries.
- » Has appeared in five postseason games (four starts) all with GB and has totaled 200 yards and a touchdown on 11 receptions.
- » Pronounced: Iuh-ZARD

2022 a lote

FLIGHT PATH

2023 • Jets • GP|GS|DNP|IA: 14|12|0|3

Appeared in 14 games (12 starts) • Recorded 311 yards and one touchdown on 23 receptions.

2022 • GB • 15|15|0|2

Started in all 15 games he appeared • Registered single-season bests in receptions (60) and receiving yards (788) with six touchdowns.

2021 • GB • 15|13|0|1 • 1|1

Appeared in 15 games (13 starts) • Totaled 513 yards and a single-season best eight touchdowns on 40 receptions • All eight scores came between Weeks Six-18, tied for the fifth-most in the League in that span • Started in the postseason contest, catching one pass for six yards.

2020 • GB • 10|9|0|0 • 2|1

Appeared in 10 games (nine starts), missing six games on IR in the middle of the season • Totaled 451 yards and three touchdowns on 33 receptions • Played both postseason contests (one start) and caught seven passes for 158 yards, including a 58-yard touchdown to seal the Divisional round win vs. LAR.

2019 • GB • 16|3|0|1 • 2|2

Appeared in all 16 games (three starts) • Totaled 477 yards and three touchdowns on 35 receptions, to finish second on the team • Made his postseason debut, starting both games and catching three passes for 36 yards.

2018 • JAX, GB • 1|0|0|1

Spent the first 15 weeks on the JAX practice squad before signing to the GB active roster (12/18) • Appeared in one game and was inactive for another • Caught a pass in his lone offensive play.

OFF THE FIELD

FAMILY AFFAIR: His father, Kevin, played defensive back at Iowa State (1990-93) and was teammates at Iowa State with his brother, Anthony, who played linebacker for the Cyclones (2013-16).

2024 NEW YORK JETS MEDIA INFORMATION

OF NOTE

SCHOOL RECORD: Finished his Cyclones career as the school's all-time leader in receptions (241), receiving yards (3,360), and 100-yard receiving games (12), while his 26 receiving touchdowns were second • Caught a pass in all 48 games played, setting a school record and establishing the nation's best active streak upon graduation • A two-time First Team All-Conference selection, he became the first player in school history to post 40-plus receptions and 500-plus receiving yards in four consecutive seasons.

IOWA'S NO. 1: The No. 1 rated college prospect in Iowa by Rivals.com, he was a three-time Des Moines Register Elite All-State pick, twice as a defensive back (2011, 2012) and once as a wide receiver (2013) • Named the Western Iowa Offensive Player of the Year (2013) and the Western Iowa Defensive Player of Year (2012).

| | | ALLEN | I LAZAR | D'S NFL | REGULAR | SEASON | RUSHIN | G/RECE | IVING ST | ATISTICS | | | |
|--------|---------|-------|---------|---------|---------|--------|--------|--------|----------|----------|-------|----|----|
| | | | | | RECE | IVING | | | | RUS | SHING | | |
| DATE | TEAM | GP | GS | NO. | YDS. | AVG. | LG | TD | NO. | YDS. | AVG. | LG | TD |
| 2018 | Jaguars | 0 | 0 | 0 | 0 | 0.0 | 0 | 0 | 0 | 0 | 0.0 | 0 | 0 |
| 2018 | Packers | 1 | 0 | 1 | 7 | 7.0 | 7 | 0 | 0 | 0 | 0.0 | 0 | 0 |
| 2018 | TOTAL | 1 | 0 | 1 | 7 | 7.0 | 7 | 0 | 0 | 0 | 0.0 | 0 | 0 |
| 2019 | Packers | 16 | 3 | 35 | 477 | 13.6 | 43 | 3 | 1 | 21 | 21.0 | 21 | 0 |
| 2020 | Packers | 10 | 9 | 33 | 451 | 13.7 | 72 | 3 | 2 | 17 | 8.5 | 19 | 0 |
| 2021 | Packers | 15 | 13 | 40 | 513 | 12.8 | 42 | 8 | 3 | 32 | 10.7 | 14 | 0 |
| 2022 | Packers | 15 | 15 | 60 | 788 | 13.1 | 47 | 6 | 2 | 0 | 0.0 | 1 | 0 |
| 2023 | Jets | 14 | 12 | 23 | 311 | 13.5 | 39 | 1 | 0 | 0 | 0.0 | 0 | 0 |
| NFL TO | TALS | 71 | 52 | 192 | 2,547 | 13.3 | 72 | 21 | 8 | 70 | 8.8 | 21 | 0 |

| | | ALL | EN LAZ | ARD'S N | FL POSTS | EASON R | JSHING/ | RECEIVI | NG STAT | ISTICS | | | |
|--------|---------|-----|--------|---------|----------|---------|---------|---------|---------|--------|-------|----|----|
| | | | | | REC | EIVING | | | | RU | SHING | | |
| DATE | TEAM | GP | GS | NO. | YDS. | AVG. | LG | TD | NO. | YDS. | AVG. | LG | TD |
| 2019 | Packers | 2 | 2 | 3 | 36 | 12.0 | 19 | 0 | 1 | 5 | 5.0 | 5 | 0 |
| 2020 | Packers | 2 | 1 | 7 | 158 | 22.6 | 58t | 1 | 0 | 0 | 0.0 | 0 | 0 |
| 2021 | Packers | 1 | 1 | 1 | 6 | 6.0 | 6 | 0 | 0 | 0 | 0.0 | 0 | 0 |
| NFL TO | TALS | 5 | 4 | 11 | 200 | 18.2 | 58T | 1 | 1 | 5 | 5.0 | 5 | 0 |

100-YARD RECEIVING GAMES (3): REGULAR SEASON

| DATE | TEAM | NO. | YDS. | AVG. | LG | TD |
|----------|-----------|-----|------|------|----|----|
| 12/01/19 | at Giants | 3 | 103 | 34.3 | 43 | 1 |
| 09/27/20 | at Saints | 6 | 146 | 24.3 | 72 | 1 |
| 10/02/22 | PATRIOTS | 6 | 116 | 19.3 | 32 | 0 |

2023 GAME-RY-GAME REGIII AR-SEASON STATISTICS (JETS)

| | | | 2020 (| IVIAIT-DI. | | LUULAI | I OLAGE | ואוט וות | ٠, | , | | | | |
|---------|-------------|-------|--------|------------|--------|--------|------------|----------|------|-------|----|----|------|--------|
| | | | | REC | EIVING | | | | RUS | SHING | | | | |
| DATE | OPPONENT | P/S | NO. | YDS. | AVG. | LG | TD | NO. | YDS. | AVG. | LG | TD | W/L | SCORE |
| 09/11 | Bills | S | 2 | 46 | 23.0 | 24 | 0 | 0 | 0 | 0.0 | 0 | 0 | W | 22-16+ |
| 09/17 | at Cowboys | S | 2 | 23 | 11.5 | 14 | 0 | 0 | 0 | 0.0 | 0 | 0 | L | 10-30 |
| 09/24 | Patriots | S | 3 | 39 | 13.0 | 21 | 0 | 0 | 0 | 0.0 | 0 | 0 | L | 10-15 |
| 10/01 | Chiefs | S | 3 | 61 | 20.3 | 39 | 1 | 0 | 0 | 0.0 | 0 | 0 | L | 20-23 |
| 10/08 | at Broncos | S | 3 | 33 | 11.0 | 12 | 0 | 0 | 0 | 0.0 | 0 | 0 | W | 31-21 |
| 10/15 | Eagles | S | 1 | 8 | 8.0 | 8 | 0 | 0 | 0 | 0.0 | 0 | 0 | W | 20-14 |
| 10/29 | at Giants | S | 3 | 45 | 15.0 | 29 | 0 | 0 | 0 | 0.0 | 0 | 0 | W | 13-10+ |
| 11/06 | Chargers | S | 2 | 18 | 9.0 | 12 | 0 | 0 | 0 | 0.0 | 0 | 0 | L | 6-27 |
| 11/12 | at Raiders | S | 1 | 17 | 17.0 | 17 | 0 | 0 | 0 | 0.0 | 0 | 0 | L | 12-16 |
| 11/19 | at Bills | S | 0 | 0 | 0.0 | 0 | 0 | 0 | 0 | 0.0 | 0 | 0 | L | 6-32 |
| 11/24 | Dolphins | | | | | | INACTIV | Έ | | | | | L | 13-34 |
| 12/03 | Falcons | Р | 0 | 0 | 0.0 | 0 | 0 | 0 | 0 | 0.0 | 0 | 0 | L | 8-13 |
| 12/10 | Texans | S | 0 | 0 | 0.0 | 0 | 0 | 0 | 0 | 0.0 | 0 | 0 | W | 30-6 |
| 12/17 | at Dolphins | S | 3 | 21 | 7.0 | 11 | 0 | 0 | 0 | 0.0 | 0 | 0 | L | 0-30 |
| 12/24 | Commanders | Р | 0 | 0 | 0.0 | 0 | 0 | 0 | 0 | 0.0 | 0 | 0 | W | 30-28 |
| 12/28 | at Browns | | | | | | INACTIV | Έ | | | | | L | 20-37 |
| 01/07 | at Patriots | | | | | 01 | I INACTIVE | ELIST | | | | | W | 17-3 |
| 2023 TO | DTALS | 14-12 | 23 | 311 | 13.5 | 39 | 1 | 0 | 0 | 0.0 | 0 | 0 | 7-10 | |

+ - Overtime



IETS

TAKEOFF

- » First-year offensive lineman who signed with the Jets prior to training camp (2024).
- » Played for the San Antonio Brahmas of the UFL.
- » Pronounced: Ie-vow

JETS.

BEFORE THE NFL

» Named to the inaugural 2024 All-UFL Team.

Six-year offensive lineman who saw action in 32 games at center, tackle, and guard positions at Hawaii • As a sixth-year senior, was one of four offensive players to start all 13 games, allowed one sack, posted a pass protection success rate of 97%, and was named an All-Mountain West honorable mention • Transferred to Hawaii in 2018 after playing two seasons at City College of San Francisco in California.

IETS

OF NOTE

» Born in Pago Pago, American Samoa.



14/5

TAKEOFF

- » First-year quarterback who signed with the New York Jets during training camp (2024).
- » Signed with the Detroit Lions as an UDFA in 2023 prior to being waived at the start of the season.

13/5

BEFORE THE NFL

- Spent four seasons at Nebraska (2018-21) prior to transferring to Kansas State (2022-23).
 In five seasons (49 games), he totaled 9,752 career yards completing 788 passes on 1,239 attempts, while adding 51 touchdowns and
- » As a member of the Wildcats (2022), he started in nine of the team's 10 games and completed 118 of 184 passes (64.1%) for 1,261 yards, six touchdowns and one interception for a 131.4 passer rating He rushed 111 times for 627 yards (5.6 avg.) and 10 touchdowns.
- » Set Nebraska school records for career offense (10,792), completions (670) and 300-yard total offense games (19) Became the first player in Nebraska school history with four 1,000-yard passing season's • Was the first three-time team captain in Huskers history.

OF NOTE

- » Earned his MBA from Kansas State in 2023.
- >> Earned his bachelor's degree in management from Nebraska in 2021.
- » Attended Clovis West High School in Fresno, Calif.



JETS.

TAKEOFF

- » Second-year linebacker who entered the NFL as an undrafted free agent in 2022 with SF.
- » Acquired by the New York Jets via free agency signing and added to the practice squad prior to the start of the 2023 season.

JETS.

FLIGHT PATH

2023 • Jets • GP|GS|DNP|IA: 2|0|0|0

Appeared in two games on special teams • Spent majority of season as a member of the practice squad.

2022 • SF

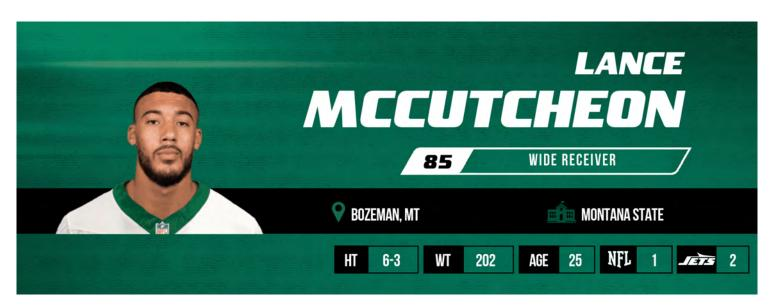
Did not see any game action • Spent entire season as a member of the practice squad.

IETS

BEFORE THE NFL

Four-year linebacker at Indiana • Team captain • Finished his career at Indiana with 241 tackles, 5.5 sacks, 16.5 tackles for loss, four interceptions, one forced fumble, one fumble recovery, 17 passes defensed, and 10 quarterback pressures • Graduated in 2020 with a liberal studies degree.

| | | MARC | ELINO I | MC | CR/ | AR | Y-BA | LL'S | NF | L REC | GULA | R S | EASC |) N C | EFE | ENS | IVE | ST/ | ATI(| STICS | 3 | | | | | | |
|------|-------|------|---------|----|-----|----|------|-------|-----|-------|------|-----|-------|-------|-----|-----|-----|------|------|-------|----|---|----|----|----|-----|------------|
| | | | | | | | T/ | ACKLE | S | | | | NTERO | ЕРП | ONS | | | 0. F | UMI: | } | | | ST | | | MIS | 3 C |
| DATE | TEAM | GP | GS | TK | S | Α | TFL | YDS | SK | YDS | QBH | ИО | YDS | LG | TD | PD | FF | FR | TD | YDS | TK | S | Α | FF | FR | S | Α |
| 2022 | 49ers | 0 | 0 | 0 | 0 | 0 | 0 | 0 | 0.0 | 0.0 | 0 | 0 | 0 | 0 | 0 | 0 | 0 | 0 | 0 | 0 | 0 | 0 | 0 | 0 | 0 | 0 | 0 |
| 2023 | 49ers | 0 | 0 | 0 | 0 | 0 | 0 | 0 | 0.0 | 0.0 | 0 | 0 | 0 | 0 | 0 | 0 | 0 | 0 | 0 | 0 | 0 | 0 | 0 | 0 | 0 | 0 | 0 |
| 2023 | Jets | 2 | 0 | 0 | 0 | 0 | 0 | 0 | 0.0 | 0.0 | 0 | 0 | 0 | 0 | 0 | 0 | 0 | 0 | 0 | 0 | 0 | 0 | 0 | 0 | 0 | 0 | 0 |
| 2023 | TOTAL | 2 | 0 | 0 | 0 | 0 | 0 | 0 | 0.0 | 0.0 | 0 | 0 | 0 | 0 | 0 | 0 | 0 | 0 | 0 | 0 | 0 | 0 | 0 | 0 | 0 | 0 | 0 |
| | TALS | 2 | 0 | 0 | 0 | 0 | 0 | 0 | 0.0 | 0.0 | 0 | 0 | 0 | 0 | 0 | 0 | 0 | 0 | 0 | 0 | 0 | 0 | 0 | 0 | 0 | 0 | 0 |



14/5

TAKEOFF

First-year wide receiver who entered the NFL as an undrafted free agent with LAR (2022). Signed to the New York Jets practice squad after Week Eight (2023).

ETS 2023 • LAC, Jets • GP|GS|DNP|IA: 10|1|0|0 **FLIGHT PATH**

Saw action in 10 games (one start) in his rookie season with the Rams • Signed with the Jets Week Eight.

BEFORE THE NFL

- BEFORE THE NFL
 McCutcheon finished at Montana State with a school record setting 19.1 yards per catch, ranking 10th in school history in yards (1,741) and eighth in touchdowns (13).
- His senior year, McCutcheon also set the MSU and Big Sky single-season record averaging 19.3 yards per catch and his five 100-yard games ranked second in MSU history.

 Averaging 81.3 yards per game, McCutcheon ranked third in the Big Sky and a league record in total yards (1,219), earning him First
- Team All-Big Sky honors and a spot in the NFLPA Collegiate bowl.
- In 2019, he ranked fifth on the team with 197 yards and two touchdowns.
- » In MSU's second round playoff win over UAlbany, McCutcheon made two catches, both touchdowns, for 91 yards.

- During his sophomore season, McCutcheon played in all 13 games and made a season-high five catches vs Idaho.
 He also played in all 11 games his freshman season, where he caught three passes for 128 total yards and a touchdown.
 McCutcheon's first collegiate appearance was against Washington State and his first start came when the Bobcats defeated No. 17 ranked North Dakota, both in 2017.
- » McCutcheon led Bozeman High to the 2015 Class AA State Championship and was a captain during his senior season, when he earned First Team Class AA All-State honors at receiver and cornerback.
- As a senior, McCutcheon was First Team All-Conference at receiver and cornerback and caught 40 passes for 780 vards with 12 touchdowns and 10 interceptions.
- He was twice named to the Academic All-State team and lettered in basketball as well as track and field
- » McCutcheon was enrolled in University Studies at MSU.

| | | LANCE M | CCUTCH | IEON'S N | FL REGUI | AR SEAS | ON RUS | HING/RI | ECEIVING | STATIST | CS | | |
|--------|--------|---------|--------|----------|----------|---------|--------|---------|----------|---------|------|----|----|
| | | | | RUSHING | | | | | | | | | |
| DATE | TEAM | GP | GS | NO. | YDS. | AVG. | LG | TD | NO. | YDS. | AVG. | LG | TD |
| 2022 | Rams | 10 | 1 | 0 | 0 | 0.0 | 0 | 0 | 0 | 0 | 0.0 | 0 | 0 |
| 2023 | Texans | 0 | 0 | 0 | 0 | 0.0 | 0 | 0 | 0 | 0 | 0.0 | 0 | 0 |
| NFL TO | TALS | 10 | 1 | 0 | 0 | 0.0 | 0 | 0 | 0 | 0 | 0.0 | 0 | 0 |



4/5

TAKEOFF

- » Second-year edge who was selected by the New York Jets in the first round (15th overall) of the 2023 NFL Draft.
- In 15 career games, has recorded 14 tackles, four tackles for loss, 3.0 sacks, 14 QB pressures, five quarterback hits, and one forced fumble.

IETS

FLIGHT PATH

2023 • Jets • GP|GS|DNP|IA: 15|0|0|2

Appeared in 15 games • Recorded 14 tackles, four tackles for loss, 3.0 sacks, five quarterback hits, 14 QB pressures, and one forced fumble Among the 44 rookies to record at least 50 pass rush snaps, finished third in pressure rate (15.2).

OFF THE FIELD

FOUR-SPORT ATHLETE: Lettered in basketball, track and field and baseball at Waukesha North (WI) HS and was named the 2018 Classic 8 Player of the Year in basketball, averaging 18.3 points and 12.8 rebounds and was the Division I state track & field discus champion and third in the high jump.

STATS PACK

STATS PACK
PRESSURE RATE: Among the 44 rookies with at least 50 pass rush snaps, first-round selection Will McDonald finished third in pressure rate at 15.2% last season (2023).

| PF | PRESSURE RATE 2023 ROOKIES (MIN. 50 PASS RUSH SNAPS) | | | | | | | | | | | | | | |
|-------------------------------|--|-------|-----------|-------|--|--|--|--|--|--|--|--|--|--|--|
| Player | Team | Snaps | Pressures | Pct. | | | | | | | | | | | |
| Will Anderson | HST | 371 | 64 | 17.3% | | | | | | | | | | | |
| Ivan Pace | MIN | 110 | 18 | 16.4% | | | | | | | | | | | |
| Will McDonald IV | Jets | 92 | 14 | 15.2% | | | | | | | | | | | |
| Nick Herbig | PIT | 69 | 10 | 14.5% | | | | | | | | | | | |
| Myles Murphy | CIN | 160 | 23 | 14.4% | | | | | | | | | | | |
| (according to Next Gen Stats) | | | | | | | | | | | | | | | |

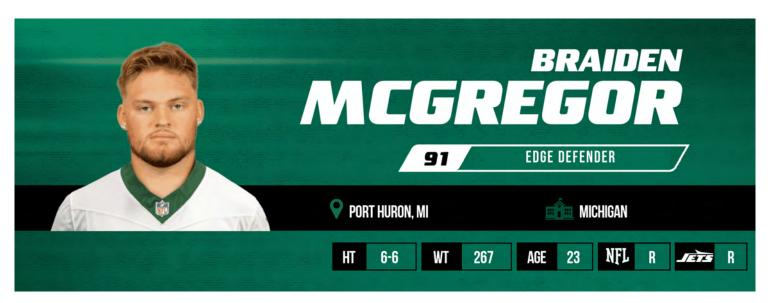
| | | V | /ILL MC | DO | NA | LD | IV'S | NFL | . RE | GULA | AR SE | ASC | N DI | 111 | ISI | VE S | TA | TIST | TICS | 3 | | | | | | | |
|--------|---------|----|---------|----|----|----|------|-----|------|------|-------|-----------------------|------|-----|-----|------|----|------|------|-----|----|---|----|----|------|---|---|
| | TACKLES | | | | | | | | | | | INTERCEPTIONS O. FUMB | | | | | | | | | | | ST | | MISO | | |
| DATE | TEAM | GP | GS | TK | S | Α | TFL | YDS | SK | YDS | QBH | NO | YDS | LG | TD | PD | FF | FR | TD | YDS | TK | S | A | FF | FR | S | |
| 2023 | Jets | 15 | 0 | 14 | 9 | 5 | 4 | 33 | 3.0 | 25.5 | 5 | 0 | 0 | 0 | 0 | 0 | 1 | 0 | 0 | 0 | 0 | 0 | 0 | 0 | 1 | 0 | 0 |
| NFL TO | TALS | 15 | 0 | 14 | 9 | 5 | 4 | 33 | 3.0 | 25.5 | 5 | 0 | 0 | 0 | 0 | 0 | 1 | 0 | 0 | 0 | 0 | 0 | 0 | 0 | 1 | 0 | 0 |

2023 GAME-BY-GAME REGULAR-SEASON STATISTICS (JETS)

| | TACKLES INTERCEPTIONS | | | | | | | | | | | | | O. FUMB | | | | | | SТ | | | MIS | | | | | |
|---------|-----------------------|------|----|---|---|-----|------|-----|-----|-----|----|-------|-----|---------|-----|---|---|---|---|----|---|---|-----|----|---|---|-------|--------|
| DATE | OPPONENT | P/S | TK | S | Α | SK | YDS | TFL | YDS | QBH | NO | YDS | | | PD | | | | | TK | | | FF | FR | S | - | W/L/T | SCORE |
| 09/11 | Bills | Р | 1 | 1 | 0 | 0.0 | 0.0 | 0 | 0 | 0 | 0 | 0 | 0 | 0 | 0 | 0 | 0 | 0 | 0 | 0 | 0 | 0 | 0 | 0 | 0 | 0 | W | 22-16+ |
| 09/17 | at Cowboys | | | | | | | | | | | ON IN | ACT | IVE L | IST | | | | ' | | | | | | | | L | 10-30 |
| 09/24 | Patriots | Р | 0 | 0 | 0 | 0.0 | 0.0 | 0 | 0 | 0 | 0 | 0 | 0 | 0 | 0 | 0 | 0 | 0 | 0 | 0 | 0 | 0 | 0 | 0 | 0 | 0 | L | 10-15 |
| 10/01 | Chiefs | Р | 0 | 0 | 0 | 0.0 | 0.0 | 0 | 0 | 0 | 0 | 0 | 0 | 0 | 0 | 0 | 0 | 0 | 0 | 0 | 0 | 0 | 0 | 0 | 0 | 0 | L | 20-23 |
| 10/08 | at Broncos | Р | 0 | 0 | 0 | 0.0 | 0.0 | 0 | 0 | 0 | 0 | 0 | 0 | 0 | 0 | 0 | 0 | 0 | 0 | 0 | 0 | 0 | 0 | 1 | 0 | 0 | W | 31-21 |
| 10/15 | Eagles | Р | 0 | 0 | 0 | 0.0 | 0.0 | 0 | 0 | 0 | 0 | 0 | 0 | 0 | 0 | 0 | 0 | 0 | 0 | 0 | 0 | 0 | 0 | 0 | 0 | 0 | W | 20-14 |
| 10/29 | at Giants | Р | 1 | 1 | 0 | 0.0 | 0.0 | 0 | 0 | 0 | 0 | 0 | 0 | 0 | 0 | 0 | 0 | 0 | 0 | 0 | 0 | 0 | 0 | 0 | 0 | 0 | W | 13-10+ |
| 11/06 | Chargers | Р | 1 | 0 | 1 | 0.5 | 2.5 | 0 | 0 | 0 | 0 | 0 | 0 | 0 | 0 | 1 | 0 | 0 | 0 | 0 | 0 | 0 | 0 | 0 | 0 | 0 | L | 6-27 |
| 11/12 | at Raiders | | | | | | | | | · | | ON IN | ACT | IVE L | IST | | | | · | | | | | • | | | L | 12-16 |
| 11/19 | at Bills | Р | 2 | 1 | 1 | 0.0 | 0.0 | 1 | 6 | 2 | 0 | 0 | 0 | 0 | 0 | 0 | 0 | 0 | 0 | 0 | 0 | 0 | 0 | 0 | 0 | 0 | L | 6-32 |
| 11/24 | Dolphins | Р | 2 | 2 | 0 | 0.0 | 0.0 | 0 | 0 | 0 | 0 | 0 | 0 | 0 | 0 | 0 | 0 | 0 | 0 | 0 | 0 | 0 | 0 | 0 | 0 | 0 | L | 13-34 |
| 12/03 | Falcons | Р | 0 | 0 | 0 | 0.0 | 0.0 | 0 | 0 | 0 | 0 | 0 | 0 | 0 | 0 | 0 | 0 | 0 | 0 | 0 | 0 | 0 | 0 | 0 | 0 | 0 | L | 8-13 |
| 12/10 | Texans | Р | 1 | 1 | 0 | 1.0 | 3.0 | 1 | 3 | 1 | 0 | 0 | 0 | 0 | 0 | 0 | 0 | 0 | 0 | 0 | 0 | 0 | 0 | 0 | 0 | 0 | W | 30-6 |
| 12/17 | at Dolphins | Р | 1 | 0 | 1 | 0.5 | 4.0 | 0 | 0 | 1 | 0 | 0 | 0 | 0 | 0 | 0 | 0 | 0 | 0 | 0 | 0 | 0 | 0 | 0 | 0 | 0 | L | 0-30 |
| 12/24 | Commanders | Р | 1 | 0 | 1 | 0.0 | 0.0 | 0 | 0 | 0 | 0 | 0 | 0 | 0 | 0 | 0 | 0 | 0 | 0 | 0 | 0 | 0 | 0 | 0 | 0 | 0 | W | 30-28 |
| 12/28 | at Browns | Р | 1 | 1 | 0 | 0.0 | 0.0 | 1 | 8 | 0 | 0 | 0 | 0 | 0 | 0 | 0 | 0 | 0 | 0 | 0 | 0 | 0 | 0 | 0 | 0 | 0 | L | 20-37 |
| 01/07 | at Patriots | Р | 3 | 2 | 1 | 1.0 | 16.0 | 1 | 16 | 1 | 0 | 0 | 0 | 0 | 0 | 0 | 0 | 0 | 0 | 0 | 0 | 0 | 0 | 0 | 0 | 0 | W | 17-3 |
| 2023 TO | TALS | 15-0 | 14 | 9 | 5 | 3.0 | 25.5 | 4 | 33 | 5 | 0 | 0 | 0 | 0 | 0 | 1 | 0 | 0 | 0 | 0 | 0 | 0 | 0 | 1 | 0 | 0 | 7-10 | |







1315

TAKEOFF

» Rookie edge who signed with the Jets as an undrafted free agent (2024).

BEFORE THE NFL

- Three-year letterman (2021-23) at Michigan who appeared in 38 games (18 starts) with the Wolverines, registering 48 tackles (26 solo), five passes defensed, and one forced fumble. Started all 15 games at edge rusher making 26 tackles in 2023, including tying for the team lead with a 9.0 tackles for loss, and added
- 4.5 sacks with seven QB pressures, three passes defensed, and one forced fumble Named All-Big Ten selection.
 Appeared in all 14 games during the 2022 season (three starts) with the Wolverines, making 16 tackles with a 5.0 tackles for loss, including 2.5 sacks, and two passes defensed.
- As a sophomore at Michigan (2021), played in nine games along the defensive line and contributed on special teams, making five tackles including one tackle for loss, and one QB pressure.
- » As a freshman in 2020 he did not see game action.

| | BRAIDEN MCGREGOR'S COLLEGE DEFENSIVE STATISTICS | | | | | | | | | | | | | | | | | | | | | | | | | | |
|---------|---|----|----|----|----|----|------|------|-----|------|-----|--------------------------|-----|----|----|----|----|----|----|-----|----|---|---|-----|----|---|---|
| TACKLES | | | | | | | | | | | | INTERCEPTIONS O. FUMB ST | | | | | | | | | | | | MIS | SC | | |
| DATE | TEAM | GP | GS | TK | S | Α | TFL | YDS | SK | YDS | QBH | NO | YDS | LG | TD | PD | FF | FR | TD | YDS | TK | S | Α | FF | FR | S | Α |
| 2020 | Michigan | 0 | 0 | 0 | 0 | 0 | 0.0 | 0.0 | 0.0 | 0.0 | 0 | 0 | 0 | 0 | 0 | 0 | 0 | 0 | 0 | 0 | 0 | 0 | 0 | 0 | 0 | 0 | 0 |
| 2021 | Michigan | 9 | 0 | 5 | 4 | 1 | 1.0 | 2.0 | 0.0 | 0.0 | 1 | 0 | 0 | 0 | 0 | 0 | 0 | 0 | 0 | 0 | 0 | 0 | 0 | 0 | 0 | 0 | 0 |
| 2022 | Michigan | 14 | 3 | 17 | 9 | 8 | 5.0 | 22.0 | 2.5 | 16.0 | 0 | 0 | 0 | 0 | 0 | 2 | 0 | 0 | 0 | 0 | 0 | 0 | 0 | 0 | 0 | 0 | 0 |
| 2023 | Michigan | 15 | 15 | 26 | 13 | 13 | 9.0 | 51.0 | 4.5 | 38.0 | 7 | 0 | 0 | 0 | 0 | 3 | 1 | 0 | 0 | 0 | 0 | 0 | 0 | 0 | 0 | 0 | 0 |
| TOTALS | | 38 | 18 | 48 | 26 | 22 | 15.0 | 75.0 | 7.0 | 54.0 | 8 | 0 | 0 | 0 | 0 | 5 | 1 | 0 | 0 | 0 | 0 | 0 | 0 | 0 | 0 | 0 | 0 |



7/47

TAKEOFF

- » Fifth-year defensive lineman who entered the League as a first-round draft selection (26th overall) by ATL in the 2017 NFL Draft.
- Signed with the New York Jets via free agency prior to 2024 training camp.

 In 64 career games (27 starts) with ATL (2017-20), CLE (2021), and LAR (2022), and has registered 98 tackles, 20.0 sacks, 25 tackles for loss, 53 quarterback hits, 142 QB pressures, two passes defensed, three forced fumbles, and one fumble recovered.
- » Has appeared in two career postseason games with ATL (2017), and recorded five tackles, two sacks, two quarterback hits, four QB pressures, two tackles for loss, and one pass defensed.
- Pronounced: tuh-CAR-ist

FLIGHT PATH

2022 • LAR • GP|GS|DNP|IA: 4|0|0|1

Appeared in four games • Registered one tackle.

2021 • CLE • 11|2|0|3

Appeared in 11 games (two starts) • Recorded 18 tackles, 2.5 sacks, three tackles for loss, eight quarterback hits, 25 QB pressures, and one forced fumble.

2020 • ATL • 4|4|0|6

Appeared in four games (all starts) • Recorded eight tackles, 1.0 sack, one tackle for loss, seven quarterback hits, and 11 QB pressures Recorded a career high six quarterback hits Week One vs SEA.

2019 • ATL • 14|13|0|0

Appeared in 14 games (13 starts) • Recorded 29 tackles, 3.5 sacks, seven tackles for loss, 13 guarterback hits, and 22 QB pressures.

2018 • ATL • 15|8|0|1

Appeared in 15 games (eight starts) • Recorded 22 tackles, 7.0 sacks, seven tackles for loss, 15 quarterback hits, and 56 QB pressures • Team leader in sacks • Tallied a career high 2.5 sacks Week Four vs CIN.

2017 • ATL • 16|0|0|0

Appeared in 16 games • Recorded 20 tackles, 6.0 sacks, seven tackles for loss, 10 guarterback hits, 28 QB pressures, one pass defensed, two forced fumbles, and one fumble recovered • Recorded his first forced fumble Week Eight at NYJ • Secured his first fumble recovered Week Ten vs DAL.

BEFORE THE NFL

- » Four-year defensive lineman who played 34 games over three seasons at UCLA, totaling 102 tackles, 29 tackles for loss, 17 sacks, 10 passes defensed, six forced fumbles, and one fumble recovery • Transferred to UCLA in the fall quarter of 2014 after playing one season at Contra Costa College.
- As a senior (2016), appeared in 11 games and registered 61 tackles, 18 tackles for loss (second in Pac-12), 10 sacks (third in Pac-12), six passes defensed, three forced fumbles, and one fumble recovery and was named First Team All-Pac-12 Conference selection by the coaches.

OF NOTE

OF NOTE

At Kennedy (Richmond, CA) HS, credited with 60 tackles in his senior season and 11 sacks • Totaled 15 sacks among his 50 tackles as a junior • Also a track standout, he made it to the state meet in the 100 and 200 meter events in his junior and senior seasons.

| | | TAKK | ARIST | M | CKII | ILE | Y'S N | IFL R | EGI | ULAF | SEA | SO | N DE | FEN | ISIV | ES | TAI | IST | TICS | | | | | | | |
|--------|---------|------|-------|------|------|-----|--------|-------|-----|-------|-----|----|-------|-----|------|----|-----|------|------|-----|----|-----|----|----|-----|---|
| | | | | | | | TAC | KLES | | | | П | NTERC | ₽Π | ONS | | | 0. F | UMB | | | S1 | | | MIS | C |
| DATE | TEAM | GP | GS | TK | S | A T | rfl yc | 08 8 | SK | YDS | QBH | NO | YDS | LG | TD | PD | FF | FR | TD | YDS | TK | SA | FF | FR | S | Α |
| 2017 | Falcons | 16 | 0 | 20 | 15 | 5 | 7 : | 26 6 | 6.0 | 42.0 | 10 | 0 | 0 | 0 | 0 | 1 | 2 | 1 | 0 | 0 | 0 | 0 0 | 0 | 0 | 0 | 0 |
| 2018 | Falcons | 15 | 8 | 22 | 15 | 7 | 7 4 | 44 7 | 7.0 | 50.0 | 15 | 0 | 0 | 0 | 0 | 0 | 0 | 0 | 0 | 0 | 0 | 0 0 | 0 | 0 | 0 | 0 |
| 2019 | Falcons | 14 | 13 | 29 · | 18 1 | 1 | 7 : | 32 3 | 3.5 | 30.0 | 13 | 0 | 0 | 0 | 0 | 0 | 0 | 0 | 0 | 0 | 0 | 0 0 | 0 | 0 | 0 | 0 |
| 2020 | Falcons | 4 | 4 | 8 | 5 | 3 | 1 | 9 1 | .0 | 9.0 | 7 | 0 | 0 | 0 | 0 | 1 | 0 | 0 | 0 | 0 | 0 | 0 0 | 0 | 0 | 0 | 0 |
| 2021 | Browns | 11 | 2 | 18 | 10 | 8 | 3 | 18 2 | 2.5 | 14.0 | 8 | 0 | 0 | 0 | 0 | 0 | 1 | 0 | 0 | 0 | 0 | 0 0 | 0 | 0 | 0 | 0 |
| 2022 | Browns | 0 | 0 | 0 | 0 | 0 | 0 | 0 0 | 0.0 | 0.0 | 0 | 0 | 0 | 0 | 0 | 0 | 0 | 0 | 0 | 0 | 0 | 0 0 | 0 | 0 | 0 | 0 |
| 2022 | Titans | 0 | 0 | 0 | 0 | 0 | 0 | 0 0 | 0.0 | 0.0 | 0 | 0 | 0 | 0 | 0 | 0 | 0 | 0 | 0 | 0 | 0 | 0 0 | 0 | 0 | 0 | 0 |
| 2022 | Rams | 4 | 0 | 1 | 0 | 1 | 0 | 0 0 | 0.0 | 0.0 | 0 | 0 | 0 | 0 | 0 | 0 | 0 | 0 | 0 | 0 | 0 | 0 0 | 0 | 0 | 0 | 0 |
| 2022 | Cowboys | 0 | 0 | 0 | 0 | 0 | 0 | 0 0 | 0.0 | 0.0 | 0 | 0 | 0 | 0 | 0 | 0 | 0 | 0 | 0 | 0 | 0 | 0 0 | 0 | 0 | 0 | 0 |
| 2022 | TOTAL | 4 | 0 | 1 | 0 | 1 | 0 | 0 0 | 0.0 | 0.0 | 0 | 0 | 0 | 0 | 0 | 0 | 0 | 0 | 0 | 0 | 0 | 0 0 | 0 | 0 | 0 | 0 |
| 2023 | Cowboys | 0 | 0 | 0 | 0 | 0 | 0 | 0 0 | 0.0 | 0.0 | 0 | 0 | 0 | 0 | 0 | 0 | 0 | 0 | 0 | 0 | 0 | 0 0 | 0 | 0 | 0 | 0 |
| NFL TO | TALS | 64 | 27 | 98 | 63 3 | 5 | 25 1 | 29 20 | .0 | 145.0 | 53 | 0 | 0 | 0 | 0 | 2 | 3 | 1 | 0 | 0 | 0 | 0 0 | 0 | 0 | 0 | 0 |

| | | T/ | AKKAR | RIST | V | CK | INL | Y'S | NFL | POS | TSEA | 80 | N DE | FEN | SIV | E ST | ΑT | ISTI | CS | | | | | | | | |
|--------|---------|----|-------|------|---|----|-----|-------|-----|------|------|----|-------|-----|-----|------|----|------|-----|-----|----|---|----|----|----|-----|----|
| | | | | | | | T/ | ACKLE | S | | | | NTERO | EPT | ONS | | | 0. F | UMB | | | | ST | | | MIE | sc |
| DATE | TEAM | GP | GS | TK | S | Α | TFL | YDS | SK | YDS | QBH | NO | YDS | LG | TD | PD | FF | FR | TD | YDS | TK | S | A | FF | FR | S | Α |
| 2017 | Falcons | 2 | 0 | 5 | 4 | 1 | 2 | 13 | 2.0 | 13.0 | 2 | 0 | 0 | 0 | 0 | 1 | 0 | 0 | 0 | 0 | 0 | 0 | 0 | 0 | 0 | 0 | 0 |
| 2022 | Cowboys | 0 | 0 | 0 | 0 | 0 | 0 | 0 | 0.0 | 0.0 | 0 | 0 | 0 | 0 | 0 | 0 | 0 | 0 | 0 | 0 | 0 | 0 | 0 | 0 | 0 | 0 | 0 |
| NFL TO | TALS | 2 | 0 | 5 | 4 | 1 | 2 | 13 | 2.0 | 13.0 | 2 | 0 | 0 | 0 | 0 | 1 | 0 | 0 | 0 | 0 | 0 | 0 | 0 | 0 | 0 | 0 | 0 |



14/17

TAKEOFF

- Third-year offensive lineman who was selected by the New York Jets in the fourth round of the 2022 NFL Draft.
 In 20 career games (12 starts) with the Jets (2022-present), played right tackle and guard.
 Became the 11th rookie offensive lineman to start on Kickoff Weekend for the Jets since 1970 during the 2022 season.

FLIGHT PATH

2023 • Jets • GP|GS|DNP|IA: 14|7|2|3

Appeared in 14 games (seven starts) on offense and special teams.

2022 • Jets • 6|5|0|0

Appeared in six games (five starts), including starts in the first four games of the season at right tackle before being placed on injured reserve • Became the 11th Jets offensive lineman to start on Kickoff Weekend since 1970 • Placed on reserve/NFI (Week 14), missing the rest of the season.

OF NOTE

SMALL SCHOOL ALL-AMERICAN: Four-year offensive lineman who played left tackle, right tackle, and left guard over 51 games (37 starts) for Louisiana • As a senior (2021), started 13 games, was named a Sun Belt First Team All-Conference selection in addition to a Third Team All-American (Associated Press) and First Team selection from Pro Football Focus after finishing the season with a 95.0 run blocking grade, best by PFF among all tackles . Key part of an offensive line that was a semi-finalist for the Joe Moore Award for the second-consecutive season.

| | | | MA | AX MITCHELL'S NFL REGULAR SEASON STATISTICS |
|--------|------|----|----|---|
| DATE | TEAM | GP | GS | |
| 2022 | Jets | 6 | 5 | |
| 2023 | Jets | 14 | 7 | |
| NFL TO | TALS | 20 | 12 | |



1315

TAKEOFF

» Rookie safety who signed with the Jets as an undrafted free agent (2024).

BEFORE THE NFL

- » Five-year standout who spent three seasons as a cornerback at Nicholls State (2019-21) prior to transferring to Tulane (2022-23) for two vears.
- Appeared in 32 games at Nicholls State, recording 102 tackles (77 solo), 29 passes defended, one interception, one forced fumble, one fumble recovery, and one blocked extra point attempt Named to All-Southland First Team.

 Played in 28 games at Tulane, accumulating 97 tackles (69 solo), six interceptions, 18 passes defended, and one forced fumble. As a senior at Tulane in 2023, he totaled 48 tackles, 3.5 tackles for loss, a sack, three interceptions, 10 passes defensed, and a forced
- fumble.

| | | | JAR | IUS | M | ON | ROE' | 'S CO |][[| GE I |)EFE | NSI | VE S | TAT | IST | ICS | | | | | | | | | | | |
|----------|--------|----|------|------|----|----|------|-------|-----|------|------|-----|-------|-----|-----|-----|-----|------|-----|-----|----|----|----|----|----|-----|----|
| | | | | | | | ΤA | CKLES | 3 | | | | NTERC | ΕPΤ | ONS | 3 | | 0. F | UMB | } | | | ST | | | MIS | SC |
| DATE | TEAM | GF | o GS | TK | S | Α | TFL | YDS | SK | YDS | QBH | NO | YDS | LG | TD | PD | FF | FR | TD | YDS | TK | S | Α | FF | FR | S | Α |
| 2022 | Tulane | 14 | 6 | 49 | 34 | 15 | 1.0 | 2.0 | 0.0 | 0.0 | 1 | 3 | 22 | 22 | 0 | 8 | 0 | 0 | 0 | 0 | 0 | 0 | 0 | 0 | 0 | 0 | 0 |
| 2023 | Tulane | 14 | 1 13 | 48 | 35 | 13 | 3.5 | 12.0 | 1.0 | 7.0 | 1 | 3 | 28 | 28 | 0 | 10 | - 1 | 0 | 0 | 0 | 0 | 0 | 0 | 0 | 0 | 0 | 0 |
| TOTALS | | 28 | 19 | 97 | 69 | 28 | 4.5 | 14.0 | 1.0 | 7.0 | 2 | 6 | 50 | 28 | 0 | 18 | 1 | 0 | 0 | 0 | 0 | 0 | 0 | 0 | 0 | 0 | 0 |
| I CAIM S | · | | | - 7" | U. | | | | | | | | 00 | -0, | | - ' | | | | | | ٠. | ٠. | | | -v | |



TAKEOFF

- 15th-year punter who entered the NFL as a fifth-round selection by NO (2009). Re-joined the New York Jets as an unrestricted free agent signing (2023) after initially joining the team as a free agent signing during the
- In 238 career games with NO (2009-20), the Jets (2021, present), ATL (2021), and MIA (2022), has punted 897 times for 41,972 yards, 60 touchbacks, 333 punts placed inside the 20, along with a gross punting average of 46.5, and a net average of 41.6.
- Has appeared in 15 career postseason games with NO and MIA, and has punted 60 times for 2,667 yards, two touchbacks, 20 punts placed inside the 20, along with a gross punting average of 44.5 and a net average of 41.0.

 A two-time All-Pro (2018 First Team, 2012 Second Team), he was selected to the Pro Bowl (2012), and earned Special Teams Player of the Month honors once (Sept. 2019) and has been named Special Teams Player of the Week four times.

 Since 2000, has registered 12 seasons with at least five punts inside the 10-yard line, tied for the seventh-most, and 10 season with at
- least three punts inside five-yards, tied for the fourth-most Additionally, his nine seasons with fewer than five touchbacks are tied for the fourth-fewest.

1315

FLIGHT PATH

2023 • Jets • GP|DNP|IA: 17|0|0|0

Appeared in every game, recording 4,831 yards on 99 punts for an average of 48.8 yards, eight touchbacks, and a career-high 36 punts within the 20, a career high 16 punts within the 10, and a career-high six punts within the five.

2022 • MIA • 17|0|0|0 • 1

Appeared in all 17 games • Punted 61 times for 2,828 yards, placing 28 punts inside the 20-yard line • Recorded punting averages of 46.4, with a net of 40.6 • Added four special teams tackles, a single-season best and his first since 2016 • In one postseason contest, punted six times for 262 yards (43.7 avg.). with one punt inside the 20 and a 40.8 net average • At 36 years, 313 days, became the second-oldest punter since 2000 with a postseason special teams tackle.

2021 • Jets, ATL • 14|0|0|0

Appeared in 14 games after signing with the Jets in Week Two and later ATL in Week 12 • Punted 45 times for 2,123 yards, placing 18 punts inside the 20-yard line • Recorded punting averages of 47.2, with a net of 42.0 (10th best).

2020 • NO • 16|0|0|0 • 2

Appeared in 16 games • Punted 62 times for 2,674 yards, placing 23 punts inside the 20-yard line • Recorded punting averages of 43.1, with a net of 41.7 • In two postseason contests, added five punts for 200 yards (40.0 avg.), with three punts inside the 20 and a 37.4 net average.

2019 • NO • 16|0|0|0 • 1

Appeared in 16 games • Punted 60 times for 2,770 yards, placing a single season best 29 punts inside the 20-yard line, with only one touchback • Recorded punting averages of 46.2, with a net of 43.1, the seventh-best average in the League • In one postseason contest, added five punts for 229 yards (45.8 avg.) with one punt inside the 20 and a 42.4 net average.

2018 • NO • 16|0|0|0 • 2

Appeared in 16 games • Named First Team All Pro after he punted 43 times for 1,996 yards, placing 15 punts inside the 20-yard line Recorded punting averages of 46.4 (seventh best), with a Leagueleading net of 43.2, matching his single season high • In two postseason contests, added seven punts for 305 yards (43.6 avg.), two punts inside the 20 and a 43.6 net average.

2017 • NO • 16|0|0|0 • 2

Appeared in 16 games • Punted 60 times for 2,822 yards, placing 26 punts inside the 20-yard line • Recorded punting averages of 47.0 (ninth-best), with a net of 42.2 (eighth-best) • In two postseason contests, added eight punts for 375 yards (46.9 avg.) with two punts inside the 20 and a 40.6 net average.

2016 • NO • 16|0|0|0

Appeared in 16 games • Punted 57 times for 2,751 yards, placing 22 punts inside the 20-yard line • Recorded punting averages of 48.3, with a net of 42.4, both the fifth-best in the League.

2015 • NO • 14|0|2|0

Appeared in 14 games, missing the first two games of his career and snapping a streak of 100 consecutive regular season games played • Punted 56 times for 2,551 yards, placing 20 punts inside the 20-yard line • Recorded punting averages of 45.6, with a net of 40.7

2014 • NO • 16|0|0|0

Appeared in 16 games • Punted 58 times for 2,690 yards, placing 19 punts inside the 20-yard line • Recorded punting averages of 46.4 (10th best), with a net of 42.9 (second best).

2013 • NO • 16|0|0|0 • 2

Appeared in 16 games • Punted 61 times for 2,859 yards, placing 25 punts inside the 20-yard line • Recorded punting averages of 46.9 (eighth-best), with a net of 42.3 (third-best) • In two postseason contests, added seven punts for 260 yards (37.1 avg.) with three punts inside the 20 and a 32.3 net average.

2012 • NO • 16|0|0|0

Appeared in all 16 games • Selected to the Pro Bowl and named Second Team All-Pro after he posted single season bests in punts (74), yards (3,707) and average (50.1), ranking second in average

that season • Placed 20 punts inside 20 yards and recorded a net punting average of 43.2, ranking second in the League and setting a single-season high.

2011 • NO • 16|0|0|0 • 2

Appeared in all 16 games • Punted 46 times for 2,224 yards, placing 13 punts inside the 20-yard line • Recorded punting averages of 48.3 (fifth-best), with a net of 43.1 (second-best) • In two postseason contests, added five punts for 227 yards (45.4 avg.) with two punts inside the 20 and a 39.6 net average.

2010 • NO • 16|0|0|0 • 1

Appeared in all 16 games • Punted 57 times for 2,618 yards, placing 21 punts inside the 20-yard line • Recorded punting averages of 45.9 (sixth-best), with a net of 38.4 • In one postseason contest, added four punts for 191 yards (47.8 avg) and a 44.8 net average.

2009 • NO • 16|0|0|0 • 3

Appeared in all 16 games • Punted 58 times for 2,528 yards, placing 18 punts inside the 20-yard line • Recorded punting averages of 43.6, with a net of 36.0 • Made his postseason debut as the team won Super Bowl XLIV • Added 13 punts for 618 yards (47.5 avg.) with six punts inside the 20 and a 44.8 net average.

BEFORE THE NFL

FRANCHISE BEST: In 2023, punter Thomas Morstead, the oldest punter in the League and a Pro Bowl alternate, established franchise marks for punting average and net punting average in his first full season with the team. Morstead also matched Brian Hansen's total (1995) for most punts.

| | PUNTING AV | ERAGE NEW YORK JE | ETS | | |
|-----------------|------------|---------------------|------|------|--|
| Player | Year | Punts | Avg. | Net | |
| Thomas Morstead | 2023 | 99 | 48.8 | 41.8 | |
| Braden Mann | 2022 | 83 | 46.9 | 40.6 | |
| Lachlan Edwards | 2017 | 94 | 46.6 | 40.5 | |
| Ryan Quigley | 2014 | 78 | 45.9 | 39.9 | |
| Lachlan Edwards | 2018 | 82 | 45.9 | 40.8 | |

(according to StatsPass)

| | NET PUNTING AVERAGE NEV | V YORK JETS | | | |
|--------------------------|---------------------------|-------------|------|------|--|
| Player | Year | Punts | Avg. | Net | |
| Thomas Morstead | 2023 | 99 | 48.8 | 41.8 | |
| Lachlan Edwards | 2019 | 87 | 45.9 | 41.6 | |
| Lachlan Edwards | 2018 | 82 | 45.9 | 40.8 | |
| Braden Mann | 2022 | 83 | 46.9 | 40.6 | |
| Lachlan Edwards | 2017 | 94 | 46.6 | 40.5 | |
| (according to StatsPass) | | | | | |

PINNING THEM BACK: Morstead's League-leading seven punts inside the five-yard line last season (2023) were tied for the sixth-most in the League over the last 10 seasons (since 2014). On the seven opposing drives following a punt inside the five, the Jets allowed zero points and an average of just 10.4 yards per drive. Five of the seven failed to produce first downs and two of the drives resulted in safeties.

| | PUNTS INSIDE THE F | IVE SINCE 2014 | | | |
|-----------------|--------------------|------------------|-------|-----|-----|
| Player | Team | Year | Punts | P10 | P05 |
| Johnny Hekker | SL | 2015 | 96 | 16 | 9 |
| Kevin Huber | CIN | 2014 | 73 | 15 | 8 |
| Brad Wing | NYG | 2015 | 76 | 15 | 8 |
| Bryan Anger | ТВ | 2016 | 70 | 16 | 8 |
| Blake Gillikin | NO | 2021 | 83 | 17 | 8 |
| Ryan Allen | NE | 2017 | 58 | 10 | 7 |
| Andy Lee | CAR | 2016 | 36 | 10 | 7 |
| Thomas Morstead | Jets | 2023 | 99 | 17 | 7 |

(according to TruMedia)

OFF THE FIELD

WHAT YOU GIVE WILL GROW: Established his foundation, "What You Give Will Grow," in 2012 with a focus on cancer-related and childrelated initiatives.

CUT IT OFF: After not having his hair cut for three years, shaved it off in 2013 as part of the St. Baldrick's Foundation fundraiser to help raise \$130,000 for children's cancer research, before returning five years later to so again in 2018.

OF NOTE

OF NOTE


DUAL THREAT: Handled both punting and kicking at SMU, as he averaged 43.4 yards on 166 career punts, including 59 downed inside the 20 and finished with 217 points – fifth-most in school history – including school-record streak of 78-straight PATs • Honorable mention All-Conference USA as a senior.

| | | | THOMAS | S MORSTE | AD'S NFL | REGULA | R SEASON | PUNTING | STATISTI | CS | | | |
|--------|----------|-----|--------|----------|----------|--------------|----------|-------------|----------|----|------|----|----|
| DATE | TEAM | GP | NO. | YDS. | AVG. | OPP. Ret. | YDS. | NET YDS. | AVG. | ТВ | IN20 | LG | ВК |
| 2009 | Saints | 16 | 58 | 2,528 | 43.6 | 25 | 358 | 2,090 | 36.0 | 4 | 18 | 60 | 0 |
| 2010 | Saints | 16 | 57 | 2,618 | 45.9 | 26 | 310 | 2,188 | 38.4 | 6 | 21 | 64 | 0 |
| 2011 | Saints | 16 | 46 | 2,224 | 48.3 | 19 | 118 | 2,026 | 43.1 | 4 | 13 | 64 | 1 |
| 2012 | Saints | 16 | 74 | 3,707 | 50.1 | 31 | 391 | 3,196 | 43.2 | 6 | 20 | 70 | 0 |
| 2013 | Saints | 16 | 61 | 2,859 | 46.9 | 24 | 180 | 2,579 | 42.3 | 5 | 25 | 61 | 0 |
| 2014 | Saints | 16 | 58 | 2,690 | 46.4 | 24 | 99 | 2,491 | 42.9 | 5 | 19 | 63 | 0 |
| 2015 | Saints | 14 | 56 | 2,551 | 45.6 | 26 | 194 | 2,277 | 40.7 | 4 | 20 | 58 | 0 |
| 2016 | Saints | 16 | 57 | 2,751 | 48.3 | 29 | 237 | 2,414 | 42.4 | 5 | 22 | 66 | 0 |
| 2017 | Saints | 16 | 60 | 2,822 | 47.0 | 24 | 249 | 2,533 | 42.2 | 2 | 26 | 68 | 0 |
| 2018 | Saints | 16 | 43 | 1,996 | 46.4 | 12 | 60 | 1,856 | 43.2 | 4 | 15 | 60 | 0 |
| 2019 | Saints | 16 | 60 | 2,770 | 46.2 | 24 | 166 | 2,584 | 43.1 | 1 | 29 | 64 | 0 |
| 2020 | Saints | 16 | 62 | 2,674 | 43.1 | 20 | 46 | 2,588 | 41.7 | 2 | 23 | 58 | 0 |
| 2021 | Jets | 10 | 23 | 1,108 | 48.2 | 29 | 119 | 989 | 43.0 | 0 | 7 | 59 | 0 |
| 2021 | Falcons | 7 | 22 | 1,015 | 46.1 | 26 | 72 | 903 | 41.0 | 2 | 11 | 64 | 0 |
| 2021 | TOTAL | 17 | 45 | 2,123 | 47.2 | 55 | 191 | 1,892 | 42.0 | 2 | 18 | 64 | 0 |
| 2022 | Dolphins | 17 | 61 | 2,828 | 46.4 | 30 | 312 | 2,476 | 40.6 | 2 | 28 | 66 | 0 |
| 2023 | Jets | 17 | 99 | 4,831 | 48.8 | 48 | 535 | 4,136 | 41.8 | 8 | 36 | 62 | 0 |
| NFL TO | TALS | 241 | 897 | 41,972 | 46.8 | 417 | 3,446 | 37,326 | 41.6 | 60 | 333 | 70 | 1 |

2023 GAME-BY-GAME REGULAR-SEASON STATISTICS (JETS)

| | | | | | | OPP. | | NET | | _ | | | | | |
|---------|-------------|----|-----|-------|------|------|------|-------|------|----|------|----|----|------|--------|
| DATE | OPPONENT | | NO. | YDS. | AVG. | RET. | YDS. | YDS. | AVG | TB | IN20 | LG | BK | W/L | SCORE |
| 09/11 | Bills | Р | 4 | 174 | 43.5 | 1 | 4 | 170 | 42.5 | 0 | 2 | 54 | 0 | W | 22-16+ |
| 09/17 | at Cowboys | Р | 5 | 241 | 48.2 | 0 | 0 | 241 | 48.2 | 0 | 1 | 58 | 0 | L | 10-30 |
| 09/24 | Patriots | Р | 8 | 410 | 51.3 | 4 | 39 | 331 | 41.4 | 2 | 1 | 58 | 0 | L | 10-15 |
| 10/01 | Chiefs | Р | 5 | 214 | 42.8 | 1 | 10 | 204 | 40.8 | 0 | 4 | 49 | 0 | L | 20-23 |
| 10/08 | at Broncos | Р | 3 | 156 | 52.0 | 1 | 0 | 156 | 52.0 | 0 | 1 | 54 | 0 | W | 31-21 |
| 10/15 | Eagles | Р | 4 | 194 | 48.5 | 3 | 9 | 185 | 46.3 | 0 | 3 | 54 | 0 | W | 20-14 |
| 10/29 | at Giants | Р | 11 | 529 | 48.1 | 6 | 56 | 473 | 43.0 | 0 | 4 | 55 | 0 | W | 13-10+ |
| 11/06 | Chargers | Р | 7 | 352 | 50.3 | 3 | 104 | 248 | 35.4 | 0 | 2 | 59 | 0 | L | 6-27 |
| 11/12 | at Raiders | Р | 5 | 276 | 55.2 | 3 | 49 | 187 | 37.4 | 2 | 0 | 62 | 0 | L | 12-16 |
| 11/19 | at Bills | Р | 6 | 297 | 49.5 | 4 | 35 | 242 | 40.3 | 1 | 1 | 56 | 0 | L | 6-32 |
| 11/24 | Dolphins | Р | 6 | 317 | 52.8 | 5 | 46 | 271 | 45.2 | 0 | 3 | 61 | 0 | L | 13-34 |
| 12/03 | Falcons | Р | 7 | 339 | 48.4 | 4 | 35 | 304 | 43.4 | 0 | 3 | 58 | 0 | L | 8-13 |
| 12/10 | Texans | Р | 5 | 238 | 47.6 | 2 | 22 | 196 | 39.2 | 1 | 3 | 61 | 0 | W | 30-6 |
| 12/17 | at Dolphins | Р | 5 | 267 | 53.4 | 4 | 53 | 214 | 42.8 | 0 | 0 | 59 | 0 | L | 0-30 |
| 12/24 | Commanders | Р | 6 | 292 | 48.7 | 4 | 43 | 229 | 38.2 | 1 | 2 | 54 | 0 | W | 30-28 |
| 12/28 | at Browns | Р | 5 | 213 | 42.6 | 0 | 0 | 193 | 38.6 | 1 | 3 | 57 | 0 | L | 20-37 |
| 01/07 | at Patriots | Р | 7 | 322 | 46.0 | 3 | 30 | 292 | 41.7 | 0 | 3 | 59 | 0 | W | 17-3 |
| 2023 TO | DTALS | 17 | 99 | 4,831 | 48.8 | 48 | 535 | 4,136 | 41.8 | 8 | 36 | 62 | 0 | 7-10 | |

+ - Overtime





TAKEOFF

- **»** 10th-year offensive lineman who entered the NFL as a third-round selection by WAS (2014).
- » Acquired by the New York Jets via trade during the 2024 offseason.
- » In 152 games (144 starts) with WAS (2014-20), Jets (2021), and BLT (2022-23), has made starts at primarily right tackle, taking snaps at left tackle as well.
- » Has appeared in five postseason games (all starts).



FLIGHT PATH

2023 • BAL • GP|GS|DNP|IA: 14|14|3|0

Appeared in 14 games (all starts) at offensive tackle • Appeared and started in two playoff games.

2022 • BAL • 17|17|0|0

Appeared and started in all 17 regular season games at offensive tackle • Appeared and started in one playoff game. Allowed just 3.5 sacks in 872 snaps played.

2021 • Jets • 17|16|0|0

Appeared in all 17 regular season games at offensive tackle (started 16) • Allowed just 2.5 sacks in 421 snaps played.

2020 • WAS • 16|16|0|0

Appeared and started in all 16 games at offensive tackle • Appeared in one playoff game, with no sacks allowed. Allowed just three sacks in 512 snaps played.

2019 • WAS • 16|16|0|0

Appeared and started in all 16 games at offensive tackle • Allowed five sacks in 185 snaps played.

2018 • WAS • 16|16|0|0

Appeared and started in all 16 games at offensive tackle • Allowed just two sacks in 477 snaps played.

2017 • WAS • 16|16|0|0

Appeared and started in all 16 games at offensive tackle • Allowed four sacks in 322 snaps played.

2016 • WAS • 16|16|0|0

Appeared and started in all 16 games at offensive tackle • Allowed four sacks in 287 snaps played.

2015 • WAS • 16|16|0|0

Appeared and started in all 16 games at offensive tackle • Appeared in one playoff game, with one sack allowed. Allowed 3.5 sacks in 281 snaps played.

2014 • WAS • 8|1|7|0


Appeared in eight games (started one) at offensive tackle.

| | | | MO | RGAN MOSES' NFL REGULAR SEASON STATISTICS | |
|-------|---------------|-----|-----|---|--|
| DATE | TEAM | GP | GS | | |
| 2014 | Redskins | 8 | 1 | | |
| 115 | Redskins | 16 | 16 | | |
|)16 | Redskins | 16 | 16 | | |
|)17 | Redskins | 16 | 16 | | |
| 18 | Redskins | 16 | 16 | | |
| 19 | Redskins | 16 | 16 | | |
| 20 | Football Team | 16 | 16 | | |
| 121 | Jets | 17 | 16 | | |
| 122 | Ravens | 17 | 17 | | |
| 23 | Ravens | 14 | 14 | | |
| -L T0 | TALS | 152 | 144 | | |

| | | | | MORGAN MOSES' NFL POSTSEASON STATISTICS |
|--------|---------------|----|----|---|
| DATE | TEAM | GP | GS | |
| 2015 | Redskins | 1 | 1 | |
| 2020 | Football Team | 1 | 1 | |
| 2022 | Ravens | 1 | 1 | |
| 2023 | Ravens | 2 | 2 | |
| NFL TO | TALS | 5 | 5 | |

2023 GAME-BY-GAME POSTSEASON STATISTICS (RAVENS)

| DATE | OPPONENT | P/S | W/L | SCORE |
|---------|----------|-----|-----|-------|
| 01/20 | Texans | S | W | 34-10 |
| 01/28 | Chiefs | S | L | 10-17 |
| 2023 TO | TALS | 2-2 | 1-1 | |



FTS

TAKEOFF

- **»** 10th-year linebacker who entered the League as a first-round selection (17th overall) by BLT (2014).
- » Signed by the New York Jets as an unrestricted free agent (2019).
- In 129 career games (all starts) with BLT (2014-18) and the Jets (2019-present), has registered 1,061 tackles, 55 tackles for loss, 12.0 sacks, 40 quarterback hits, 43 QB pressures, 12 interceptions, 53 passes defensed, 10 forced fumbles, and eight fumble recoveries

 Has scored three touchdowns, two on interception returns, and a third on a fumble recovery.
- » In three postseason games (all starts), all with BLT, recorded 31 tackles, including at least nine tackles in all three, a forced fumble, and a fumble recovery.
- » Five-time All-Pro (2014, 2016-18, 2022), five-time Pro Bowl selection (2014, 2016-18, 2022), two-time New York Jets Dennis Byrd "Most Inspirational" Player recipient (2021-22), 2023 Selfless Warrior, and 2021 Curtis Martin Team MVP.
- » Since entering the League in 2014, is the only player with 900+ tackles, 10+ sacks, 10+ interceptions, and one of four active players with those marks.

IETS

FLIGHT PATH

2023 • Jets • GP|GS|DNP|IA: 17|17|0|0

Selected as a team captain by his teammates for the third consecutive season • Pro Bowl alternate • Started every game • Recorded 152 tackles, five tackles for loss, one interception, two quarterback hits, 11 QB pressures, two forced fumbles, one fumble recovery, and seven passes defensed • Recorded his 1,000th career tackle Week 10 at LV, becoming one of five active players with 1,000 or more career tackles • One of five players since 2000 to record three consecutive 150+ tackle seasons.

2022 • Jets • 17|17|0|0

Selected as a team captain by his teammates prior to the start of the season • Named Second Team All-Pro and selected to his fifth Pro Bowl • Recognized by his teammates as the Dennis Byrd "Most Inspirational" award winner • Started all 17 games as part of a defense that finished fourth in total defense, allowing 4.8 yards per play, the second-best total in the NFL, a run defense that allowed the 10th-lowest yards per carry (4.2) • Led the team in tackles with 158, marking his sixth season with 100+ in his career, one of only five active players to do so • Registered seven passes defensed, three QB hits, five QB pressures, one interception, and one fumble recovery • Recorded his 100th career start Week Five vs. MIA (10/6), making him one of only five active linebackers at the time to accomplish such a feat.

2021 • Jets • 16|16|0|1

Selected as a team captain by his teammates prior to the start of the season • A Pro Bowl alternate, he was voted by his teammates as the team's 2021 Curtis Martin Most Valuable Player • Started all 16 games he appeared in • Registered a single-season best 168 tackles, the fourth-most in the League • Added 2.0 sacks, two passes defensed, two tackles for loss, three quarterback hits, and two forced fumbles • Joined Quincy Williams as one of eight linebacker tandems to each record 100+ tackles.

2020 • Jets

Opted out of the season.

2019 • Jets • 2|2|0|10

Limited to two games (both starts) as a result of an injury suffered Week One • Returned Week Seven before spending the next six weeks inactive and ultimately placed on injured reserve (12/3) • Registered 12 tackles, an interception returned for a touchdown, two passes defensed, and a fumble recovery • Despite playing just two games, contributed to a franchise record 43 non-offensive points scored with a 17-yard interception return touchdown vs. BUF (9/8).

2018 • BLT • 15|15|0|1

Selected to the Pro Bowl for the third consecutive season and the fourth time in his five-year career after finishing the season with a team-leading 105 tackles • Started all 15 games he played and added a half-sack, an interception and five passes defensed • Started in the team's Wild Card postseason game, notching a game-high 12 tackles and returning a fumble for 12 yards.

2017 • BLT • 16|16|0|0

Selected to the Pro Bowl and named a Second Team All-Pro for the second consecutive season after starting all 16 games • Led the

team with 132 tackles • Added a sack, a single-season best three forced fumbles, two fumble recoveries, and two interceptions, one of which was returned 63 yards for a touchdown.

2016 • BLT • 14|14|0|2

Selected to the Pro Bowl and named a Second Team All-Pro for the second time in his career after starting all 14 games he played • Registered 92 tackles (second on the team) and posted a singleseason best four interceptions to lead all AFC linebackers • Added eight passes defensed and a forced fumble.

2015 • BLT • 16|16|0|2

Started all 16 games for the second consecutive season • Registered 116 tackles, 4.0 sacks, seven passes defensed, one forced fumble, and two recovered fumbles . Returned one fumble 41 yards for the first touchdown of his career.

2014 • BLT • 16|16|0|0

Selected to the Pro Bowl and named a Second Team All-Pro, the first rookie in BLT franchise history to be selected to the Pro Bowl . Started all 16 games • Registered a team leading 129 tackles, a top 10 total in the League (according to Radar360) • Added 3.0 sacks, two interceptions, eight passes defensed, a forced fumble, and a fumble recovery . Made his postseason debut starting both games, totaling 19 tackles and a forced fumble.

OFF THE FIELD

HIGH SCHOOL CAMP & DONATION: Mosley has hosted a free football camp at his alma mater, Theodore (AL) HS • The camp, which has separate days for kids ages 6-through-13 and then 14-through-17 focused on the player's position, going through specific technique for their position.

"This gives these kids an opportunity to be out here having fun, doing what they love," he told AL.com in 2018. "Whether they like football or not, it's all about them, being positive and doing the right thing."

Additionally, he donated \$10,000 to the school after the 2018 camp.

"It's a great feeling," he said in a statement. "There's a lot of negativity in this world. To be one of the positive role models, and to come back and still have that same support -- people are not trying to take advantage of you and things like that -- I can come back here with open arms, so that's a great feeling.

OF NOTE

ROLL TIDE: A two-time National Champion at Alabama, he helped the school capture consecutive BCS titles in 2011 and 2012 while also earning individual honors as a two-time All-American selection (2012-13), two-time First Team All-SEC (2012-13), the 2013 Dick Butkus Award winner, and the co-winner of the 2013 SEC Defensive Player of the Year.

STATS PACK

CAPTAIN CONSISTENT: With 152 tackles last season (2023), team captain and linebacker C.J. Mosley, a Pro Bowl alternate, recorded his third consecutive season with at least 150 tackles, finishing eighth in the League with 152. Among all players since 2000, he is one of 11 players with 150 tackles in at least two consecutive seasons and one of just five with 150+ in three straight.

Additionally, Mosley now has three of the six 150+ tackle seasons by a Jet since 1994.

| | CONSECUTIVE 150+ | TACKLE SEASONS SINCI | E 2000 | |
|-------------------------|------------------|------------------------|--------|-----|
| Player | Team | Start | End | No. |
| CJ Mosley | Jets | 2021 | Active | 3 |
| Foye Oluokun | JAX | 2021 | Active | 3 |
| Roguan Smith | BLT | 2021 | Active | 3 |
| Luke Kuechly | CAR | 2012 | 2014 | 3 |
| Donnie Edwards | SD | 2003 | 2005 | 3 |
| (according to TruMedia) | | | | |

ALL-AROUND LINEBACKER: Since 2013, Mosley is one of 10 players to hit the 150+ tackle, five+ tackle for loss, five+ passes defensed, while recording at least one forced fumble, fumble recovery and interception in a season.

| | 150+ TACKLES, 5+ | TFLS, 5+ PI | DS W/ FF, FF | R & INT | SINGLE SE | ASON (SII | NCE 2013) | |
|-------------------|------------------|-------------|--------------|---------|-----------|-----------|-----------|-----|
| Player | Team | Year | Tackles | TFL | PDs | INTs | FFs | FRs |
| T.J. Edwards | CHI | 2023 | 153 | 8 | 7 | 3 | 1 | 2 |
| CJ Mosley | Jets | 2023 | 152 | 5 | 7 | 1 | 2 | 1 |
| Foye Oluokun | JAX | 2023 | 173 | 8 | 6 | 1 | 1 | 3 |
| Blake Martinez | NYG | 2020 | 151 | 9 | 5 | 1 | 2 | 1 |
| Bobby Wagner | SEA | 2019 | 159 | 7 | 6 | 1 | 1 | 1 |
| Jordan Hicks | ARZ | 2019 | 150 | 11 | 6 | 3 | 2 | 1 |
| Shaquille Leonard | IND | 2018 | 163 | 12 | 8 | 2 | 4 | 2 |
| Luke Kuechly | CAR | 2014 | 153 | 9 | 12 | 1 | 1 | 1 |
| Vontaze Burfict | ČIN | 2013 | 171 | 9 | 6 | 1 | 1 | 2 |
| Paul Posluszny | JAX | 2013 | 162 | 6 | 8 | 2 | 1 | 1 |

ST

MISC

| | | | C.J. I | NOSL | EY'S | S NF | L RE | GUL | AR S | SEAS | ONE |)EF | ENSI | VE S | STA | TIS | TIC | S | | | | | | | | | |
|--------|--------|-----|--------|------|------|------|------|------|------|------|-----|-----|-------|------|-----|-----|-----|------|-----|-----|----|---|----|----|----|-----|----|
| | | | | | | | TAC | KLES | | | | | NTERC | EPTI | ONS | | | 0. F | UME | } | | | ST | | | MIS | 3C |
| DATE | TEAM | GP | GS | TK | S | Α | TFL | YDS | SK | YDS | QBH | NO | YDS | LG | TD | PD | FF | FR | TD | YDS | TK | S | A | FF | FR | S | Α |
| 2014 | Ravens | 16 | 16 | 129 | 85 | 44 | 8 | 33 | 3.0 | 16.0 | 12 | 2 | 23 | 18 | 0 | 8 | 1 | 1 | 0 | 6 | 4 | 3 | 1 | 0 | 0 | 0 | 0 |
| 2015 | Ravens | 16 | 16 | 116 | 76 | 40 | 13 | 34 | 4.0 | 18.0 | 9 | 0 | 0 | 0 | 0 | 7 | 1 | 1 | 1 | 41 | 1 | 1 | 0 | 0 | 1 | 0 | 0 |
| 2016 | Ravens | 14 | 14 | 92 | 56 | 36 | 5 | 5 | 0.0 | 0.0 | 4 | 4 | 40 | 28 | 0 | 8 | 1 | 0 | 0 | 0 | 0 | 0 | 0 | 0 | 0 | 0 | 0 |
| 2017 | Ravens | 16 | 16 | 132 | 96 | 36 | 11 | 40 | 1.0 | 13.0 | 5 | 2 | 94 | 63t | 1 | 7 | 3 | 3 | 0 | 18 | 0 | 0 | 0 | 0 | 0 | 0 | 0 |
| 2018 | Ravens | 15 | 15 | 105 | 70 | 35 | 6 | 12 | 0.5 | 0.5 | 2 | 1 | 0 | 0 | 0 | 5 | 0 | 0 | 0 | 0 | 0 | 0 | 0 | 0 | 0 | 0 | 0 |
| 2019 | Jets | 2 | 2 | 9 | 4 | 5 | 0 | 0 | 0.0 | 0.0 | 0 | 1 | 17 | 17t | 1 | 2 | 0 | 1 | 0 | 0 | 0 | 0 | 0 | 0 | 0 | 0 | 0 |
| 2020 | Jets | 0 | 0 | 0 | 0 | 0 | 0 | 0 | 0.0 | 0.0 | 0 | 0 | 0 | 0 | 0 | 0 | 0 | 0 | 0 | 0 | 0 | 0 | 0 | 0 | 0 | 0 | 0 |
| 2021 | Jets | 16 | 16 | 168 | 103 | 65 | 2 | 6 | 2.0 | 34.0 | 3 | 0 | 0 | 0 | 0 | 2 | 2 | 0 | 0 | 0 | 0 | 0 | 0 | 0 | 0 | 0 | 0 |
| 2022 | Jets | 17 | 17 | 158 | 99 | 59 | 5 | 5 | 1.0 | 0.0 | 3 | 1 | 0 | 0 | 0 | 7 | 0 | 1 | 0 | 0 | 0 | 0 | 0 | 0 | 0 | 0 | 0 |
| 2023 | Jets | 17 | 17 | 152 | 81 | 71 | 5 | 5 | 0.5 | 1.5 | 2 | 1 | 0 | 0 | 0 | 7 | 2 | 1 | 0 | 0 | 0 | 0 | 0 | 0 | 0 | 0 | 0 |
| NFL TO | TALS | 129 | 129 | 1061 | 670 | 391 | 55 | 140 | 12.0 | 83.0 | 40 | 12 | 174 | 63T | 2 | 53 | 10 | 8 | 1 | 65 | 5 | 4 | 1 | 0 | 1 | 0 | 0 |

| | | | C.J | . 1 | 081 | LEY | ''S N | FL P | OST | SEAS | SON | DEF | ENSI | VE : | STA | TIS | TIC | S | | | | | | | | | |
|--------|--------|----|-----|-----|--------|-----|-------|------|-----|------|-----|-----|------|------|-----|-----|-----|-----|----|-----|----|---|---|----|----|---|---|
| | | | | II. | VITERO | ЕРП | ONS | | | 0. F | UMI | } | | | ST | | | MIE | sc | | | | | | | | |
| DATE | TEAM | GP | GS | TK | S | Α | TFL | YDS | SK | YDS | QBH | NO | YDS | LG | TD | PD | FF | FR | TD | YDS | TK | S | A | FF | FR | S | Α |
| 2014 | Ravens | 2 | 2 | 19 | 12 | 7 | 0 | 0 | 0.0 | 0.0 | 1 | 0 | 0 | 0 | 0 | 0 | 1 | 0 | 0 | 0 | 0 | 0 | 0 | 0 | 0 | 0 | 0 |
| 2018 | Ravens | 1 | 1 | 12 | 6 | 6 | 0 | 0 | 0.0 | 0.0 | 0 | 0 | 0 | 0 | 0 | 0 | 0 | 1 | 0 | 12 | 0 | 0 | 0 | 0 | 0 | 0 | 0 |
| NFL TO | TALS | 3 | 3 | 31 | 18 | 13 | 0 | 0 | 0.0 | 0.0 | 1 | 0 | 0 | 0 | 0 | 0 | 1 | 1 | 0 | 12 | 0 | 0 | 0 | 0 | 0 | 0 | 0 |

| DATE | OPPONENT | P/S | TK | S | A | SK ' | YDS ' | TFL | YDS | QBH | NO | YDS | LG | TD | PD | FF | FR | TD | YDS | TK | S A | \ FF | FR | S | A | W/L | SCORE |
|---------|-------------|-------|-----|----|------|------|-------|-----|-----|-----|----|-----|----|----|----|----|----|----|-----|----|-----|------|----|---|---|------|--------|
| 09/11 | Bills | S | 7 | 5 | 2 (| 0.0 | 0.0 | 0 | 0 | 0 | 0 | 0 | 0 | 0 | 0 | 0 | 0 | 0 | 0 | 0 | 0 0 | 0 | 0 | 0 | 0 | W | 22-16+ |
| 09/17 | at Cowboys | S | 9 | 5 | 4 (| 0.0 | 0.0 | 1 | 0 | 1 | 0 | 0 | 0 | 0 | 1 | 0 | 0 | 0 | 0 | 0 | 0 0 | 0 | 0 | 0 | 0 | L | 10-30 |
| 09/24 | Patriots | S | 10 | 7 | 3 (| 0.0 | 0.0 | 0 | 0 | 0 | 0 | 0 | 0 | 0 | 0 | 0 | 0 | 0 | 0 | 0 | 0 0 | 0 | 0 | 0 | 0 | L | 10-15 |
| 10/01 | Chiefs | S | 11 | 4 | 7 (| 0.0 | 0.0 | 0 | 0 | 0 | 1 | 0 | 0 | 0 | 1 | 0 | 0 | 0 | 0 | 0 | 0 0 | 0 | 0 | 0 | 0 | L | 20-23 |
| 10/08 | at Broncos | S | 13 | 6 | 7 (| 0.0 | 0.0 | 2 | 4 | 0 | 0 | 0 | 0 | 0 | 1 | 0 | 0 | 0 | 0 | 0 | 0 0 | 0 | 0 | 0 | 0 | W | 31-21 |
| 10/15 | Eagles | S | 9 | 8 | 1 (| 0.0 | 0.0 | 0 | 0 | 0 | 0 | 0 | 0 | 0 | 1 | 1 | 0 | 0 | 0 | 0 | 0 0 | 0 | 0 | 0 | 0 | W | 20-14 |
| 10/29 | at Giants | S | 12 | 7 | 5 (| 0.5 | 1.5 | 0 | 0 | 1 | 0 | 0 | 0 | 0 | 1 | 0 | 0 | 0 | 0 | 0 | 0 0 | 0 | 0 | 0 | 0 | W | 13-10+ |
| 11/06 | Chargers | S | 11 | 6 | 5 (| 0.0 | 0.0 | 0 | 0 | 0 | 0 | 0 | 0 | 0 | 0 | 0 | 0 | 0 | 0 | 0 | 0 0 | 0 | 0 | 0 | 0 | L | 6-27 |
| 11/12 | at Raiders | S | 15 | 6 | 9 (| 0.0 | 0.0 | 0 | 0 | 0 | 0 | 0 | 0 | 0 | 0 | 0 | 0 | 0 | 0 | 0 | 0 0 | 0 | 0 | 0 | 0 | L | 12-16 |
| 11/19 | at Bills | S | 4 | 1 | 3 (| 0.0 | 0.0 | 0 | 0 | 0 | 0 | 0 | 0 | 0 | 0 | 0 | 0 | 0 | 0 | 0 | 0 0 | 0 | 0 | 0 | 0 | L | 6-32 |
| 11/24 | Dolphins | S | 14 | 9 | 5 (| 0.0 | 0.0 | 1 | 1 | 0 | 0 | 0 | 0 | 0 | 1 | 0 | 0 | 0 | 0 | 0 | 0 0 | 0 | 0 | 0 | 0 | L | 13-34 |
| 12/03 | Falcons | S | 5 | 1 | 4 (| 0.0 | 0.0 | 0 | 0 | 0 | 0 | 0 | 0 | 0 | 0 | 0 | 0 | 0 | 0 | 0 | 0 0 | 0 | 0 | 0 | 0 | L | 8-13 |
| 12/10 | Texans | S | 4 | 2 | 2 (| 0.0 | 0.0 | 0 | 0 | 0 | 0 | 0 | 0 | 0 | 1 | 0 | 0 | 0 | 0 | 0 | 0 0 | 0 | 0 | 0 | 0 | W | 30-6 |
| 12/17 | at Dolphins | S | 7 | 4 | 3 (| 0.0 | 0.0 | 1 | 0 | 0 | 0 | 0 | 0 | 0 | 0 | 0 | 0 | 0 | 0 | 0 | 0 0 | 0 | 0 | 0 | 0 | L | 0-30 |
| 12/24 | Commanders | S | 6 | 3 | 3 (| 0.0 | 0.0 | 0 | 0 | 0 | 0 | 0 | 0 | 0 | 0 | 0 | 0 | 0 | 0 | 0 | 0 0 | 0 | 0 | 0 | 0 | W | 30-28 |
| 12/28 | at Browns | S | 8 | 4 | 4 (| 0.0 | 0.0 | 0 | 0 | 0 | 0 | 0 | 0 | 0 | 0 | 1 | 1 | 0 | 0 | 0 | 0 0 | 0 | 0 | 0 | 0 | L | 20-37 |
| 01/07 | at Patriots | S | 7 | 3 | 4 (| 0.0 | 0.0 | 0 | 0 | 0 | 0 | 0 | 0 | 0 | 0 | 0 | 0 | 0 | 0 | 0 | 0 0 | 0 | 0 | 0 | 0 | W | 17-3 |
| 2023 TO | TALS | 17-17 | 152 | 81 | 71 (| 0.5 | 1.5 | 5 | 5 | 2 | 1 | 0 | 0 | 0 | 7 | 2 | 1 | 0 | 0 | 0 | 0 0 | 0 | 0 | 0 | 0 | 7-10 | |

+ - Overtime



13/5

TAKEOFF

- Second-year offensive lineman who signed with the Jets as a free agent during the 2023 season.
 Originally entered the League as an undrafted free agent with TEN (2022).
- >> Has appeared in 11 career games (four starts).

FLIGHT PATH

2023 • Jets • GP|GS|DNP|IA: 7|3|1|0

Appeared in seven games (three starts) • Spent time on the practice squad.

2022 • TEN • 1|0|0|0

Made his NFL Debut Week 16 • Appeared in one game during the season • Spent time on the practice squad after originally joining the team as an undrafted free agent.

| | | | XAVI | IER NEWMAN'S NFL REGULAR SEASON STATISTICS |
|--------|--------|----|------|--|
| DATE | TEAM | GP | GS | |
| 2022 | Titans | 1 | 0 | |
| 2023 | Titans | 3 | 1 | |
| 2023 | Jets | 7 | 3 | |
| 2023 | TOTAL | 10 | 4 | |
| NFL TO | TALS | 11 | 4 | |
| | | | | |



IETS

TAKEOFF

- **»** Seventh-year cornerback who entered the NFL in 2018 as a second-round pick (ATL).
- » In 79 games (44 starts) with ATL (2018-22) and SF (2023), has recorded 253 tackles, 2.0 sacks, three forced fumbles, two fumble recoveries, three interceptions, and 36 passes defensed.
- » Has appeared in three postseason games, including Super Bowl LVIII.

IETS

FLIGHT PATH

2023 • SF • GP|GS|DNP|IA: 17|6|0|0 • 3|0

Appeared in every game (six starts) • Recorded 58 tackles, one fumble recovery, one interception, and two passes defensed • Appeared in three playoff games, including Super Bowl LVIII, recording no stats • Added a career-high nine special teams tackles.

2022 • ATL • 12|5|0|0

Appeared in 12 games (five starts) after missing the first five games on injured reserve • Recorded 36 tackles, one interception, and seven passes defensed • Added one tackle on special teams.

2021 • ATL • 4|3|0|0

Appeared in four games (three starts) before being placed on injured reserve prior to Week Five • Recorded nine tackles, one forced fumble, one fumble recovery, and three passes defensed •

Added two tackles on special teams.

2020 • ATL • 16|12|0|0

Appeared in every game (12 starts) • Recorded a career high 70 tackles, one forced fumble, and six passes defensed.

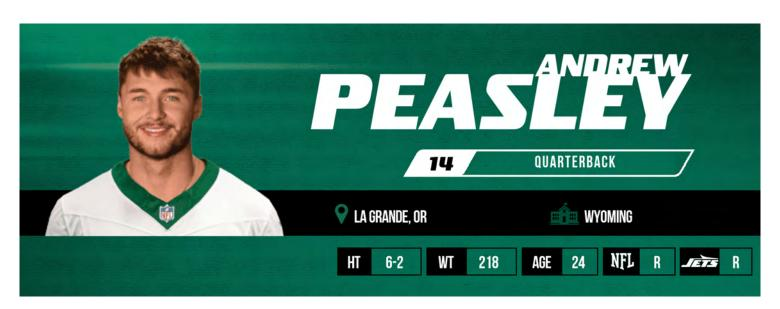
2019 • ATL • 16|16|0|0

Appeared in every game (all starts) • Recorded 61 tackles, one forced fumble, and a career high 11 passes defensed • Added one tackle on special teams.

2018 • ATL • 14|2|2|0

Appeared in 14 games (two starts) • Recorded 19 tackles, one interception, and seven passes defensed • Added four tackles on special teams.

| | | 18 | SAIAH | I OL | VER | 18 | NFL | REG | ULA | R SE | ASO | N D | EFEN | SIV | /E S | TAT | ISI | rics | | | | | | | | | |
|--------|---------|----|-------|------|-----|----|-----|------|-----|------|-----|-----|------|-----|------|-----|-----|-------|-----|-----|----|----|----|----|----|-----|----|
| | | | | | | | TAC | (LES | | | | ΙN | TERC | ЕРТ | ONS | | | 0. Fl | JME | } | | | ST | | | MIS | SC |
| DATE | TEAM | GP | GS | TK | S | Α | TFL | YDS | SK | YDS | QBH | NO | YDS | LG | TD | PD | FF | FR | TD | YDS | TK | S | A | FF | FR | S | Α |
| 2018 | Falcons | 14 | 2 | 19 | 16 | 3 | 0 | 0 | 0.0 | 0.0 | 0 | 1 | 0 | 0 | 0 | 7 | 0 | 0 | 0 | 0 | 4 | 4 | 0 | 0 | 0 | 0 | 0 |
| 2019 | Falcons | 16 | 16 | 61 | 49 | 12 | 0 | 0 | 0.0 | 0.0 | 1 | 0 | 0 | 0 | 0 | 11 | 1 | 0 | 0 | 0 | 1 | 1 | 0 | 0 | 0 | 0 | 0 |
| 2020 | Falcons | 16 | 12 | 70 | 51 | 19 | 4 | 19 | 1.0 | 12.0 | 2 | 0 | 0 | 0 | 0 | 6 | 1 | 0 | 0 | 0 | 0 | 0 | 0 | 0 | 0 | 0 | 0 |
| 2021 | Falcons | 4 | 3 | 9 | 6 | 3 | 0 | 0 | 0.0 | 0.0 | 1 | 0 | 0 | 0 | 0 | 3 | 1 | 1 | 0 | 2 | 2 | 1 | 1 | 0 | 0 | 0 | 0 |
| 2022 | Falcons | 12 | 5 | 36 | 24 | 12 | 3 | 12 | 1.0 | 7.0 | 2 | 1 | 27 | 27 | 0 | 7 | 0 | 0 | 0 | 0 | 1 | 1 | 0 | 0 | 0 | 0 | 0 |
| 2023 | 49ers | 17 | 6 | 58 | 43 | 15 | 2 | 8 | 0.0 | 0.0 | 3 | 1 | 3 | 3 | 0 | 2 | 0 | 1 | 0 | 0 | 9 | 5 | 4 | 0 | 0 | 0 | 0 |
| NFL TO | TALS | 79 | 44 | 253 | 189 | 64 | 9 | 39 | 2.0 | 19.0 | 9 | 3 | 30 | 27 | 0 | 36 | 3 | 2 | 0 | 2 | 17 | 12 | 5 | 0 | 0 | 0 | 0 |



1315

TAKEOFF

» Rookie guarterback who signed with the Jets as an undrafted free agent (2024).

BEFORE THE NFL

- Spent four seasons at Utah State (2018-21) prior to transferring to the University of Wyoming (2022-23).
 In six seasons (42 games), he totaled 4,395 career yards completing 380 passes on 671 attempts, while adding 37 touchdowns and 19 interceptions.
- » In 2023 with the Cowboys, he posted a season-high across the board with 1,991 passing yards, 166 completions, and 20 touchdowns •
- Owned the top spot on the depth chart at the quarterback position.

 Played and started all 12 games as a junior at Wyoming in 2022 and was 144-of-275 passing on the season for 1,574 yards, with 10 touchdowns and nine interceptions Earned academic All-Mountain West honors.

| | | A | NDREW | PEAS | LEY'S (| COLLE | GE PAS | SING/ | RUSI | HING S | STAI | ISTI | CS | | | | | |
|--------|----------|----|-------|------|---------|-------|--------|-------|------|--------|------|------|-----|-----|-------|------|----|----|
| | | | | | | | PA | SSING | | | | | | | RUS | HING | | |
| DATE | TEAM | GP | GS | ATT. | CMP. | PCT. | YDS | AVG. | TD | INT. | LG | SK | LST | NO. | YDS. | AVG. | LG | TD |
| 2018 | Utah St. | 3 | 0 | 8 | 3 | 37.5 | 19 | 2.4 | 0 | 0 | 10 | 0 | 0 | 7 | 76 | 10.9 | 25 | 0 |
| 2019 | Utah St. | 1 | 0 | 2 | 2 | 100.0 | 5 | 2.5 | 0 | 0 | 5 | 0 | 0 | 3 | 83 | 27.7 | 59 | 1 |
| 2020 | Utah St. | 5 | 2 | 69 | 37 | 53.6 | 391 | 5.7 | 4 | 3 | 36 | 3 | 15 | 22 | 195 | 8.9 | 62 | 1 |
| 2021 | Utah St. | 10 | 0 | 51 | 28 | 54.9 | 415 | 8.1 | 3 | 2 | 72 | 6 | 51 | 25 | 147 | 5.9 | 59 | 1 |
| 2022 | Wyoming | 12 | 12 | 275 | 144 | 52.4 | 1,574 | 5.7 | 10 | 9 | 51 | 19 | 147 | 81 | 339 | 4.2 | 61 | 2 |
| 2023 | Wyoming | 13 | 13 | 266 | 166 | 62.4 | 1,991 | 7.5 | 20 | 5 | 89 | 26 | 163 | 110 | 419 | 3.8 | 43 | 7 |
| TOTALS | 3 | 44 | 27 | 671 | 380 | 56.6 | 4,395 | 6.5 | 37 | 19 | 89 | 54 | 376 | 248 | 1,259 | 5.1 | 62 | 12 |
| | | | | | | | | | | | | | | | | | | |



4/

TAKEOFF

- Seventh-year linebacker who entered the League as a first-round pick (17th overall) in the 2017 NFL Draft.
 Has appeared in 114 games (81 starts) for ARZ (2017-20), CAR (2021), and PHI (2022-23), recording 405 tackles, 69 tackles for loss, 58.0 sacks, 99 quarterback hits, 277 QB pressures, 19 passes defensed, 17 forced fumbles, and five fumble recoveries.
 Has appeared in four postseason games, including Super Bowl LVII (all with PHI), recording 10 tackles, two tackles for loss, 3.5 sacks,
- six quarterback hits, 16 QB pressures, one forced fumble, and one fumble recovery.

IETS

FLIGHT PATH

2023 • PHI • GP|GS|DNP|IA: 17|17|0|0

Appeared in 17 games (all starts) • Recorded 38 tackles, 13 tackles for loss, 11.0 sacks, 23 quarterback hits, 70 QB pressures, one pass defensed, and one forced fumble • Named to his second Pro-Bowl • Named to his second Second Team All-Pro team.

2022 • PHI • 17|17|0|0

Signed a three-year deal with PHI prior to the start of the season • Appeared in every game (all starts) • Recorded 49 tackles, 11 tackles for loss, a career-high 16.0 sacks, a career-high 26 quarterback hits, 63 QB pressures, three passes defensed, five forced fumbles (co-led the League), and three fumble recoveries • Selected to his first Pro Bowl • Named to the Second Team AP All-Pro team.

2021 • CAR • 16|16|0|0

Signed a one-year deal with CAR prior to the 2021 season • Appeared in every game (all starts) • Recorded 68 tackles, 12 tackles for loss, 11.0 sacks, 18 quarterback hits, 43 QB pressures, two forced fumbles, and one fumble recovery.

2020 • ARZ • 16|11|0|0

Appeared in every game (11 starts) • Recorded 62 tackles, a career-high 15 tackles for loss, 12.5 sacks, 16 quarterback hits, and 50 QB pressures • Added four passes defensed and a careerhigh six forced fumbles.

2019 • ARZ • 16|5|0|0

Appeared in 16 games (five starts) • Recorded 76 tackles, six tackles for loss, 1.0 sack, four quarterback hits, 12 QB pressures, a career-high six passes defensed, and one fumble recovery.

2018 • ARZ • 16|12|0|0

Appeared in every game (12 starts) . Recorded a career-high 80 tackles, eight tackles for loss, 4.0 sacks, six quarterback hits, 14 QB pressures, five passes defensed, and one forced fumble.

2017 • ARZ • 16|3|0|0

Drafted 13th overall in the 2017 NFL Draft • Appeared in every game (three starts) . Recorded 32 tackles, four tackles for loss, 2.5 sacks, six quarterback hits, 25 QB pressures, and two forced fumbles.

STATS PACK

TOP OF THE LEAGUE: Since 2020, linebacker Haason Reddick has recorded a League-high 14 forced fumbles and the fourth-most sacks (50.5), behind only T.J. Watt (62.0), Myles Garrett (58.0), and Trey Hendrickson (53.0).

| | FORCED FUMBLES SINC | E 2020 | |
|----------------------|-----------------------|--------|--|
| Player | Team | FFs | |
| Haason Reddick | Jets | 14 | |
| T.J. Watt | PIT | 12 | |
| Shaquille Leonard | PHI | 11 | |
| Antoine Winfield Jr. | ТВ | 11 | |
| Myles Garrett | CLV | 11 | |

| | NFL SACK LEADERS SINC | E 2020 | |
|-------------------------|-------------------------|--------|--|
| Player | Team | Sacks | |
| T.J. Watt | PIT | 62.0 | |
| Myles Garrett | CLV | 58.0 | |
| Trey Hendrickson | ČIN | 53.0 | |
| Haason Reddick | Jets | 50.5 | |
| Nick Bosa | SF | 44.5 | |
| (according to TruMedia) | | - | |

| | | HA | ASON | REL | DDIC | CK'S | NFL | L RE | GUL <i>i</i> | AR SE | ASOI | N DE | FEN | SIV | E S | TAT | 181 | TICS | 3 | | | | | | | |
|--------|-----------|-----|------|-----|------|------|-----|--------------|--------------|-------|------|----------|-------------|-----|-----------|-----|-----|------------|-----------|-----|----|---|---------|------|---|-------------|
| DATE | TEAM | GP | GS | TK | 9 | ٨ | TA(| CKLES YDS | SK | YDS | OBH | IN NO | TERC YDS | | ONS TD | | FF | O. F FR | UMB TD | YDS | TV | _ | ST A | FF I | | IISC S A |
| 2017 | Cardinals | 16 | 3 | 32 | 20 | 12 | 4 | 16 | 2.5 | 14.0 | 6 | 0 | 0 | 0 | 0 | 0 | 2 | 0 | 0 | 0 | 4 | 3 | 1 | 0 | 0 | 0 0 |
| 2018 | Cardinals | 16 | 12 | 80 | 53 | 27 | 8 | 29 | 4.0 | 39.0 | 6 | 0 | Ö | 0 | 0 | 5 | 1 | 0 | 0 | 0 | 0 | 0 | 0 | 0 | 0 | 0 0 |
| 2019 | Cardinals | 16 | 5 | 76 | 43 | 33 | 6 | 21 | 1.0 | 0.0 | 4 | 0 | 0 | 0 | 0 | 6 | 0 | 1 | 0 | 3 | 0 | 0 | 0 | 0 | 0 | 0 0 |
| 2020 | Cardinals | 16 | 11 | 62 | 43 | 19 | 15 | 67 | 12.5 | 83.5 | 16 | 0 | 0 | 0 | 0 | 4 | 6 | 0 | 0 | 0 | 1 | 0 | 1 | 0 | 0 | 0 0 |
| 2021 | Panthers | 16 | 16 | 67 | 37 | 30 | 12 | 54 | 11.0 | 72.5 | 18 | 0 | 0 | 0 | 0 | 0 | 2 | 1 | 0 | 22 | 0 | 0 | 0 | 0 | 0 | 0 0 |
| 2022 | Eagles | 17 | 17 | 49 | 35 | 14 | 11 | 64 | 16.0 | 132.5 | 26 | 0 | 0 | 0 | 0 | 3 | 5 | 3 | 0 | 1 | 0 | 0 | 0 | 0 | 0 | 0 0 |
| 2023 | Eagles | 17 | 17 | 38 | 29 | 9 | 13 | 83 | 11.0 | 80.0 | 23 | 0 | 0 | 0 | 0 | 1 | 1 | 0 | 0 | 0 | 0 | 0 | 0 | 0 | 0 | 0 0 |
| NFL TO | TALS | 114 | 81 | 404 | 260 | 144 | 69 | 334 | 58.0 | 421.5 | 99 | 0 | 0 | 0 | 0 | 19 | 17 | 5 | 0 | 26 | 5 | 3 | 2 | 0 | 0 | 0 0 |

| | | | HAAS | ON | RE | DI | DICK | S NF | EL P | OSTS | EAS |) NC | DEFE | NSI | VE S | STA | TIS | TICS | 3 | | | | | | | | |
|--------|--------|----|------|----|----|----|------|------|------|------|-----|------|-------|-----|------|-----|-----|------|-----|-----|----|---|----|----|----|-----|----|
| | | | | | | | ΤA | CKLE | S | | | | NTERO | EPT | ONS | | | 0. F | UME | } | | | ST | | | MIS | sc |
| DATE | TEAM | GP | GS | TK | S | Α | TFL | YDS | SK | YDS | QBH | NO | YDS | LG | TD | PD | FF | FR | TD | YDS | TK | S | Α | FF | FR | S | Α |
| 2022 | Eagles | 3 | 3 | 9 | 7 | 2 | 2 | 17 | 3.5 | 19.5 | 6 | 0 | 0 | 0 | 0 | 0 | 1 | 1 | 0 | 0 | 0 | 0 | 0 | 0 | 0 | 0 | 0 |
| 2023 | Eagles | 1 | 1 | 1 | 0 | 1 | 0 | 0 | 0.0 | 0.0 | 0 | 0 | 0 | 0 | 0 | 0 | 0 | 0 | 0 | 0 | 0 | 0 | 0 | 0 | 0 | 0 | 0 |
| NFL TO | | 4 | 4 | 10 | 7 | 3 | 2 | 17 | 3.5 | 19.5 | 6 | 0 | 0 | 0 | 0 | 0 | 1 | 1 | 0 | 0 | 0 | 0 | 0 | 0 | 0 | 0 | 0 |

2023 GAME-BY-GAME REGULAR-SEASON STATISTICS (EAGLES)

| | | | | | | ΤA | CKLES | 3 | | | IN | TERCE | PTI | ONS | | | 0. Fl | UMB | | | Ś | T | | | MIS | C | | |
|---------|---------------|-------|----|----|---|------|-------|-----|-----|-----|----|-------|-----|-----|----|----|-------|-----|-----|----|-----|------|-----|---|-----|---|------|--------|
| DATE | OPPONENT | P/S | TK | S | Α | SK | YDS | TFL | YDS | QBH | NO | YDS | LG | TD | PD | FF | FR | TD | YDS | TK | S | A FI | F F | R | S | Α | W/L | SCORE |
| 09/10 | at Patriots | S | 1 | 0 | 1 | 0.0 | 0.0 | 0 | 0 | 1 | 0 | 0 | 0 | 0 | 0 | 0 | 0 | 0 | 0 | 0 | 0 (|) (|) | 0 | 0 | 0 | W | 25-20 |
| 09/14 | Vikings | S | 0 | 0 | 0 | 0.0 | 0.0 | 0 | 0 | 0 | 0 | 0 | 0 | 0 | 0 | 0 | 0 | 0 | 0 | 0 | 0 (|) (|) | 0 | 0 | 0 | W | 34-28 |
| 09/25 | at Buccaneers | S | 0 | 0 | 0 | 0.0 | 0.0 | 0 | 0 | 0 | 0 | 0 | 0 | 0 | 0 | 0 | 0 | 0 | 0 | 0 | 0 (|) (|) | 0 | 0 | 0 | W | 25-11 |
| 10/01 | Commanders | S | 2 | 1 | 1 | 1.0 | 7.0 | 1 | 7 | 1 | 0 | 0 | 0 | 0 | 0 | 0 | 0 | 0 | 0 | 0 | 0 (|) (|) | 0 | 0 | 0 | W | 34-31+ |
| 10/08 | at Rams | S | 2 | 2 | 0 | 2.0 | 15.0 | 2 | 15 | 3 | 0 | 0 | 0 | 0 | 0 | 0 | 0 | 0 | 0 | 0 | 0 (|) (|) | 0 | 0 | 0 | W | 23-14 |
| 10/15 | at Jets | S | 5 | 4 | 1 | 2.5 | 16.0 | 2 | 13 | 3 | 0 | 0 | 0 | 0 | 0 | 0 | 0 | 0 | 0 | 0 | 0 (|) (|) | 0 | 0 | 0 | L | 14-20 |
| 10/22 | Dolphins | S | 4 | 4 | 0 | 0.0 | 0.0 | 2 | 7 | 0 | 0 | 0 | 0 | 0 | 0 | 0 | 0 | 0 | 0 | 0 | 0 (|) (|) | 0 | 0 | 0 | W | 31-17 |
| 10/29 | at Commanders | S | 3 | 3 | 0 | 1.0 | 9.0 | 0 | 0 | 2 | 0 | 0 | 0 | 0 | 0 | 1 | 0 | 0 | 0 | 0 | 0 (|) (|) | 0 | 0 | 0 | W | 38-31 |
| 11/05 | Cowboys | S | 2 | 2 | 0 | 1.0 | 11.0 | 1 | 11 | 2 | 0 | 0 | 0 | 0 | 1 | 0 | 0 | 0 | 0 | 0 | 0 (|) (|) | 0 | 0 | 0 | W | 28-23 |
| 11/20 | at Chiefs | S | 4 | 2 | 2 | 1.0 | 9.0 | 1 | 9 | 3 | 0 | 0 | 0 | 0 | 0 | 0 | 0 | 0 | 0 | 0 | 0 (|) (|) | 0 | 0 | 0 | W | 21-17 |
| 11/26 | Bills | S | 3 | 2 | 1 | 0.0 | 0.0 | 0 | 0 | 1 | 0 | 0 | 0 | 0 | 0 | 0 | 0 | 0 | 0 | 0 | 0 (|) (|) | 0 | 0 | 0 | W | 37-34+ |
| 12/03 | 49ers | S | 3 | 2 | 1 | 0.5 | 1.0 | 0 | 0 | 1 | 0 | 0 | 0 | 0 | 0 | 0 | 0 | 0 | 0 | 0 | 0 (|) (|) | 0 | 0 | 0 | L | 19-42 |
| 12/10 | at Cowboys | S | 3 | 2 | 1 | 2.0 | 12.0 | 2 | 12 | 2 | 0 | 0 | 0 | 0 | 0 | 0 | 0 | 0 | 0 | 0 | 0 (|) (|) | 0 | 0 | 0 | L | 13-33 |
| 12/18 | at Seahawks | S | 2 | 2 | 0 | 0.0 | 0.0 | 0 | 0 | 0 | 0 | 0 | 0 | 0 | 0 | 0 | 0 | 0 | 0 | 0 | 0 (|) (|) | 0 | 0 | 0 | L | 17-20 |
| 12/25 | Giants | S | 2 | 2 | 0 | 0.0 | 0.0 | 1 | 4 | 4 | 0 | 0 | 0 | 0 | 0 | 0 | 0 | 0 | 0 | 0 | 0 (|) (|) | 0 | 0 | 0 | W | 33-25 |
| 12/31 | Cardinals | S | 1 | 0 | 1 | 0.0 | 0.0 | 0 | 0 | 0 | 0 | 0 | 0 | 0 | 0 | 0 | 0 | 0 | 0 | 0 | 0 (|) (|) | 0 | 0 | 0 | L | 31-35 |
| 01/07 | at Giants | S | 1 | 1 | 0 | 0.0 | 0.0 | 1 | 5 | 0 | 0 | 0 | 0 | 0 | 0 | 0 | 0 | 0 | 0 | 0 | 0 |) (|) | 0 | 0 | 0 | L | 10-27 |
| 2023 TO | TALS | 17-17 | 38 | 29 | 9 | 11.0 | 80.0 | 13 | 83 | 23 | 0 | 0 | 0 | 0 | 1 | 1 | 0 | 0 | 0 | 0 | 0 |) (| 0 | 0 | 0 | 0 | 11-6 | |

^{+ -} Overtime



4/5

TAKEOFF

- » Seventh-year cornerback who entered the NFL as a fifth-round selection by SF (2018).
- Signed with the New York Jets as an unrestricted free agent (2022).

 In 87 career games (56 starts) for SF (2018-19), SEA (2020-21), and the Jets (2022-present), has registered 341 tackles, six interceptions, 40 passes defensed, 1.0 sack, eight tackles for loss, four forced fumbles, and three fumble recoveries, including one returned five yards for a touchdown • Added nine special teams tackles.
- Has appeared in four career postseason games (one start), including Super Bowl LIV, with SF (2019) and SEA (2020) and registered three tackles and one pass defensed.

FLIGHT PATH

2023 • Jets • GP|GS|DNP|IA: 15|15|0|2

Appeared in 15 games (all starts) • Recorded 76 tackles, one interception, one forced fumble, and nine passes defensed • Ranks in the top 20 among all cornerbacks who have played a minimum of 40 coverage snaps in completion percentage allowed, passer rating allowed, yards per target, receptions allowed, and yards per snap.

2022 • Jets • 17|17|0|0

Started all 17 games as part of a defense that finished fourth in total defense, allowing 4.8 yards per play, the second-best total in the NFL, and as part of a secondary that held opposing QBs to an 80.5 rating (second-best) and a 62.4% completion percentage (ninth) • Named a Pro Bowl alternate after he registered single-season bests in tackles (80) and passes defensed (12) • Added an interception, forced fumble, and one tackle for loss • Had a top six coverage grade among outside corners to play at least 1,100 defensive snaps with a 77.5 grade according to PFF.

2021 • SEA • 14|14|0|1

Started all 14 games he played • Registered a single-season high 78 tackles and 10 passes defensed, the most on the team, while matching his single-season high with two interceptions and one fumble recovery.

2020 • SEA • 10|8|0|0

Appeared in 10 games (eight starts) after starting the season on reserve/NFI • Registered 62 tackles, two interceptions, tied for his singleseason high, seven passes defensed and one fumble recovery • Averaged 27.4 yards per kickoff return, the ninth-best average among all players with at least five kickoff returns • Started in the playoff contest and registered three tackles, and one pass defensed.

2019 • SF • 16|0|0|0

Appeared in all 16 games for the first time in his career • Registered eight tackles, two passes defensed, one forced fumble and one fumble recovery that he returned for a touchdown • Added five special teams tackles • Appeared in all three postseason contests, including Super Bowl LIV, adding one special teams tackle.

2018 SF • 15|2|0|1

Appeared in 15 games (two starts) in his rookie season • Registered 37 tackles, 1.0 sack, one forced fumble, four tackles for loss, and one QB hit • Added four special teams tackles.

JETS.

14/5

OFF THE FIELD

NATIONAL MULTIPLE SCLEROSIS SOCIETY: Supported the National Multiple Sclerosis Society during the League's annual My Cause My Cleats Campaign last season in support of his Father, Dennis Reed Sr., who was diagnosed with MS.

"From a personal standpoint, it's serious as far as you watch someone who's able to walk, that's living an active life, to all of a sudden slowly but surely is unable to walk," Reed said in a press conference last season. "Just want to bring awareness to it and find a cure."

GUIDING THE YOUTH: In March 2022, spoke to youth in the high security units at the Youth Detention Center in Bakersfield, CA. Reed provided them with words of encouragement and insight into his life story and discussed his time spent at YDC as a juvenile.

OF NOTE

UNCONVENTIONAL PATH: After not receiving any Division One scholarship offers, walked on at Fresno State for one season before transferring to a junior college, Cerritos ● In his lone season at Cerritos, while taking 19 credit hours in his first semester, lived in a two-bedroom apartment with seven other teammates, taking turns sleeping on couches and the floor ● Following a standout season, he received a scholarship offer from Kansas State.

Cerritos College Defensive Coordinator, Tom Caines, described him as a, "Look-you-in-the-eye kind of guy. The guy showed up to work every day. For a young guy at a community college, that's a learned behavior for the most part. They don't show up with that mindset already."

STATS PACK

FREE AGENECY CORNERBACKS: Among cornerbacks who were free agents in 2022 and played a minimum of 700 coverage snaps with at least 100 targets since the beginning of the 2022 season, D.J. Reed has allowed the fewest yards (906), the fewest yards per snap (0.955), the fewest yards after carry per reception (2.919), the fourth-lowest passer rating allowed (76.92), and the third-lowest completion percentage allowed (56.45%).

| | YARDS/SNAP | 2022 CB FRE | E AGENTS SINC | CE 2022 | |
|------------------|------------|---------------------|-----------------|---------|------------|
| Player | Team | Snaps | Targets | Yards | Yards/Snap |
| D.J. Reed | Jets | Snaps 949 | 154 | 906 | 0.955 |
| Darious Williams | JAX | 1,067 | 171 | 1,025 | 0.961 |
| Patrick Peterson | PIT | 1,096 | 145 | 1,102 | 1.005 |
| Steven Nelson | HST | 903 | 123 | 1,008 | 1.116 |
| Rasul Douglas | BUF | 879 | 152 | 1,032 | 1.174 |

(min 700 coverage snaps and 100 targets; according to NextGenStats)

| | | | D.J. | REE | D'S | NF | L RE | GUL | .AR | SEAS | ONI |)EF | ENSI | VE | STA | TIS | TIC | S | | | | | | | | | |
|--------|----------|----|------|-----|-----|-----|------|------|-----|------|-----|-----|-------|-----|-----|-----|-----|------|-----|-----|----|---|----|----|----|-----|----|
| | | | | | | | TAC | KLES | | | | | NTERO | ЕРП | ONS | | | 0. F | UME | } | | | ST | | | MIS | 3C |
| DATE | TEAM | GP | GS | TK | S | Α | TFL | YDS | SK | YDS | QBH | NO | YDS | LG | TD | PD | FF | FR | TD | YDS | TK | S | | FF | FR | S | Α |
| 2018 | 49ers | 15 | 2 | 37 | 28 | 9 | 3 | 9 | 1.0 | 5.0 | 1 | 0 | 0 | 0 | 0 | 0 | 1 | 0 | 0 | 0 | 4 | 2 | 2 | 0 | 0 | 0 | 0 |
| 2019 | 49ers | 16 | 0 | 8 | 7 | - 1 | 0 | 0 | 0.0 | 0.0 | 0 | 0 | 0 | 0 | 0 | 2 | 1 | 1 | 1 | 5 | 5 | 4 | 1 | 0 | 0 | 0 | 0 |
| 2020 | Seahawks | 10 | 8 | 62 | 46 | 16 | 2 | 2 | 0.0 | 0.0 | 0 | 2 | 21 | 20 | 0 | 7 | 0 | 1 | 0 | 0 | 0 | 0 | 0 | 0 | 1 | 0 | 0 |
| 2021 | Seahawks | 14 | 14 | 78 | 62 | 16 | 0 | 0 | 0.0 | 0.0 | 0 | 2 | 9 | 7 | 0 | 10 | 0 | 1 | 0 | 0 | 0 | 0 | 0 | 0 | 0 | 0 | 0 |
| 2022 | Jets | 17 | 17 | 80 | 63 | 17 | 1 | 6 | 0.0 | 0.0 | 0 | 1 | 0 | 0 | 0 | 12 | 1 | 0 | 0 | 0 | 0 | 0 | 0 | 0 | 0 | 0 | 0 |
| 2023 | Jets | 15 | 15 | 76 | 62 | 14 | 2 | 3 | 0.0 | 0.0 | 0 | 1 | 0 | 0 | 0 | 9 | 1 | 0 | 0 | 0 | 0 | 0 | 0 | 0 | 0 | 0 | 0 |
| NFL TO | TALS | 87 | 56 | 341 | 268 | 73 | 8 | 20 | 1.0 | 5.0 | 1 | 6 | 30 | 20 | 0 | 40 | 4 | 3 | 1 | 5 | 9 | 6 | 3 | 0 | | 0 | 0 |


| | | | D. | J. | RE | ED | 'S N | FL P | OST | SEAS | ONE |)EF | ENSI | VE S | STAT | IST | ICS | | | | | | | | | | |
|--------|----------|----|----|----|----|----|------|------|-----|------|-----|-----|-------|------|------|-----|-----|------|-----|-----|----|---|----|----|----|-----|----|
| | | | | | | | T/ | CKLE | S | | | | NTERO | ЕРП | ONS | | | 0. F | UMB | | | | ST | | | MIS | SC |
| DATE | TEAM | GP | GS | TK | S | A | TFL | YDS | SK | YDS | QBH | NO | YDS | LG | TD | PD | FF | FR | TD | YDS | TK | S | A | FF | FR | S | Α |
| 2019 | 49ers | 3 | 0 | 0 | 0 | 0 | 0 | 0 | 0.0 | 0.0 | 0 | 0 | 0 | 0 | 0 | 0 | 0 | 0 | 0 | 0 | 1 | 0 | 1 | 0 | 0 | 0 | 0 |
| 2020 | Seahawks | 1 | 1 | 3 | 3 | 0 | 0 | 0 | 0.0 | 0.0 | 0 | 0 | 0 | 0 | 0 | 1 | 0 | 0 | 0 | 0 | 0 | 0 | 0 | 0 | 0 | 0 | 0 |
| NFL TO | TALS | 4 | 1 | 3 | 3 | 0 | 0 | 0 | 0.0 | 0.0 | 0 | 0 | 0 | 0 | 0 | 1 | 0 | 0 | 0 | 0 | 1 | 0 | 1 | 0 | 0 | 0 | 0 |

2023 GAME-BY-GAME REGULAR-SEASON STATISTICS (JETS)

| | | | | 20 | | | | | AIVIL | IILU | | 111 0 | | | | | | | | υ, | | | | | | | | |
|---------|-------------|-------|----|----|----|-----|------|-----|-------|------|----|--------|------|------|-----|----|-------|-----|-----|----|------------|-----|----|----|-----|---|------|--------|
| | | | | | | TA | CKLE | S | | | 11 | TERC | PII | ONS | | | 0. FI | UMB | | | 8 | П | | | MIS | C | | |
| DATE | OPPONENT | P/S | TK | S | Α | SK | YDS | TFL | YDS | QBH | NO | YDS | LG | TD | PD | FF | FR | TD | YDS | TK | S . | A F | FΙ | FR | S | A | W/L | SCORE |
| 09/11 | Bills | S | 11 | 10 | 1 | 0.0 | 0.0 | 0 | 0 | 0 | 0 | 0 | 0 | 0 | 0 | 0 | 0 | 0 | 0 | 0 | 0 | 0 | 0 | 0 | 0 | 0 | W | 22-16+ |
| 09/17 | at Cowboys | S | 5 | 3 | 2 | 0.0 | 0.0 | 0 | 0 | 0 | 0 | 0 | 0 | 0 | 0 | 0 | 0 | 0 | 0 | 0 | 0 | 0 | 0 | 0 | 0 | 0 | L | 10-30 |
| 09/24 | Patriots | S | 4 | 4 | 0 | 0.0 | 0.0 | 0 | 0 | 0 | 0 | 0 | 0 | 0 | 0 | 0 | 0 | 0 | 0 | 0 | 0 | 0 | 0 | 0 | 0 | 0 | L | 10-15 |
| 10/01 | Chiefs | S | 8 | 5 | 3 | 0.0 | 0.0 | 0 | 0 | 0 | 0 | 0 | 0 | 0 | 0 | 0 | 0 | 0 | 0 | 0 | 0 | 0 | 0 | 0 | 0 | 0 | L | 20-23 |
| 10/08 | at Broncos | | | | | | | | | | (| ON INA | (CTI | VE L | IST | | | | | | | | | | | | W | 31-21 |
| 10/15 | Eagles | | | | | | | | | | (| ON INA | (CTI | VE L | IST | | | | | | | | | | | | W | 20-14 |
| 10/29 | at Giants | S | 2 | 2 | 0 | 0.0 | 0.0 | 0 | 0 | 0 | 0 | 0 | 0 | 0 | 0 | 0 | 0 | 0 | 0 | 0 | 0 | 0 | 0 | 0 | 0 | 0 | W | 13-10+ |
| 11/06 | Chargers | S | 3 | 3 | 0 | 0.0 | 0.0 | 0 | 0 | 0 | 0 | 0 | 0 | 0 | 0 | 1 | 0 | 0 | 0 | 0 | 0 | 0 | 0 | 0 | 0 | 0 | L | 6-27 |
| 11/12 | at Raiders | S | 3 | 3 | 0 | 0.0 | 0.0 | 0 | 0 | 0 | 0 | 0 | 0 | 0 | 0 | 0 | 0 | 0 | 0 | 0 | 0 | 0 | 0 | 0 | 0 | 0 | L | 12-16 |
| 11/19 | at Bills | S | 9 | 9 | 0 | 0.0 | 0.0 | 2 | 3 | 0 | 0 | 0 | 0 | 0 | 0 | 0 | 0 | 0 | 0 | 0 | 0 | 0 | 0 | 0 | 0 | 0 | L | 6-32 |
| 11/24 | Dolphins | S | 10 | 8 | 2 | 0.0 | 0.0 | 0 | 0 | 0 | 1 | 0 | 0 | 0 | 1 | 0 | 0 | 0 | 0 | 0 | 0 | 0 | 0 | 0 | 0 | 0 | L | 13-34 |
| 12/03 | Falcons | S | 2 | 2 | 0 | 0.0 | 0.0 | 0 | 0 | 0 | 0 | 0 | 0 | 0 | 2 | 0 | 0 | 0 | 0 | 0 | 0 | 0 | 0 | 0 | 0 | 0 | L | 8-13 |
| 12/10 | Texans | S | 4 | 4 | 0 | 0.0 | 0.0 | 0 | 0 | 0 | 0 | 0 | 0 | 0 | 3 | 0 | 0 | 0 | 0 | 0 | 0 | 0 | 0 | 0 | 0 | 0 | W | 30-6 |
| 12/17 | at Dolphins | S | 6 | 3 | 3 | 0.0 | 0.0 | 0 | 0 | 0 | 0 | 0 | 0 | 0 | 1 | 0 | 0 | 0 | 0 | 0 | 0 | 0 | 0 | 0 | 0 | 0 | L | 0-30 |
| 12/24 | Commanders | S | 2 | 2 | 0 | 0.0 | 0.0 | 0 | 0 | 0 | 0 | 0 | 0 | 0 | 0 | 0 | 0 | 0 | 0 | 0 | 0 | 0 | 0 | 0 | 0 | 0 | W | 30-28 |
| 12/28 | at Browns | S | 4 | 2 | 2 | 0.0 | 0.0 | 0 | 0 | 0 | 0 | 0 | 0 | 0 | 1 | 0 | 0 | 0 | 0 | 0 | 0 | 0 | 0 | 0 | 0 | 0 | L | 20-37 |
| 01/07 | at Patriots | S | 3 | 2 | 1 | 0.0 | 0.0 | 0 | 0 | 0 | 0 | 0 | 0 | 0 | 1 | 0 | 0 | 0 | 0 | 0 | 0 | 0 | 0 | 0 | 0 | 0 | W | 17-3 |
| 2023 TC | DTALS | 15-15 | 76 | 62 | 14 | 0.0 | 0.0 | 2 | 3 | 0 | 1 | 0 | 0 | 0 | 9 | 1 | 0 | 0 | 0 | 0 | 0 | 0 | 0 | 0 | 0 | 0 | 7-10 | |







TAKEOFF

TAKEOFF

Nookie wide reciever who signed with the Jets as an undrafted free agent (2024).

BEFORE THE NFL

- Spent five seasons split between Louisville (2018), Bethune-Cookman (2019-22), and Florida A&M (2023).
 In 41 career games, totaled 1,588 receiving yards, 11 receiving touchdowns, and 111 receptions, while adding 14 rushes.

| | | MA | RCUS | RILEY'S | COLLEGE | RUSHING | G/RECEI | VING S | TATISTIC | S | | | |
|--------|-----------------|----|------|---------|---------|---------|---------|--------|----------|-------|-------|----|-----|
| | | | | | RU | SHING | | | | RECE | IVING | | |
| DATE | TEAM | GP | GS | NO. | YDS. | AVG. | LG | TD | NO. | YDS. | AVG. | LG | TD |
| 2018 | Louisville | 6 | 0 | 3 | 4 | 1.3 | 9 | 0 | 3 | 9 | 3.0 | 6 | 0 |
| 2019 | Bethune-Cookman | 8 | 0 | 3 | 44 | 14.7 | 40 | 0 | 20 | 257 | 12.9 | 58 | 0 |
| 2021 | Bethune-Cookman | 6 | 3 | 1 | 13 | 13.0 | 13 | 0 | 15 | 175 | 11.7 | 58 | 1 |
| 2022 | Bethune-Cookman | 11 | 10 | 2 | 1 | 0.5 | 2 | 0 | 38 | 544 | 14.3 | 73 | 5 |
| 2023 | Florida A&M | 13 | 9 | 5 | 43 | 8.6 | 19 | 0 | 34 | 584 | 17.2 | 60 | 5 |
| TOTALS | | 44 | 22 | 14 | 105 | 7.5 | 40 | 0 | 110 | 1,569 | 14.3 | 73 | 111 |

| | | MARCUS | RILEY'S | COLLEGE | RETUR | N STATIS | TICS | | | | |
|-----------------|---|---|---|--|---|--|--|--|--|---|--|
| | | KICKOFF | RETURNS | | | | | PUNT RETU | RNS | | |
| TEAM | RET. | YDS. | AVG. | LG | TD | NO. | FC | YDS. | AVG. | LG | TD |
| Louisville | 0 | 0 | 0.0 | 0 | 0 | 0 | 0 | 0 | 0.0 | 0 | 0 |
| Bethune-Cookman | 0 | 0 | 0.0 | 0 | 0 | 0 | 0 | 0 | 0.0 | 0 | 0 |
| Bethune-Cookman | 0 | 0 | 0.0 | 0 | 0 | 2 | 0 | -4 | -2.0 | 0 | 0 |
| Bethune-Cookman | 1 | 24 | 24.0 | 24 | 0 | 0 | 0 | 0 | 0.0 | 0 | 0 |
| Florida A&M | 11 | 342 | 31.1 | 96 | 1 | 0 | 0 | 0 | 0.0 | 0 | 0 |
| | 12 | 366 | 30.5 | 96 | 1 | 2 | 0 | -4 | -2.0 | 0 | 0 |
| | Louisville Bethune-Cookman Bethune-Cookman Bethune-Cookman | Louisville 0 Bethune-Cookman 0 Bethune-Cookman 0 Bethune-Cookman 1 Florida A&M 11 | KICKOFF TEAM RET. YDS. Louisville 0 0 Bethune-Cookman 0 0 Bethune-Cookman 0 0 Bethune-Cookman 1 24 Florida A&M 11 342 | KICKOFF RETURNS TEAM RET. YDS. AVG. Louisville 0 0 0.0 Bethune-Cookman 0 0 0.0 Bethune-Cookman 0 0 0.0 Bethune-Cookman 1 24 24.0 Florida A&M 11 342 31.1 | KICKOFF RETURNS TEAM RET. YDS. AVG. LG Louisville 0 0 0.0 0 Bethune-Cookman 0 0 0.0 0 Bethune-Cookman 1 24 24.0 24 Florida A&M 11 342 31.1 96 | KICKOFF RETURNS TEAM RET. YDS. AVG. LG TD Louisville 0 0 0.0 0 0 Bethune-Cookman 0 0 0.0 0 0 Bethune-Cookman 1 24 24.0 24 0 Florida A&M 11 342 31.1 96 1 | KICKOFF RETURNS TEAM RET. YDS. AVG. LG TD NO. Louisville 0 0 0.0 0 0 0 Bethune-Cookman 0 0 0.0 0 0 0 Bethune-Cookman 1 24 24.0 24 0 0 Florida A&M 11 342 31.1 96 1 0 | TEAM RET. YDS. AVG. LG TD NO. FC Louisville 0 0 0.0 0 0 0 0 0 Bethune-Cookman 0 0 0.0 0 </td <td>KICKOFF RETURNS TEAM RET. YDS. AVG. LG TD NO. FC YDS. Louisville 0 0 0.0 0 0 0 0 0 Bethune-Cookman 0 0 0.0 0 0 0 0 0 Bethune-Cookman 1 24 24.0 24 0 0 0 0 Florida A&M 11 342 31.1 96 1 0 0 0</td> <td>KICKOFF RETURNS PUNT RETURNS TEAM RET. YDS. AVG. LG TD NO. FC YDS. AVG. Louisville 0 0 0.0 0<</td> <td>KICKOFF RETURNS TEAM RET. YDS. AVG. LG TD NO. FC YDS. AVG. LG Louisville 0 0 0.0 0 0 0 0 0 0.0 0 Bethune-Cookman 0 0 0.0 0</td> | KICKOFF RETURNS TEAM RET. YDS. AVG. LG TD NO. FC YDS. Louisville 0 0 0.0 0 0 0 0 0 Bethune-Cookman 0 0 0.0 0 0 0 0 0 Bethune-Cookman 1 24 24.0 24 0 0 0 0 Florida A&M 11 342 31.1 96 1 0 0 0 | KICKOFF RETURNS PUNT RETURNS TEAM RET. YDS. AVG. LG TD NO. FC YDS. AVG. Louisville 0 0 0.0 0< | KICKOFF RETURNS TEAM RET. YDS. AVG. LG TD NO. FC YDS. AVG. LG Louisville 0 0 0.0 0 0 0 0 0 0.0 0 Bethune-Cookman 0 0 0.0 0 |



13/57

TAKEOFF

- > 20th-year quarterback who entered the NFL as a first-round selection (24th overall) by GB (2005).
- » Acquired by the New York Jets via trade in the 2023 offseason.
- In 230 career games (223 starts) for GB (2005-22), has completed 5,001 of 7,660 passes (65.3%) for 59,055 yards, 475 touchdowns, 105 interceptions, and a 103.6 career passer rating, completing 65.3% of his passes Added 3,466 yards and 35 touchdowns on 719 carries.
- » In 22 career postseason games (21 starts) with GB (2009-16 and 2019-20), passed for a total of 5,894 yards, 45 touchdowns, 13 interceptions, and passer rating of 100.1, completing 64.7% of his passes Added 285 yards and four touchdowns on 56 carries Named Super Bowl XLV MVP after throwing for 304 yards and three touchdowns.
- Named NFL Most Valuable Player four times (2011, 2014, 2020, 2021), joining Peyton Manning (five) as the only players in NFL history with four or more MVP awards Along with Jim Brown (1957-58), Joe Montana (1989-90), Brett Favre (1995-97), Manning (2003-04 & 2008-09), just the fifth consecutive-MVP winner in NFL history Overall, has finished in the top five in MVP voting seven times and Offensive Player of the Year voting six times.
- » Selected to 10 Pro Bowls, tied for the fifth-most by a quarterback Has been selected to the Pro Bowl in 10 of his 13 seasons playing at least 15 games.
- » Has the lowest interception percentage (1.4%) in NFL history among players with 1,500+ passing attempts Ranks in the top 10 in passer rating (103.6, second) and touchdown percentage (6.2%, seventh), and in the top 20 in completion percentage (65.3%, 15th) and yards per attempt (7.71, 16th).
- » With 10 seasons of 500+ pass attempts and fewer than 10 interceptions, he has registered the most in NFL since 2000 and one of only two players (Tom Brady) with more than three Of the 25 players with such a season, 18 did it only once.
- » Is the only QB in NFL history with at least 55,000 passing yards and 3,000 rushing yards and the only with 500+ passes of 25+ yards and 100+ runs of 10+ yards (since 1994).

ETS

FLIGHT PATH

2023 • Jets • GP|GS|DNP|IA: 1|1|0|3

Spent majority of the season on injured reserve after a seasonending injury Week One vs. BUF • Added to the active roster before Week 16 vs. WAS.

2022 • GB • 17|17|0|0

Started all 17 games • Totaled 3,695 yards, 26 touchdowns and 12 interceptions, a 64.6% completion percentage, and a 91.1 passer rating • Ranked seventh in the League in touchdown passes • Added 94 yards and a touchdown on 34 carries • In Week Two, threw 450th career touchdown pass, becoming the fifth quarterback in NFL history with 450+ touchdown passes and, in Week Four, became the fifth quarterback in NFL history to throw 500+ touchdown passes (including playoffs) • Became one of only two quarterbacks in League history with 100+ career games throwing for multiple touchdown passes and zero interceptions.

2021 • GB • 16|16|0|0 • 1|1

Named NFL Most Valuable Player for the second consecutive season and the fourth of his career • Became one of two players (Peyton Manning) with four+ MVP selections and one of five (Jim Brown, Joe Montana, Brett Favre, Manning) with MVPs in consecutive seasons • Selected as a First Team All-Pro, his fifth All-Pro selection, and made his 10th Pro Bowl • Started all 16 games played, quarterbacking and offense that finished in the top 10 in scoring (10th), total offense (10th), passing offense (eighth), fewest turnovers (t-first), and time of possessions (first) • Totaled 4,115 yards, 37 touchdowns, four interceptions, a 68.9% completion percentage, and a 111.9 rating • Led the League in TD/INT ratio and passer rating and finished in the top 10 in completion pct. (third), passing yards (10th), and yards per attempt (seventh) • Added 101 yards and three touchdowns on 33 carries • Named NFC Offensive Player of the Week (Week 15) • In one postseason contest, threw for 225 yards on 69.0% passing for a 91.9 rating.

2020 • GB • 16|16|0|0 • 2|2

Named NFL Most Valuable Player for the third time in his career Selected as a First Team All-Pro and to his ninth Pro Bowl Started all 16 games, quarterbacking an offense that finished first in scoring, time of possession, and fewest giveaways, and in the top 10 in total offense (fifth) and passing offense (ninth) • Totaled 4,299 yards, a single-season best 48 touchdowns, five interceptions, a 70.7% completion percentage, and a 121.5 passer rating • Led the League in completion percentage, touchdown passes, TD/INT ratio, and passer rating, with his 121.5 rating being the second-highest (behind his 2011 rating), his 48 TD pass tied for the fifth-most, and his 70.7% comp. pcf. being the seventhhighest in a single-season in NFL history • Also ranked in the top 10 in yards (seventh) and yards per attempt (third) • Set NFL records with 14 games of a 100+ rating and 10 games with three+ TD passes and no INTs • Added 149 yards and three touchdowns on 38 carries • In two postseason contests, threw for 642 yards, five TDs, and one INT on 66.7% passing for a 104.4 rating • With three touchdown passes in the NFC Championship game, had multiple TDs in nine straight postseason games, the longest streak in NFL history.

2019 • GB • 16|16|0|0 • 2|2

Selected to his eighth Pro Bowl team • Started all 16 games, quarterbacking an offense that finished in the top five in time of possession (fifth) and fewest giveaways (second) • Totaled 4,002 yards, 26 touchdowns, four interceptions, a 62.0% completion percentage, and a 95.4 passer rating • Ranked second in the League in TD/INT ratio • Added 183 yards and a touchdown on 46 carries • In two postseason contests, threw for 569 yards, four TDs, and two INTs on a postseason-best 71.2% for a 104.9 rating.

2018 • GB • 16|16|0|0

Selected to his seventh Pro Bowl team • Started all 16 games, quarterbacking an offense that finished ninth in passing offense and second in fewest giveaways • Totaled 4,442 yards, 25 touchdowns, two interceptions, a 62.3% completion percentage, and a 97.6 passer rating • His two INTs were the fewest in NFL history by a QB with 450+ attempts in a season and he also led the League in TD/INT ratio • Also finished sixth in passing yards • Added 269 yards and two touchdowns on 43 carries.

2017 • GB • 7|7|0|0

Limited to seven games (all starts) after two stints on injured reserve, the second ending his season after Week 15 • Totaled 1,675 yards, 16 touchdowns, six interceptions, a 64.7% completion percentage, and a 97.2 passer rating • In Week Two, threw his 300th career touchdown pass on his 4,742 career attempt, the fastest in NFL history • Added 126 yards on 24 carries.

2016 • GB • 16|16|0|0 • 3|3

Selected to his sixth Pro Bowl team • Started all 16 games, quarterbacking an offense that finished in the top 10 in points scored (fourth), total offense (eighth), passing offense (seventh), fewest giveaways (t-eighth), and time of possession (fifth) • Totaled 4,428 yards, 40 touchdowns, seven interceptions, a 65.7% completion percentage, and a 104.2 passer rating • Led the League in touchdown passes and finished in the top 10 in comp. pct. (ninth), passing yards (fourth), TD/INT ratio (third), and passer rating (fourth) • Added single-season bests with 67 carries for 369 yards, scoring four touchdowns • In three postseason contests, matched his postseason high with nine TDs, and threw for 1,004 yards, two interceptions on 62.5% passing for a 103.8 passer rating • Became one of just three players (Kurt Warner -3; Tom Brady – 2) with multiple 1,000+ passing yard postseasons in their career.

2015 • GB • 16|16|0|0 • 2|2

Selected to his fifth Pro Bowl team • Started all 16 games, quarterbacking an offense that finished fourth in fewest giveaways • Totaled 3,821 yards, 31 touchdowns, eight interceptions, a 60.7% completion percentage and a 92.7 passer rating • Ranked tied for 10th in passing yards and third in TD/INT ratio • Added 344 yards and a touchdown on 58 carries • In two postseason games, threw for 471 yards, four touchdowns, and one interception on 56.3% passing for a 84.9 rating • Named NFC Offensive Player of the Week (Week Three).

2014 • GB • 16|16|0|0 • 2|2

Named NFL Most Valuable Player for the second time in his career • Selected as a First Team All-Pro and to his fourth Pro Bowl • Started all 16 games, quarterbacking an offense that led the League in scoring offense and fewest giveaways, also ranking in the top 10 in total offense (sixth) and passing offense (eighth) • Totaled 4,381 yards, 38 touchdowns, five interceptions, a 65.6% completion percentage and a 112.2 pass rating • Led the League in TD/INT ratio while also finishing in the top 10 in comp. pct. (ninth), passing yards (seventh), yards per attempt (second), touchdown passes (third), and passer rating (second) • Added 269 yards and two touchdowns on 43 carries • Named NFC Player of the Week four times (Weeks Four, Seven, 10, and 17) • In two postseason contests, threw for 494 yards, four TDs, two INTs, on 62.3% passing for a 91.1 rating • Recognized as a finalist for the Walter Payton Man of the Year Award.

2013 • GB • 9|9|0|7 • 1|1

Limited to nine games, starting the first eight contests and the final game of the season • Totaled 2,536 yards, 17 touchdowns, six interceptions, a 66.6 completion percentage, and 104.9 passer rating • Added 120 yards on 30 carries • In the postseason, threw for 177 yards and one touchdown on 65.4% passing for a 97.8 rating • Named NFC Player of the Week (Week Two).

2012 • GB • 16|16|0|0 • 2|2

Named a Second Team All-Pro and selected to his third Pro Bowl team • Started all 16 games, quarterbacking an offense that finished in the top 10 in scoring offense (fifth), passing offense (ninth) and fewest giveaways • Totaled 4,295 passing yards, 39 touchdowns, eight interceptions, a 67.2% completion percentage, and a 108.0 passer rating • Led the League in passer rating and TD/INT ratio and finished in the top 10 in comp. pct. (third), passing yards (eighth), yards per attempt (fifth), and touchdown passes (second) • Added 259 yards and two TDs on 54 carries • In two postseason contests, threw for 531 yards, three TDs, and an INT on 68.1% passing for a 97.6 rating • Earned NFC Offensive Player of the Week twice (Weeks Four and Six).

2011 • GB • 15|15|0|1 • 1|1

Named NFL Most Valuable Player and selected as a First Team All-Pro and to his second Pro Bowl • Started all 15 games played, quarterbacking an offense that led the League in scoring offense and finished in the top three in total offense (third), passing offense (third) and fewest giveaways (second) • Totaled 4,643 yards, 45 touchdowns, six interceptions, a 68.3 completion percentage, and a 122.5 passer rating • Led the League in yards per attempt, TD/INT ratio, and passer rating, while also ranking in the top five in comp. pct. (second), passing yards (fifth), and passing touchdowns (second) • His 122.5 passer rating is the highest single-season rating in NFL history and his 45 TD passes are the eighth-best single season total • Added 257 yards and three touchdowns on 60 carries • In the postseason, threw for 264 yards, two TDs, and one INT on 56.5% passing for a 78.5 rating • Earned NFC Offensive Player of the Month for September, October, and November (making it the first time a player has won four consecutive awards

after he won it in December 2010) • Named Male Athlete of the Year by the Associated Press and also won the Bert Bell Award from the Maxwell Club.

2010 • GB • 15|15|0|1 • 4|4

Named Super Bowl XLV Most Valuable Player after he finished the postseason with four wins • Started all 15 regular season games played, quarterbacking an offense that finished in the top 10 in scoring (10th), total offense (ninth), passing offense (fifth), fewest giveaways (10th), and time of possession (eighth) • Totaled 3,922 yards, 28 touchdowns, 11 interceptions, a 65.7 completion percentage, and a 101.2 passer rating • Ranked in the top 10 in completion percentage (fifth), passing yards (seventh), yards per attempt (second), touchdown passes (sixth), TD/INT ratio (seventh), and passer rating (third) • Added 356 yards and four touchdowns on 64 carries • A first alternate for the Pro Bowl, he was the NFC Offensive Player of the Week twice (Weeks 13 and 16) and the NFC Offensive Player of the Month twice (December and January) • In four postseason contests, threw for his postseason best 1,094 yards and nine TDs, producing 100+ ratings in three of four games and, dating back to 2009, became the first QB to throw for three or more touchdowns in each of his first three postseason starts • Passed for 304 yards, three TDs, no INTs, and a 111.5 rating in the Super Bowl, one of just five QBs to do so.

2009 • GB • 16|16|0|0 • 1|1

Selected to his first Pro Bowl team • Started all 16 games, quarterbacking an offense that led the League in fewest giveaways and time of possessions, while also finishing in the top 10 in scoring offense (third), total offense (sixth) and passing offense (seventh) • Totaled 4,435 yards, 30 touchdowns, seven interceptions, a 64.7 completion percentage, and a 103.2 passer rating • Ranked in the top 10 in completion percentage (ninth), passing yards (fourth), yards per attempt (sixth), touchdown passes (fourth), TD/INT ratio (second), and passer rating (fourth) • Added 316 yards and a single-season best five touchdowns on 58

carries • Earned NFC Offensive Player of the Month (October) • In his postseason starting debut, threw for 423 yards, four touchdowns, one interception, on 66.7% passing for a 121.4 passer rating.

2008 • GB • 16|16|0|0

Started all 16 games in his first season as a starting quarterback and led an offense that finished in the top 10 in scoring offense (fifth), total offense (eighth), passing offense (eighth), fewest giveaways (eighth), and time of possession (ninth) • Totaled 4,036 yards, 28 touchdowns, 13 interceptions, a 63.6% completion percentage and a 93.8 passer rating • Ranked in the top 10 in completion percentage (10th), passing yards (fourth), yards per attempt (ninth), touchdown passes (fourth), TD/INT ratio (fifth), and passer rating (sixth) • Became the second QB in NFL history to throw for 4,000 yards in first season as a starter • Added 207 yards and four touchdowns on 56 carries.

2007 • GB • 2|0|10|4 • 1|0

Appeared in two games as the backup quarterback • Totaled 218 yards, one touchdown, a 71.4% completion percentage, and a 106.0 passer rating on his 28 attempts • Added 29 yards on seven carries • Made his postseason debut but did not record any stats.

2006 • GB • 2|0|8|0

Limited to two games as the backup quarterback after being placed on injured reserve after Week 11 • Totaled 46 yards, a 40.0% completion percentage, and a 48.2 passer rating on 15 attempts • Added 11 yards on two carries.

2005 • GB • 3|0|13|0

Appeared in three games as the backup quarterback as a rookie • Totaled 65 yards, an interception, a 56.3% completion percentage. and a 39.8 passer rating on 16 attempts • Added seven yards on two carries.

OFF THE FIELD

FTK: FOR THE KIDS: Putting an end to childhood cancer and blood disorders is a commitment he is extremely passionate about • Throughout his career, he has worked closely with the MACC fund and helped grant numerous children's wishes through the Make-A-Wish Foundation • To help raise awareness and funding, he used his appearances on national stages to help the MACC Fund raise money and spread awareness • His appearance on 'Celebrity Jeopardy!' and on 'Big Fan', his involvement in the 'My Cause My Cleats' campaign, as well as being a finalist for the "Walter Payton Man of the Year" award allowed him to make charitable contributions to, as well as raise awareness for, the MACC Fund • In 2018, the Medical College of Wisconsin awarded him an honorary doctorate degree for helping children with cancer and for his involvement in the MACC Fund, contributing to over \$2 million for reason.

GIVING BACK: In the midst of the COVID-19 pandemic, he saw businesses all around the country struggling to remain open and knew something had to be done • He announced the creation of the Aaron Rodgers COVID-19 Small Business Fund, where he teamed up with the North Valley Community Foundation to help small businesses in Butte County, CA, receive grants to cover rent and/or operation costs ● With two separate rounds of grant recipients, 159 businesses were given a second chance at success during the tough pandemic restrictions these businesses were facing • All of the money he raised while hosting 'Jeopardy!' went towards this fund • Aside from his own fund, he donated \$500K to The Barstool Fund, a fund created for donating money to qualifying small businesses that apply for financial relief due to the COVID-19 pandemic.

HOMETOWN HELPER: Following the Camp Fire tragedy in Northern California in 2018, he set out to raise money for the area's immediate needs and long-term recovery efforts • The fire burned the city of Paradise to the ground, leaving many residents displaced in his hometown of Chico, CA, and the north state • He worked with friends and the mayor of Chico to brainstorm ways to efficiently help his community • Teaming up with the North Valley Community Foundation, he donated \$1M to help with recovery and eventual rebuilding of the communities.

OF NOTE

(GOLDEN) BEAR DOWN: After leading Butte College to a NorCal Conference championship and a second overall national ranking, went to play for the Golden Bears at the University of California • Serving as team captains two years in a row, led the team to its highest national ranking, best regular-season record and the most conference wins in over 50 years • His offense ranked first in the conference in passing efficiency (fourth nationally), total offense (fifth nationally), scoring offense (sixth nationally), and rushing offense (fifth nationally).

Shining through his talent on the field, earned First Team All-Pacific-10 honors and honorable mention All-America recognition from AP. SportsIllustrated.com, and College & Pro Football Newsweekly • Was named to the watch lists for the Walter Camp Foundation Player of the Year Award, the Maxwell Award and the Davey O'Brien Award • Received a letter from the Heisman Trophy Committee, one of only 15 players to receive it.

4/7 **ALL-TIME RANKS:**

STATS PACK

- » Ranks in the top 10 all time in nearly every major passing category, including: attempts, completions, passing yards, yards per attempt, touchdown passes, passer rating, 25-yard+ passes, 50-yard+ passes and two-point conversion passes.
- Ranks ninth all time in passing yards and is 945 yards away from 60,000 yards and 2,306 yards from eighth place (Dan Marino).
 In the postseason, has totaled the fourth most passing yards (5,894) and is tied (Joe Montana) for the second most touchdown passes.

| | ALL-TIME PASSING L | EADERS | |
|-------------------------|--------------------|--------|--|
| Player | Games Played | Yards | |
| Tom Brady | 335 | 89,214 | |
| Drew Brees | 287 | 80,358 | |
| Peyton Manning | 266 | 71,940 | |
| Brett Favre | 302 | 71,838 | |
| Ben Roethlisberger | 249 | 64,088 | |
| Phillip Rivers | 244 | 63,440 | |
| Matt Ryan | 234 | 62,792 | |
| Dan Marino | 234 | 62,792 | |
| Aaron Rodgers | 231 | 59,055 | |
| Eli Manning | 236 | 57,023 | |
| (according to TruMedia) | | , | |

| | ALL-TIME PASSING TOUCHDOWN LEADERS | |
|-------------------------|------------------------------------|-----|
| Player | Games Played | TDs |
| Tom Brady | 335 | 649 |
| Drew Brees | 287 266 | 571 |
| Peyton Manning | 266 | 539 |
| Brett Favre | 302 | 508 |
| Aaron Rodgers | 231 | 475 |
| (according to TruMedia) | | |

BALL SECURITY: Rodgers' has registered 10 seasons of 500+ pass attempts and fewer than 10 interceptions, the most in the NFL since 2000 and one of only two players (Tom Brady) with more than three.

| 500+ PASSES & UI | NDER 10 INTS SEASON SINCE 2000 |
|-------------------------|---------------------------------|
| Player | No. |
| Aaron Rodgers | 10 |
| Tom Brady | 7 |
| Derek Carr | 3 |
| Matt Ryan | 3 |
| Deshaun Watson | 2 |
| (according to TruMedia) | |

100+ PASSER RATING GAMES: Rodgers has registered 128 career games with a 100+ passer rating (118 regualr, 10 postseason). Additionally, his 118 regular season games ranks third among all quarterbacks, while his 10 postseason games is tied for second (both since 1970).

| | 100+ PASSER RATING GAMES | REGULAR GAMES | |
|----------------|--------------------------|---------------|-----|
| Player | First | Last | No. |
| Tom Brady | 10/21/01 | 01/08/23 | 156 |
| Drew Brees | 09/08/02 | 01/03/21 | 141 |
| Aaron Rodgers | 09/08/08 | 11/13/22 | 118 |
| Peyton Manning | 10/18/98 | 09/27/15 | 112 |

(according to TruMedia)

300+ PASSING YARD GAMES: Rodgers has registered 77 career games with 300+ passing yards (69 regular season, eight postseason). His 69 regular seasn games rank sixth among all quarterbacks, while his eight postseason games are tied for third (both since 1970).

| | 300+ PASSING YARD GAMES | REGULAR SEASON | |
|-------------------------|-------------------------|----------------|-----|
| Player | First | Last | No. |
| Drew Brees | 10/13/02 | 12/25/20 | 123 |
| Tom Brady | 10/14/01 | 01/01/23 | 113 |
| Peyton Manning | 09/06/98 | 11/01/15 | 93 |
| Matt Ryan | 10/12/08 | 10/16/22 | 76 |
| Phillip Rivers | 10/15/06 | 11/12/20 | 73 |
| Aaron Rodgers | 09/14/08 | 12/12/21 | 69 |
| (according to TruMedia) | · · | · · | |

| | | AADO | M DO | OCEDO | LAIFI | DECII | LAD CE | ACON | DAC | CINC | /DIIG | MILIM | OTAT | CICTIC | 0 | | | | |
|--------|---------|------|-------|-------|-------|-------|--------|-------------|-----|------|-------|--------|--------|--------|----------|-------|-------|-----|----|
| | | AARU | JN KU | JUEKS | NFL | KEUU | LAR SE | A20N | PA5 | SING | /KU | Millit | a STAI | 19110 |) | | | | |
| | | | | | | | | PASS | ING | | | | | | | RUS | SHING | | |
| DATE | TEAM | GP | GS | ATT. | CMP. | PCT. | YDS | AVG. | TD | INT. | LG | SK | LST | RATE | NO. | YDS. | AVG. | LG | TD |
| 2005 | Packers | 3 | 0 | 16 | 9 | 56.3 | 65 | 4.1 | 0 | 1 | 16 | 3 | 28 | 39.8 | 2 | 7 | 3.5 | 8 | 0 |
| 2006 | Packers | 2 | 0 | 15 | 6 | 40.0 | 46 | 3.1 | 0 | 0 | 16 | 3 | 18 | 48.2 | 2 | 11 | 5.5 | 6 | 0 |
| 2007 | Packers | 2 | 0 | 28 | 20 | 71.4 | 218 | 7.8 | 1 | 0 | 43 | 3 | 24 | 106.0 | 7 | 29 | 4.1 | 13 | 0 |
| 2008 | Packers | 16 | 16 | 536 | 341 | 63.6 | 4,038 | 7.5 | 28 | 13 | 71t | 34 | 231 | 93.8 | 56 | 207 | 3.7 | 21 | 4 |
| 2009 | Packers | 16 | 16 | 541 | 350 | 64.7 | 4,434 | 8.2 | 30 | 7 | 83t | 50 | 306 | 103.2 | 58 | 316 | 5.4 | 35 | 5 |
| 2010 | Packers | 15 | 15 | 475 | 312 | 65.7 | 3,922 | 8.3 | 28 | 11 | 86t | 31 | 193 | 101.2 | 64 | 356 | 5.6 | 27 | 4 |
| 2011 | Packers | 15 | 15 | 502 | 343 | 68.3 | 4,643 | 9.2 | 45 | 6 | 93t | 36 | 219 | 122.5 | 60 | 257 | 4.3 | 25 | 3 |
| 2012 | Packers | 16 | 16 | 552 | 371 | 67.2 | 4,295 | 7.8 | 39 | 8 | 73 | 51 | 293 | 108.0 | 54 | 259 | 4.8 | 27t | 2 |
| 2013 | Packers | 9 | 9 | 290 | 193 | 66.6 | 2,536 | 8.7 | 17 | 6 | 83t | 21 | 117 | 104.9 | 30 | 120 | 4.0 | 18 | 0 |
| 2014 | Packers | 16 | 16 | 520 | 341 | 65.6 | 4,381 | 8.4 | 38 | 5 | 80t | 28 | 174 | 112.2 | 43 | 269 | 6.3 | 19 | 2 |
| 2015 | Packers | 16 | 16 | 572 | 347 | 60.7 | 3,821 | 6.7 | 31 | 8 | 65t | 46 | 314 | 92.7 | 58 | 344 | 5.9 | 18 | 1 |
| 2016 | Packers | 16 | 16 | 610 | 401 | 65.7 | 4,428 | 7.3 | 40 | 7 | 66t | 35 | 246 | 104.2 | 67 | 369 | 5.5 | 23 | 4 |
| 2017 | Packers | 7 | 7 | 238 | 154 | 64.7 | 1,675 | 7.0 | 16 | 6 | 72 | 22 | 168 | 97.2 | 24 | 126 | 5.3 | 18 | 0 |
| 2018 | Packers | 16 | 16 | 597 | 372 | 62.3 | 4,442 | 7.4 | 25 | 2 | 75t | 49 | 353 | 97.6 | 43 | 269 | 6.3 | 23 | 2 |
| 2019 | Packers | 16 | 16 | 569 | 353 | 62.0 | 4,002 | 7.0 | 26 | 4 | 74t | 36 | 284 | 95.4 | 46 | 183 | 4.0 | 17 | 1 |
| 2020 | Packers | 16 | 16 | 526 | 372 | 70.7 | 4,299 | 8.2 | 48 | 5 | 78t | 20 | 182 | 121.5 | 38 | 149 | 3.9 | 14 | 3 |
| 2021 | Packers | 16 | 16 | 531 | 366 | 68.9 | 4,115 | 7.7 | 37 | 4 | 75t | 30 | 188 | 111.9 | 33 | 101 | 3.1 | 18 | 3 |
| 2022 | Packers | 17 | 17 | 542 | 350 | 64.6 | 3,695 | 6.8 | 26 | 12 | 58t | 32 | 258 | 91.1 | 34 | 94 | 2.8 | 18 | 1 |
| 2023 | Jets | 1 | 1 | 1 | 0 | 0.0 | 0 | 0.0 | 0 | 0 | 0 | 1 | 10 | 39.6 | 0 | 0 | 0.0 | 0 | 0 |
| TOTALS | 3 | 231 | 224 | 7,661 | 5,001 | 65.3 | 59,055 | 7.7 | 475 | 105 | 93T | 531 | 3,606 | 103.6 | 719 | 3,466 | 4.8 | 35 | 35 |

| | | | AARON F | RODGE | RS' N | L POS | STSEAS | SON PA | ASSI | NG/R | USHI | NG S | STATI | STICS | | | | | |
|--------|---------|----|---------|-------|-------|-------|--------|--------|------|------|------|------|-------|-------|-----|------|-------|----|----|
| | | | | | | | | PASS | NG | | | | | | | RUS | SHING | | |
| DATE | TEAM | GF | GS | ATT. | CMP. | PCT. | YDS | AVG. | TD | INT. | LG | SK | LST | RATE | NO. | YDS. | AVG. | LG | TD |
| 2007 | Packers | 1 | 0 | 0 | 0 | 0.0 | 0 | 0.0 | 0 | 0 | 0 | 0 | 0 | 0.0 | 0 | 0 | 0.0 | 0 | 0 |
| 2009 | Packers | 1 | 1 | 42 | 28 | 66.7 | 423 | 10.1 | 4 | 1 | 44 | 5 | 19 | 121.4 | 3 | 13 | 4.3 | 13 | 1 |
| 2010 | Packers | 4 | 4 | 132 | 90 | 68.2 | 1,094 | 8.3 | 9 | 2 | 38 | 8 | 53 | 109.8 | 14 | 54 | 3.9 | 25 | 2 |
| 2011 | Packers | 1 | 1 | 46 | 26 | 56.5 | 264 | 5.7 | 2 | 1 | 21 | 4 | 23 | 78.5 | 7 | 66 | 9.4 | 16 | 0 |
| 2012 | Packers | 2 | . 2 | 72 | 49 | 68.1 | 531 | 7.4 | 3 | 1 | 44 | 4 | 33 | 97.6 | 5 | 40 | 8.0 | 17 | 0 |
| 2013 | Packers | 1 | 1 | 26 | 17 | 65.4 | 177 | 6.8 | 1 | 0 | 26 | 4 | 20 | 97.8 | 2 | 11 | 5.5 | 9 | 0 |
| 2014 | Packers | 2 | . 2 | 69 | 43 | 62.3 | 494 | 7.2 | 4 | 2 | 46t | 3 | 26 | 91.1 | 4 | 8 | 2.0 | 12 | 0 |
| 2015 | Packers | 2 | . 2 | 80 | 45 | 56.3 | 471 | 5.9 | 4 | 1 | 60 | 2 | 15 | 84.9 | 3 | 20 | 6.7 | 19 | 0 |
| 2016 | Packers | 3 | 3 | 128 | 80 | 62.5 | 1,004 | 7.8 | 9 | 2 | 42t | 10 | 79 | 103.8 | 8 | 62 | 7.8 | 28 | 0 |
| 2019 | Packers | 2 | . 2 | 66 | 47 | 71.2 | 569 | 8.6 | 4 | 2 | 65 | 5 | 38 | 104.9 | 6 | 14 | 2.3 | 14 | 0 |
| 2020 | Packers | 2 | 2 | 84 | 56 | 66.7 | 642 | 7.6 | 5 | 1 | 58t | 5 | 32 | 104.4 | 4 | -3 | -0.8 | 1t | 1 |
| 2021 | Packers | 1 | 1 | 29 | 20 | 69.0 | 225 | 7.8 | 0 | 0 | 75 | 5 | 29 | 91.9 | 0 | 0 | 0.0 | 0 | 0 |
| TOTALS | 3 | 22 | 21 | 774 | 501 | 64.7 | 5,894 | 7.6 | 45 | 13 | 75 | 55 | 367 | 100.1 | 56 | 285 | 5.1 | 28 | 4 |

300-YARD PASSING GAMES (69): REGULAR SEASON

| | | | NG GAINES (09). NE | | | |
|----------|---------------|-----|--------------------|------|----------------|--------|
| DATE | TEAM | NO. | YDS. | AVG. | LG | TD |
| 09/14/08 | at Lions | 24 | 328 | 13.7 | 62 | 3 |
| 10/05/08 | FALCONS | 25 | 313 | 12.5 | 44t | 3 |
| | | 20 | | | | |
| 11/02/08 | at Titans | 22 | 314 | 14.3 | 52 | 1 |
| 12/28/08 | LIONS | 21 | 308 | 14.7 | 71t | 3 |
| 10/05/09 | at Vikings | 26 | 384 | 14.8 | 62t | 2 |
| 10/18/09 | LIONS | 29 | 358 | 12.3 | 47t | 2 |
| | | 20 | | | | 2 2 |
| 11/22/09 | 49ERS | 32 | 344 | 10.8 | 64t | 2 |
| 11/26/09 | at Lions | 28 | 348 | 12.4 | 68 | 3 |
| 12/20/09 | at Steelers | 26 | 383 | 14.7 | 83t | 3 |
| 09/27/10 | at Bears | 34 | 316 | 9.3 | 28 | ĺ |
| | | | | | | |
| 10/17/10 | DOLPHINS | 18 | 313 | 17.4 | 86t | 1 |
| 11/21/10 | at Vikings | 22 | 301 | 13.7 | 47 | 4 |
| 11/28/10 | at Falcons | 26 | 344 | 13.2 | 35 | 1 |
| 12/26/10 | GIANTS | 25 | 404 | 16.2 | 80t | 4 |
| | | | | | | |
| 09/08/11 | SAINTS | 27 | 312 | 11.6 | 36 | 3 |
| 09/18/11 | at Panthers | 19 | 308 | 16.2 | 84t | 2 |
| 10/02/11 | BRONCOS | 29 | 408 | 14.1 | 61 | 4 |
| 10/09/11 | at Falcons | 26 | 396 | 15.2 | 70t | 2 |
| | | | | | | 2 |
| 10/16/11 | RAMS | 18 | 316 | 17.6 | 93t | 3 |
| 10/23/11 | at Vikings | 24 | 335 | 14.0 | 79t | 3 |
| 11/24/11 | at Lions | 22 | 307 | 14.0 | 65t | 2 |
| 12/04/11 | at Giants | 28 | 369 | 13.2 | 33 | 4 |
| | | | | | | |
| 09/09/12 | 49ERS | 30 | 303 | 10.1 | 49 | 2 |
| 09/30/12 | SAINTS | 31 | 319 | 10.3 | 20 | 4 |
| 10/14/12 | at Texans | 24 | 338 | 14.1 | 48t | 6 |
| 10/21/12 | at Rams | 30 | 342 | 11.4 | 52 | 3 |
| | | | | | | 0 |
| 12/23/12 | TITANS | 27 | 342 | 12.7 | 34 | 3 |
| 12/30/12 | at Vikings | 28 | 365 | 13.0 | 73 | 4 |
| 09/08/13 | at 49ers | 21 | 333 | 15.9 | 38 | 3 |
| 09/15/13 | COMMANDERS | 34 | 480 | 14.1 | 57 | 4 |
| | | | | | | |
| 10/13/13 | at Ravens | 17 | 315 | 18.5 | 64t | 1 |
| 12/29/13 | at Bears | 25 | 318 | 12.7 | 48t | 2 |
| 09/14/14 | JETS | 25 | 346 | 13.8 | 80t | 3 |
| 09/28/14 | at Bears | 22 | 302 | 13.7 | 46 | 4 |
| | | 22 | | | | |
| 10/26/14 | at Saints | 28 | 418 | 14.9 | 70t | 1 |
| 11/09/14 | BEARS | 18 | 315 | 17.5 | 73t | 6 |
| 11/16/14 | EAGLES | 22 | 341 | 15.5 | 64 | 3 |
| 11/30/14 | PATRIOTS | 24 | 368 | 15.3 | 45t | 2 |
| | | | | | | 2 |
| 12/08/14 | FALCONS | 24 | 327 | 13.6 | 60t | 3 |
| 12/21/14 | at Buccaneers | 31 | 318 | 10.3 | 30 | 1 |
| 09/28/15 | CHIEFS | 24 | 333 | 13.9 | 52 | 5 |
| 11/08/15 | at Panthers | 25 | 369 | 14.8 | 53t | 4 |
| | | | | | | 7 |
| 11/15/15 | LIONS | 35 | 333 | 9.5 | 32 | 2 |
| 10/20/16 | BEARS | 39 | 326 | 8.4 | 25 | 3 |
| 11/13/16 | at Titans | 31 | 371 | 12.0 | 46 | 2 |
| 11/20/16 | at Commanders | 26 | 351 | 13.5 | 47 | 3 |
| | | 20 | | | | 0 |
| 11/28/16 | at Eagles | 30 | 313 | 10.4 | 50 | 2 |
| 12/24/16 | VIKINGS | 28 | 347 | 12.4 | 48 | 4 |
| 01/01/17 | at Lions | 27 | 300 | 11.1 | 39 | 4 |
| 09/10/17 | SEAHAWKS | 28 | 311 | 11.1 | 32t | 1 |
| 09/17/17 | | 33 | | | 33t | 2 |
| | at Falcons | | 343 | 10.4 | | 2 |
| 09/24/17 | BENGALS | 28 | 313 | 11.2 | 72 | 3 |
| 10/07/18 | at Lions | 32 | 442 | 13.8 | 54 | 3 2 |
| 10/15/18 | 49ERS | 25 | 425 | 17.0 | 60 | 2 |
| 11/15/18 | at Seahawks | 21 | 332 | 15.8 | 57 | 2 |
| | | | | | | 2 2 |
| 12/23/18 | at Jets | 37 | 442 | 11.9 | 49t | 2 |
| 09/26/19 | EAGLES | 34 | 422 | 12.4 | 58 | 2 |
| 10/20/19 | RAIDERS | 25 | 429 | 17.2 | 74t | 5 |
| 10/27/19 | at Chiefs | 23 | 305 | 13.3 | 67t | 3 |
| | | | | | | 0 |
| 12/29/19 | at Lions | 27 | 323 | 12.0 | 33 | 2 |
| 09/13/20 | at Vikings | 32 | 364 | 11.4 | 45t | 4 |
| 10/05/20 | FALCONS | 27 | 327 | 12.1 | 29 | 4 |
| 11/05/20 | at 49ers | 25 | 305 | 12.2 | 52t | 4 |
| | | | | | | T 0 |
| 11/15/20 | JAGUARS | 24 | 325 | 13.5 | 78t | 2 |
| 11/22/20 | at Colts | 27 | 311 | 11.5 | 47 | 3 |
| 10/10/21 | at Bengals | 27 | 344 | 12.7 | 59 | 2 |
| 11/21/21 | at Vikings | 23 | 385 | 16.7 | 75t | 4 |
| 11/28/21 | RAMS | 28 | 307 | 11.0 | 54 | 2 |
| 11/20/21 | INTIVIO | ۷۵ | 301 | 11.0 | J 4 | ۷ |
| | | | | | | |

| | | 000 VADD D40 | COINC CARACC (O). D | 007054001 | | |
|----------|-------|--------------|---------------------|-----------|-----|---|
| 12/12/21 | BEARS | 29 | 341 | 11.8 | 38t | 4 |

| | 300-YARD PASSING GAMES (8): POSTSEASON | | | | | | | | | | | | |
|-----------|--|-----|------|------|-----|----|--|--|--|--|--|--|--|
| DATE | TEAM | NO. | YDS. | AVG. | LG | TD | | | | | | | |
| 01/10/10 | at Cardinals | 28 | 423 | 15.1 | 44 | 4 | | | | | | | |
| 01/15/11 | at Falcons | 31 | 366 | 11.8 | 34 | 3 | | | | | | | |
| 02/06/11 | STEELERS | 24 | 304 | 12.7 | 38 | 3 | | | | | | | |
| 01/11/15 | COWBOYS | 24 | 316 | 13.2 | 46t | 3 | | | | | | | |
| 01/08/17 | GIANTS | 25 | 362 | 14.5 | 42t | 4 | | | | | | | |
| 01/15/17 | at Cowboys | 28 | 355 | 12.7 | 35 | 2 | | | | | | | |
| 01/19/20 | at 49ers | 31 | 326 | 10.5 | 65 | 2 | | | | | | | |
| 01/2/1/21 | RUCCANEERS | 33 | 3/16 | 10.5 | 50t | 3 | | | | | | | |





IETS

TAKEOFF

- Third-year tight end who was selected by the New York Jets in the third round of the 2022 NFL Draft.
- » In 24 career games (six starts) for the Jets (2022-present), has totaled 159 yards on 17 receptions.

2022 e Jote

FLIGHT PATH

2023 • Jets • GP|GS|DNP|IA: 15|6|0|0

Appeared in every game (six starts) on offense and special teams • Recorded 16 receptions for 151 yards.

2022 • Jets • 9|0|0|8

Appeared in nine games, primarily on special teams • Totaled one reception for eight yards.

FIL

OFF THE FIELD

SMART GUY: A three-time OSU Scholar-Athlete and Academic All-Big Ten honoree, he was the school's nominee for the National Football Foundation and College Football Hall of Fame's William V. Campbell Trophy presented to the player with the best combination of academics, community service, and on-field performance.

ETS

OF NOTE

COMPLETE TIGHT END: A four-year tight end at Ohio State, he appeared in 46 games (15 starts) and totaled 615 yards and 12 touchdowns on 54 receptions • A key player in the run game, the Buckeyes finished sixth among Power Five schools with 10,536 yards rushing in his four seasons, averaging 5.3 yards per carry, the fourth best among the Power Five • As a senior (2021), totaled single-season bests with 26 receptions for 309 yards and three touchdowns.


NEW YORK PLAYER OF THE YEAR: A three-time Newsday All-Long Island First Team selection, he was selected as New York's Gatorade State Player of the Year and led Lindenhurst (NY) HS to their first-ever Long Island Class I title as a senior, as he caught 61 passes for 1,094 yards and 13 touchdowns on offense and added 61 tackles with 13 sacks and two INTs as a defensive end/linebacker ● Finished with career totals of 222 receptions for 3,133 yards and 37 TDs.

| | JEREMY RUCKERT'S NFL REGULAR SEASON RUSHING/RECEIVING STATISTICS | | | | | | | | | | | | |
|--------|--|----|----|-----|------|------|-------|----|-----|------|------|----|----|
| | | | | | | RUS | SHING | | | | | | |
| DATE | TEAM | GP | GS | NO. | YDS. | AVG. | LG | TD | NO. | YDS. | AVG. | LG | TD |
| 2022 | Jets | 9 | 0 | 1 | 8 | 8.0 | 8 | 0 | 0 | 0 | 0.0 | 0 | 0 |
| 2023 | Jets | 15 | 6 | 16 | 151 | 9.4 | 23 | 0 | 0 | 0 | 0.0 | 0 | 0 |
| NFL TO | NFL TOTALS 24 6 17 159 9.4 23 | | | | | | | | | 0 | 0.0 | 0 | 0 |

2023 GAME-BY-GAME REGULAR-SEASON STATISTICS (JETS)

| | | | | REC | EIVING | | | | RÚS | SHING | | | |
|---------|-------------|------|-----|------|--------|----|-----------|-----|------|-------|----|--------|--------|
| DATE | OPPONENT | P/S | NO. | YDS. | AVG. | LG | TD | NO. | YDS. | AVG. | LG | TD W/L | SCORE |
| 09/11 | Bills | Р | 0 | 0 | 0.0 | 0 | 0 | 0 | 0 | 0.0 | 0 | 0 W | 22-16+ |
| 09/17 | at Cowboys | Р | 0 | 0 | 0.0 | 0 | 0 | 0 | 0 | 0.0 | 0 | 0 L | 10-30 |
| 09/24 | Patriots | Р | 0 | 0 | 0.0 | 0 | 0 | 0 | 0 | 0.0 | 0 | 0 L | 10-15 |
| 10/01 | Chiefs | Р | 2 | 26 | 13.0 | 23 | 0 | 0 | 0 | 0.0 | 0 | 0 L | 20-23 |
| 10/08 | at Broncos | Р | 1 | 2 | 2.0 | 2 | 0 | 0 | 0 | 0.0 | 0 | 0 W | 31-21 |
| 10/15 | Eagles | S | 1 | 8 | 8.0 | 8 | 0 | 0 | 0 | 0.0 | 0 | 0 W | 20-14 |
| 10/29 | at Giants | S | 0 | 0 | 0.0 | 0 | 0 | 0 | 0 | 0.0 | 0 | 0 W | 13-10+ |
| 11/06 | Chargers | S | 1 | 7 | 7.0 | 7 | 0 | 0 | 0 | 0.0 | 0 | 0 L | 6-27 |
| 11/12 | at Raiders | Р | 0 | 0 | 0.0 | 0 | 0 | 0 | 0 | 0.0 | 0 | 0 L | 12-16 |
| 11/19 | at Bills | Р | 3 | 25 | 8.3 | 18 | 0 | 0 | 0 | 0.0 | 0 | 0 L | 6-32 |
| 11/24 | Dolphins | S | 2 | 18 | 9.0 | 9 | 0 | 0 | 0 | 0.0 | 0 | 0 L | 13-34 |
| 12/03 | Falcons | S | 1 | 12 | 12.0 | 12 | 0 | 0 | 0 | 0.0 | 0 | 0 L | 8-13 |
| 12/10 | Texans | Р | 3 | 37 | 12.3 | 19 | 0 | 0 | 0 | 0.0 | 0 | 0 W | 30-6 |
| 12/17 | at Dolphins | S | 2 | 16 | 8.0 | 9 | 0 | 0 | 0 | 0.0 | 0 | 0 L | 0-30 |
| 12/24 | Commanders | Р | 0 | 0 | 0.0 | 0 | 0 | 0 | 0 | 0.0 | 0 | 0 W | 30-28 |
| 12/28 | at Browns | | | | | | INACTIV | Έ | | | | L | 20-37 |
| 01/07 | at Patriots | | | | | | DID NOT P | LAY | | | | W | 17-3 |
| 2023 TO | DTALS | 15-6 | 16 | 151 | 9.4 | 23 | 0 | 0 | 0 | 0.0 | 0 | 0 7-10 | |







1 # K7

TAKEOFF

- » Ninth-year offensive lineman who entered the NFL as a sixth-round selection by ATL (2016).
- Signed with the New York Jets as an unrestricted free agent (2023).
 In 83 career games (60 starts) for ATL (2016-19) and WAS (2020-22), has taken snaps at right guard, center, left guard, and left tackle.
- Appeared in three career postseason games (all starts) with ATL (2017) and WAS (2020).
- Pronounced: SHY-tzer

1415

FLIGHT PATH

2023 • Jets • GP|GS|DNP|IA: 6|2|0|2

Appeared in six games, making two starts.

2022 • WAS • 7|6|0|1

Limited to seven games (six starts) after missing nine weeks in the middle of the season on IR • Took snaps at center and right guard.

2021 • WAS • 11|5|0|1

Appeared in 11 games (five starts), taking snaps at left tackle, center, and right guard • Missed the final five games of the season on injured reserve.

2020 • WAS • 16|13|0|0 • 1|1

Appeared in all 16 games (13 starts) at both right and left guard • Started the postseason contest at left guard.

2019 • ATL • 15|7|0|1

Appeared in 15 games (seven starts) at both right and left guard.

2018 • ATL • 15|13|0|1

Appeared in 15 games (13 starts) at left guard.

2017 • ATL • 16|16|0|0 • 2|2

Started all 16 games at right guard as part of an offense at finished eighth in the League in yards per game and rushing average • Made his postseason debut, starting in both contests.

2016 • ATL • 0|0|0|16

Inactive for all 16 games as a rookie as well as the team's postseason run to Super Bowl LI.

OFF THE FIELD

CHEMISTRY: A four-time academic all-conference performer and one-time academic all-district honoree at San Jose State, he majored in chemistry and was part of a research lab the last three and a half years studying atmospheric chemistry. His solo project involved working with a mass spectrometer, which transferred chemicals through a machine and ionized them to reveal their weight.

Credits his grandfather, James Schweitzer, a nuclear safety officer in the Army for 25 years, with his love of the science. "He started me down the path," Schweitzer told ESPN in 2016 after being drafted. "But in high school, I was taking chemistry and I was like, 'Man, I just really love this.' It really explains everything. If you ever wonder how anything works, why you feel this way, or why this happens, it's all about chemistry.'

OF NOTE

27-1 RECORD: An all-state, all-city and all-region selection as a senior at Chaparral (AZ) HS, he helped the team to a 27-1 record in Class 5A2 competition over his final two years.

| | WES SCHWEITZER'S NFL REGULAR SEASON STATISTICS | | | | | | | | | | |
|--------|--|----|----|--|--|--|--|--|--|--|--|
| DATE | TEAM | GP | GS | | | | | | | | |
| 2016 | Falcons | 0 | 0 | | | | | | | | |
| 2017 | Falcons | 16 | 16 | | | | | | | | |
| 2018 | Falcons | 15 | 13 | | | | | | | | |
| 2019 | Falcons | 15 | 7 | | | | | | | | |
| 2020 | Football Team | 16 | 13 | | | | | | | | |
| 2021 | Football Team | 11 | 5 | | | | | | | | |
| 2022 | Commanders | 7 | 6 | | | | | | | | |
| 2023 | Jets | 6 | 2 | | | | | | | | |
| NFL TO | TALS | 86 | 62 | | | | | | | | |



1515

TAKEOFF

» Rookie tight end who signed with the Jets as an undrafted free agent (2024).

BEFORE THE NFL

- » Played three years at the University of South Alabama (2021-23) with the Jaguars, appearing in 31 games where he recorded 494
- receiving yards, 62 receptions, and seven touchdowns.
 As a senior in 2023, he played in 13 games (nine starts) and caught 17 passes for 165 yards, while adding a touchdown. Named to the 2024 NFF Hampshire Honor Society.
- Played in 13 games, splitting time as a starter, his junior year (2022) where he caught 13 passes for 111 yards and a touchdown.
 As a freshman, he scored five touchdowns and caught 32 passes for 218 yards.

| | LINCOLN SEFCIK'S COLLEGE RUSHING/RECEIVING STATISTICS | | | | | | | | | | | | |
|--------|---|----|----|-----|------|-------|----|----|-----|------|--------|----|----|
| | | | | | RUS | SHING | | | | REC | EIVING | | |
| DATE | TEAM | GP | GS | NO. | YDS. | AVG. | LG | TD | NO. | YDS. | AVG. | LG | TD |
| 2021 | South Alabama | 12 | 9 | 0 | 0 | 0.0 | 0 | 0 | 32 | 218 | 6.8 | 24 | 5 |
| 2022 | South Alabama | 13 | 8 | 0 | 0 | 0.0 | 0 | 0 | 13 | 111 | 8.5 | 24 | 1 |
| 2023 | South Alabama | 13 | 6 | 0 | 0 | 0.0 | 0 | 0 | 17 | 165 | 9.7 | 24 | 1 |
| TOTALS | OTALS 38 23 0 0 0.0 0 62 494 8.0 24 7 | | | | | | | | | | | | |



FIS

TAKEOFF

- » Fifth-year kicker who entered the NFL as a fifth-round selection by CLE (2019).
- » Signéd with the New York Jets practice squad as a free agent during the 2023 season Re-signed with the team to a reserve/future contract during the 2024 season.
- » In 31 career games for CLE (2019-20), CIN (2020), DET (2021-22), and the Jets (2023-present), has scored 191 points, made 45 field goals and 56 extra points Converted 80.4% of his field goals and 90.3% of his extra points.
- » Pronounced: SEE-burt

IETS

FLIGHT PATH

2023 • Jets • GP|DNP| IA: 1|0|0|0

Appeared in one game • Made one field goal, one extra point of one attempted.

2022 • DET • 3|14|0|0

Appeared in three games • Connected on three of five field goal attempts and 12 extra points, converting 60% of his FGs and 100% of his XPs • Scored 21 points.

2021 • DET • 6|11|0|0

Appeared in six games • Made 10 field goals and five extra points, converting 83.3% of his FGs and 100% of his XPs • Scored 35 points.

2020 • CLE/CIN • 5|11|0|0

Appeared in five games • Made six field goals and eight extra points, connecting on 75% of his FGs and 100% of his XPs • Scored 26 points.

2019 • CLE • 16|0|0|0

Appeared in all 16 games • Made 25 field goals and 30 extra points, knocking through 86.2% of FGs 85.7% of his XPs • Scored 105 points.

| | AUSTIN SEIBERT'S NFL REGULAR SEASON KICKING STATISTICS | | | | | | | | | | | | |
|--------|--|----|-----|-----|-------|----|----|-----|-------|-----|-----|--|--|
| DATE | TEAM | GP | FGM | FGA | PCT. | LG | XP | XPA | PCT. | BLK | PTS | | |
| 2019 | Browns | 16 | 25 | 29 | 86.2 | 53 | 30 | 35 | 85.7 | 0 | 105 | | |
| 2020 | Browns | 1 | 0 | 1 | 0.0 | 0 | 0 | 1 | 0.0 | 0 | 0 | | |
| 2020 | Bengals | 4 | 6 | 8 | 75.0 | 48 | 8 | 8 | 100.0 | 0 | 26 | | |
| 2020 | TOTAL | 5 | 6 | 9 | 66.7 | 48 | 8 | 9 | 88.9 | 0 | 26 | | |
| 2021 | Lions | 6 | 10 | 12 | 83.3 | 52 | 5 | 5 | 100.0 | 0 | 35 | | |
| 2022 | Lions | 3 | 3 | 5 | 60.0 | 48 | 12 | 12 | 100.0 | 0 | 21 | | |
| 2023 | Jets | 1 | 1 | 1 | 100.0 | 34 | 1 | 1 | 100.0 | 0 | 4 | | |
| NFL TO | TALS | 31 | 45 | 56 | 80.4 | 53 | 56 | 62 | 90.3 | 0 | 191 | | |
| | | - | | | | | | | | | | | |

| AUSTIN SEIBERT'S NFL REGULAR SEASON FIELD-GOAL ACCURACY STATISTICS | | | | | | | | | | | | |
|--|---------|------|------|-------|-------|-------|-------|-------|------|-----|------|--|
| DATE | TEAM | 1-19 | PCT. | 20-29 | PCT. | 30-39 | PCT. | 40-49 | PCT. | 50+ | PCT. | |
| 2019 | Browns | 0-0 | 0.0 | 6-6 | 100.0 | 9-9 | 100.0 | 9-12 | 75.0 | 1-2 | 50.0 | |
| 2020 | Browns | 0-0 | 0.0 | 0-0 | 0.0 | 0-0 | 0.0 | 0-1 | 0.0 | 0-0 | 0.0 | |
| 2020 | Bengals | 0-0 | 0.0 | 0-0 | 0.0 | 5-5 | 100.0 | 1-2 | 50.0 | 0-1 | 0.0 | |
| 2020 | TOTAL | 0-0 | 0.0 | 0-0 | 0.0 | 5-5 | 100.0 | 1-3 | 33.3 | 0-1 | 0.0 | |
| 2021 | Lions | 0-0 | 0.0 | 0-0 | 0.0 | 4-4 | 100.0 | 5-6 | 83.3 | 1-2 | 50.0 | |
| 2022 | Lions | 0-0 | 0.0 | 0-0 | 0.0 | 1-1 | 100.0 | 2-3 | 66.7 | 0-1 | 0.0 | |
| 2023 | Jets | 0-0 | 0.0 | 0-0 | 0.0 | 1-1 | 100.0 | 0-0 | 0.0 | 0-0 | 0.0 | |
| NFL TO | TALS | 0-0 | 0.0 | 6-6 | 100.0 | 20-20 | 100.0 | 17-24 | 70.8 | 2-6 | 33.3 | |

2023 GAME-BY-GAME REGULAR-SEASON STATISTICS (JETS)

| | | | | FIELD GOA | NLS | | | EXT | | | | | |
|---------|-------------|---|-----|-----------|------------|--------|------------|-----|-------|-----|-----|-----|-------|
| DATE | OPPONENT | | FGM | FGA | PCT | LG | XP | XPA | PCT | BLK | PTS | W/L | SCORE |
| 09/17 | at Cowboys | Р | 1 | 1 | 100.0 | 34 | 1 | 1 | 100.0 | 0 | 4 | L | 10-30 |
| 01/07 | at Patriots | | | | | ON INA | CTIVE LIST | | | | | W | 17-3 |
| 2023 TO | DTALS | 1 | 1 | 1 | 100.0 | 34 | 1 | 1 | 100.0 | 0 | 4 | 1-1 | |



415

TAKEOFF

- » Three-year cornerback who entered the League as a fourth-round selection by ATL (2019).
- Signed with the New York Jets during training camp (2024).

 Appeared in 39 games (20 starts) with ATL (2019-21) and HOU (2023), has registered 97 tackles, six passes defensed, and one forced fumble Recorded six kick returns for 106 yards.

FLIGHT PATH

2023 • HOU • GP|GS|DNP|IA: 1|0|0|0

Appeared in one game.

2022 • HOU, DAL

Spent time on the practice squad in Houston and Dallas.

2021 • ATL • 9|0|0|4

Appeared in nine games • Registered four tackles.

2020 • ATL • 13|9|0|3

Appeared in 13 games (nine starts) • Totaled 50 tackles, three passes defensed, and one forced fumble.

2019 • ATL • 16|11|0|0

Appeared in 16 games (11 starts) • Recorded 43 tackles, three passes defensed, and one forced fumble • Added 106 yards on six kickoff returns.

| | KENDALL SHEFFIELD'S NFL REGULAR SEASON DEFENSIVE STATISTICS | | | | | | | | | | | | | | | | | | | | | | | | | | |
|---------|---|----|---------|----|----|----|-----|-----|-----|-----|-----------------------|----|-----|----|----|----|----|----|----|-----|----|---|---|----|----|-----|---|
| | | | TACKLES | | | | | | | | INTERCEPTIONS O. FUMB | | | | | | | | | | ST | | | | | MIS | C |
| DATE | TEAM | GP | GS | TK | S | Α | TFL | YDS | SK | YDS | QBH | NO | YDS | LG | TD | PD | FF | FR | TD | YDS | TK | S | Α | FF | FR | S | Α |
| 2019 | Falcons | 16 | 11 | 43 | 30 | 13 | 0 | 0 | 0.0 | 0.0 | 0 | 0 | 0 | 0 | 0 | 3 | 0 | 0 | 0 | 0 | 3 | 3 | 0 | 1 | 0 | 0 | 0 |
| 2020 | Falcons | 13 | 9 | 50 | 37 | 13 | 0 | 0 | 0.0 | 0.0 | 0 | 0 | 0 | 0 | 0 | 3 | 1 | 0 | 0 | 0 | 1 | 0 | 1 | 0 | 0 | 0 | 0 |
| 2021 | Falcons | 9 | 0 | 4 | 2 | 2 | 0 | 0 | 0.0 | 0.0 | 0 | 0 | 0 | 0 | 0 | 0 | 0 | 0 | 0 | 0 | 0 | 0 | 0 | 0 | 0 | 0 | 0 |
| 2022 | Texans | 0 | 0 | 0 | 0 | 0 | 0 | 0 | 0.0 | 0.0 | 0 | 0 | 0 | 0 | 0 | 0 | 0 | 0 | 0 | 0 | 0 | 0 | 0 | 0 | 0 | 0 | 0 |
| 2022 | Cowboys | 0 | 0 | 0 | 0 | 0 | 0 | 0 | 0.0 | 0.0 | 0 | 0 | 0 | 0 | 0 | 0 | 0 | 0 | 0 | 0 | 0 | 0 | 0 | 0 | 0 | 0 | 0 |
| 2022 | TOTAL | 0 | 0 | 0 | 0 | 0 | 0 | 0 | 0.0 | 0.0 | 0 | 0 | 0 | 0 | 0 | 0 | 0 | 0 | 0 | 0 | 0 | 0 | 0 | 0 | 0 | 0 | 0 |
| 2023 | Texans | 1 | 0 | 0 | 0 | 0 | 0 | 0 | 0.0 | 0.0 | 0 | 0 | 0 | 0 | 0 | 0 | 0 | 0 | 0 | 0 | 0 | 0 | 0 | 0 | 0 | 0 | 0 |
| NFL TOT | ALS | 39 | 20 | 97 | 69 | 28 | 0 | 0 | 0.0 | 0.0 | 0 | 0 | 0 | 0 | 0 | 6 | 1 | 0 | 0 | 0 | 4 | 3 | 1 | 1 | 0 | 0 | 0 |

2023 GAME-BY-GAME REGULAR-SEASON STATISTICS (TEXANS)

| | | | TACKLES | | | | | | | | INTERCEPTIONS O. FUN | | | | | | UME | | | | ŜΤ | | | MIS | C | | | |
|----------------|----------|-----|---------|---|---|-----|-----|-----|-----|-----|----------------------|-----|----|----|----|----|-----|----|-----|----|----|---|----|-----|---|---|-----|-------|
| DATE | OPPONENT | P/S | TK | S | A | SK | YDS | TFL | YDS | QBH | NO | YDS | LG | TD | PD | FF | FR | TD | YDS | TK | S | A | FF | FR | S | Α | W/L | SCORE |
| 12/31 | Titans | Р | 0 | 0 | 0 | 0.0 | 0.0 | 0 | 0 | 0 | 0 | 0 | 0 | 0 | 0 | 0 | 0 | 0 | 0 | 0 | 0 | 0 | 0 | 0 | 0 | 0 | W | 26-3 |
| 2023 TOTALS 1- | | 1-0 | 0 | 0 | 0 | 0.0 | 0.0 | 0 | 0 | 0 | 0 | 0 | 0 | 0 | 0 | 0 | 0 | 0 | 0 | 0 | 0 | 0 | 0 | 0 | 0 | 0 | 1-0 | |



TAKEOFF

Fourth-year linebacker (safety in college) who was selected by the New York Jets in the fifth round of the 2021 NFL Draft.
 In 39 career games with the Jets (seven starts), registered 59 tackles, four tackles for loss, 0.5 sacks, one quarterback hit, and two QB pressures • Added 18 special teams tackles.

2023 • Jets • GP|GS|DNP|IA: 17|3|0|0

FLIGHT PATH

Appeared in every game (three starts) • Recorded 35 tackles, three tackles for loss, one pass defensed, one forced fumble, and two QB pressures • Added 11 tackles on special teams.

2022 • Jets • 17|0|0|0

Appeared in all 17 games ● Registered 11 tackles, one tackle for loss, a 0.5 sack, one quarterback hit, one QB pressure ● Added five special teams tackles.

2021 • Jets 5|4|0|0

Made the transition from college safety to NFL linebacker after being drafted • Limited to five games (four starts) after being placed on injured reserve (10/26) • Registered 13 tackles on defense and two on special teams.

VETE

OF NOTE

CHANGING HIS STRIPES: In three seasons at Auburn, then a safety for the Tigers, registered 141 tackles, 2.5 sacks, one interception, 11 passes defensed, and three fumble recoveries in 37 games (12 starts).

| | | , | IAMIEN | S | Ή | RW | 00 | D'S | NFL | REG | ULA | R SE | ASO | N DE | FEN | ISI | VE S | TA | TIS | TIC | S | | | | | | | |
|--------|------|---|--------|------|----|----|----|-----|-------|-----|-----|------|-----|-------|------|-----|------|----|------|-----|-----|----|----|----|----|----|-----|----|
| | | | | | | | | TA | CKLES | ; | | | | NTERC | EPTI | ONS | | | 0. F | UME | 3 | | | ST | | | MIS | sc |
| DATE | TEAM | G | • (| is ' | TK | S | Α | TFL | YDS | SK | YDS | QBH | NO | YDS | LG | TD | PD | FF | FR | TD | YDS | TK | S | A | FF | FR | S | Α |
| 2021 | Jets | | 5 | 4 | 13 | 7 | 6 | 0 | 0 | 0.0 | 0.0 | 0 | 0 | 0 | 0 | 0 | 0 | 0 | 0 | 0 | 0 | 2 | 1 | 1 | 0 | 0 | 0 | 0 |
| 2022 | Jets | 1 | 7 | 0 | 11 | 9 | 2 | 1 | 0 | 0.5 | 1.0 | 1 | 0 | 0 | 0 | 0 | 0 | 0 | 0 | 0 | 0 | 5 | 3 | 2 | 0 | 0 | 0 | 0 |
| 2023 | Jets | 1 | 7 | 3 | 35 | 20 | 15 | 3 | 9 | 0.0 | 0.0 | 0 | 0 | 0 | 0 | 0 | 1 | 1 | 0 | 0 | 0 | 11 | 8 | 3 | 0 | 0 | 0 | 0 |
| NFL TO | TALS | 3 | 9 | 7 | 59 | 36 | 23 | 4 | 9 | 0.5 | 1.0 | 1 | 0 | 0 | 0 | 0 | 1 | 1 | 0 | 0 | 0 | 18 | 12 | 6 | 0 | 0 | 0 | 0 |

2023 GAME-BY-GAME REGULAR-SEASON STATISTICS (JETS)

| | | | | | | | | | / \\\\ | 11120 | | 111 0 | | | | | | | | υ, | | | | | ura | _ | | |
|---------|-------------|------|----|----|----|-----|-------|-----|--------|-------|-----|-------|------|-----|----|----|-------|-----|-----|----|-----|------|----|---|-----|---|------|--------|
| | | | | | | ΙA | CKLES | 5 | | | 118 | TERC | EPII | ON2 | | | 0. Fl | NMR | | | S | | | | ИIS | U | | |
| DATE | OPPONENT | P/S | TK | S | A | SK | YDS | TFL | YDS | QBH | NO | YDS | LG | TD | PD | FF | FR | TD | YDS | TK | S | ۱ FI | FI | R | S | A | W/L | SCORE |
| 09/11 | Bills | Р | 2 | 2 | 0 | 0.0 | 0.0 | 0 | 0 | 0 | 0 | 0 | 0 | 0 | 0 | 0 | 0 | 0 | 0 | 1 | 1 (|) (|) | 0 | 0 | 0 | W | 22-16+ |
| 09/17 | at Cowboys | Р | 7 | 3 | 4 | 0.0 | 0.0 | 0 | 0 | 0 | 0 | 0 | 0 | 0 | 0 | 0 | 0 | 0 | 0 | 0 | 0 (|) (|) | 0 | 0 | 0 | L | 10-30 |
| 09/24 | Patriots | Р | 2 | 1 | 1 | 0.0 | 0.0 | 0 | 0 | 0 | 0 | 0 | 0 | 0 | 0 | 0 | 0 | 0 | 0 | 0 | 0 (|) (|) | 0 | 0 | 0 | L | 10-15 |
| 10/01 | Chiefs | Р | 1 | 0 | 1 | 0.0 | 0.0 | 0 | 0 | 0 | 0 | 0 | 0 | 0 | 0 | 0 | 0 | 0 | 0 | 0 | 0 (|) (|) | 0 | 0 | 0 | L | 20-23 |
| 10/08 | at Broncos | Р | 2 | 1 | 1 | 0.0 | 0.0 | 1 | 0 | 0 | 0 | 0 | 0 | 0 | 0 | 0 | 0 | 0 | 0 | 0 | 0 (|) (|) | 0 | 0 | 0 | W | 31-21 |
| 10/15 | Eagles | Р | 1 | 1 | 0 | 0.0 | 0.0 | 1 | 7 | 0 | 0 | 0 | 0 | 0 | 0 | 0 | 0 | 0 | 0 | 1 | 1 (|) (|) | 0 | 0 | 0 | W | 20-14 |
| 10/29 | at Giants | Р | 0 | 0 | 0 | 0.0 | 0.0 | 0 | 0 | 0 | 0 | 0 | 0 | 0 | 0 | 0 | 0 | 0 | 0 | 2 | 0 2 | 2 (|) | 0 | 0 | 0 | W | 13-10+ |
| 11/06 | Chargers | Р | 0 | 0 | 0 | 0.0 | 0.0 | 0 | 0 | 0 | 0 | 0 | 0 | 0 | 0 | 0 | 0 | 0 | 0 | 1 | 1 (|) (|) | 0 | 0 | 0 | L | 6-27 |
| 11/12 | at Raiders | S | 5 | 3 | 2 | 0.0 | 0.0 | 0 | 0 | 0 | 0 | 0 | 0 | 0 | 1 | 1 | 0 | 0 | 0 | 2 | 2 (|) (|) | 0 | 0 | 0 | L | 12-16 |
| 11/19 | at Bills | Р | 1 | 0 | 1 | 0.0 | 0.0 | 0 | 0 | 0 | 0 | 0 | 0 | 0 | 0 | 0 | 0 | 0 | 0 | 0 | 0 (|) (|) | 0 | 0 | 0 | L | 6-32 |
| 11/24 | Dolphins | Р | 0 | 0 | 0 | 0.0 | 0.0 | 0 | 0 | 0 | 0 | 0 | 0 | 0 | 0 | 0 | 0 | 0 | 0 | 0 | 0 (|) (|) | 0 | 0 | 0 | L | 13-34 |
| 12/03 | Falcons | S | 2 | 1 | 1 | 0.0 | 0.0 | 0 | 0 | 0 | 0 | 0 | 0 | 0 | 0 | 0 | 0 | 0 | 0 | 0 | 0 (|) (|) | 0 | 0 | 0 | L | 8-13 |
| 12/10 | Texans | Р | 1 | 0 | 1 | 0.0 | 0.0 | 0 | 0 | 0 | 0 | 0 | 0 | 0 | 0 | 0 | 0 | 0 | 0 | 0 | 0 (|) (|) | 0 | 0 | 0 | W | 30-6 |
| 12/17 | at Dolphins | Р | 3 | 3 | 0 | 0.0 | 0.0 | 0 | 0 | 0 | 0 | 0 | 0 | 0 | 0 | 0 | 0 | 0 | 0 | 0 | 0 (|) (|) | 0 | 0 | 0 | L | 0-30 |
| 12/24 | Commanders | Р | 0 | 0 | 0 | 0.0 | 0.0 | 0 | 0 | 0 | 0 | 0 | 0 | 0 | 0 | 0 | 0 | 0 | 0 | 1 | 1 (|) (|) | 0 | 0 | 0 | W | 30-28 |
| 12/28 | at Browns | Р | 3 | 3 | 0 | 0.0 | 0.0 | 0 | 0 | 0 | 0 | 0 | 0 | 0 | 0 | 0 | 0 | 0 | 0 | 0 | 0 (|) (|) | 0 | 0 | 0 | L | 20-37 |
| 01/07 | at Patriots | S | 5 | 2 | 3 | 0.0 | 0.0 | 1 | 2 | 0 | 0 | 0 | 0 | 0 | 0 | 0 | 0 | 0 | 0 | 3 | 2 | 1 (|) | 0 | 0 | 0 | W | 17-3 |
| 2023 TO | TALS | 17-3 | 35 | 20 | 15 | 0.0 | 0.0 | 3 | 9 | 0 | 0 | 0 | 0 | 0 | 1 | 1 | 0 | 0 | 0 | 11 | 8 | } (| | 0 | 0 | 0 | 7-10 | |

^{+ -} Overtime





TAKEOFF

- » Fourth-year offensive lineman who entered the NFL in 2020 as a fourth-round selection (LV).
- In 52 games (38 starts) with LV (2020-21) and BLT (2022-23), has played at primarily left guard, taking snaps at right guard as well.
- Has appeared in three postseason games (all starts).



FLIGHT PATH

2023 • BLT • GP|GS|DNP|IA: 17|17|0|0 • 2|2

Appeared in every game (all starts) at left guard • Appeared and started in two playoff games at left guard • Allowed just one sack in 1,118 snaps.

2022 • BLT • 11|2|0|1

Appeared in 11 games (two starts) at left and right guard.

2021 • LV • 17|17|0|0 • 1|1

Appeared in every game (all starts) at left guard • Started in one playoff game at left guard.

2020 • LV • 7|2|2|7

Appeared in seven games (two starts) at left and right guard.

| | | | J0 | HN SIMPSON'S NFL REGULAR SEASON STATISTICS |
|--------|---------|----|----|--|
| DATE | TEAM | GP | GS | |
| 2020 | Raiders | 7 | 2 | |
| 2021 | Raiders | 17 | 17 | |
| 2022 | Raiders | 11 | 2 | |
| 2022 | Ravens | 0 | 0 | |
| 2022 | TOTAL | 11 | 2 | |
| 2023 | Ravens | 17 | 17 | |
| NFL TO | TALS | 52 | 38 | |

| | | | | JOHN SIMPSON'S NFL POSTSEASON STATISTICS |
|--------|---------|----|----|--|
| DATE | TEAM | GP | GS | |
| 2021 | Raiders | 1 | 1 | |
| 2022 | Ravens | 0 | 0 | |
| 2023 | Ravens | 2 | 2 | |
| NFL TO | TALS | 3 | 3 | |



1315

TAKEOFF

» Rookie linebacker who signed with the Jets as an undrafted free agent (2024).

BEFORE THE NFL

- Played in 51 games (34 starts) over six seasons spanning four years at Washington (2018-21) and two at Cal (2022-23), compiling 300 tackles, 16 tackles for loss, 4.5 sacks, two interceptions, six passes defensed, four forced fumbles, and three fumble recoveries. Recorded five tackles and one pass defensed at the Reese's Senior Bowl for the American squad.
- Started the first 18 games with Cal prior to a season-ending injury, where he recorded 152 tackles, 9.0 tackles for loss, 4.5 sacks, one receptions, six passes defensed, two forced fumbles, and one fumble recovery.
 With Washington from 2018-21, he accumulated 147 tackles (94 solo), one interception, two passes defensed, two forced fumbles, and
- three fumble recoveries.

| | | J/ | ACKSO | N SI | RMC | ON'S | COLI | LEG | E DE | FENS | SIVE | ST/ | ATIS | TIC | S | | | | | | | | | | | |
|--------|------------|----|--------|------|-----|------|------|-----|------|------|------|------|------|-----|----|----|------|-----|-----|----|---|----|----|----|-----|----|
| | | | | | | TAC | KLES | | | | IN | TERC | EPTI | ONS | | | 0. F | UME | } | | | ST | | | MIS | SC |
| DATE | TEAM | GP | GS T | S | A | TFL | YDS | SK | YDS | QBH | ИО | YDS | LG | TD | PD | FF | FR | TD | YDS | TK | S | Α | FF | FR | S | Α |
| 2018 | Washington | 4 | 0 1 | 1 | 0 | 0.0 | 0.0 | 0.0 | 0.0 | 0 | 0 | 0 | 0 | 0 | 0 | 1 | 0 | 0 | 0 | 0 | 0 | 0 | 0 | 0 | 0 | 0 |
| 2019 | Washington | 13 | 0 28 | 17 | 11 | 2.0 | 2.0 | 0.0 | 0.0 | 0 | 0 | 0 | 0 | 0 | 0 | 0 | 1 | 0 | 54 | 0 | 0 | 0 | 0 | 0 | 0 | 0 |
| 2020 | Washington | 4 | 4 27 | 17 | 10 | 1.5 | 2.0 | 0.0 | 0.0 | 0 | 0 | 0 | 0 | 0 | 0 | 0 | 1 | 0 | 0 | 0 | 0 | 0 | 0 | 0 | 0 | 0 |
| 2021 | Washington | 12 | 12 92 | 60 | 32 | 4.0 | 6.0 | 0.0 | 0.0 | 0 | 1 | 20 | 20 | 0 | 1 | 1 | 0 | 0 | 0 | 0 | 0 | 0 | 0 | 0 | 0 | 0 |
| 2022 | California | 12 | 12 104 | 49 | 55 | 6.0 | 18.0 | 3.5 | 12.0 | 0 | 1 | 1 | 1 | 0 | 4 | 1 | 0 | 2 | 37 | 0 | 0 | 0 | 0 | 0 | 0 | 0 |
| 2023 | California | 13 | 6 48 | 27 | 21 | 2.5 | 12.0 | 1.0 | 10.0 | 1 | 0 | 0 | 0 | 0 | 1 | 1 | 1 | 0 | 0 | 0 | 0 | 0 | 0 | 0 | 0 | 0 |
| TOTALS | | 58 | 34 300 | 171 | 129 | 16.0 | 40.0 | 4.5 | 22.0 | 1 | 2 | 21 | 20 | 0 | 6 | 4 | 3 | 2 | 91 | 0 | 0 | 0 | 0 | Ō | 0 | Ó |



TAKEOFF

- » Fifth-year defensive lineman who entered the League as a sixth-round selection by LAR (2017).
- Signed to the New York Jets practice squad during the 2020 season (Week Six).

 Appeared in 34 career games (four starts) with LAR (2017-19) and the Jets (2020-present), has registered 24 tackles, one quarterback hit, 11 QB pressures, and one pass defensed Has spent time on the practice squad with CLV (2020) and the Jets (2020-22).
- » Appeared in one postseason game with LAR (2017) but did not record any stats.

1515

FLIGHT PATH

2023 • Jets • GP|GS|DNP|IA: 4|0|0|0

Appeared in four games.

2022 • Jets • GP|GS|DNP|IA: 3|0|0|0

Spent the season on the practice squad • Appeared in three games after being elevated • Registered five tackles.

2021 • Jets

Spent the season on the practice squad.

2020 • CLV, Jets • 3|0|0|0

Began the season on the CLV practice squad • Joined the Jets practice squad before he signed to the active roster prior to the season finale • Appeared in three games, registering three tackles.

2019 • LAR • 13|0|0|3

Appeared in 13 games • Registered seven tackles and two quarterback pressures.

2018 • LAR • 2|0|0|14

Limited to two games and inactive for 14 during the regular season • Inactive for all three postseason contests.

2017 • LAR • 16|4|0|0 • 1|0

Appeared in all 16 games (four starts) • Registered single-season bests with 14 tackles, one pass defensed, one quarterback hit, and nine QB pressures • Made his postseason debut but did not record any stats.

| | | | TANZE | L S | MA | ₹ Τ ′{ | SNF | L RE | GUL | AR S | SEAS | ON | DEFE | NSI | VE | STA | TIS | TIC | <u>S</u> | | | | | | | | |
|--------|-------|-----|-------|-----|----|---------------|-----|-------|-----|------|------|----|-------|-----|----|-----|-----|-----|----------|-----|----|---|----|----|-----|-----|---|
| DATE | TEAM | 0.0 | 00 | TI | | | | CKLES | | VDO | ORU | | NTERC | | | | | | JMB | | TI | | ST | | ED. | MIS | C |
| DATE | TEAM | GP | GS | TK | S | A | TFL | YDS | SK | YDS | QBH | ИО | YDS | LG | TD | PD | FF | FR | TD | YDS | IK | S | | FF | FR | S | A |
| 2017 | Rams | 16 | 4 | 14 | 9 | 5 | 0 | 0 | 0.0 | 0.0 | 1 | 0 | 0 | U | U | - 1 | U | 0 | 0 | 0 | 0 | 0 | U | 0 | 0 | 0 | U |
| 2018 | Rams | 2 | 0 | 0 | 0 | 0 | 0 | 0 | 0.0 | 0.0 | 0 | 0 | 0 | 0 | 0 | 0 | 0 | 0 | 0 | 0 | 0 | 0 | 0 | 0 | 0 | 0 | 0 |
| 2019 | Rams | 13 | 0 | 7 | 2 | 5 | 0 | 0 | 0.0 | 0.0 | 0 | 0 | 0 | 0 | 0 | 0 | 0 | 0 | 0 | 0 | 0 | 0 | 0 | 0 | 0 | 0 | 0 |
| 2020 | Bills | 0 | 0 | 0 | 0 | 0 | 0 | 0 | 0.0 | 0.0 | 0 | 0 | 0 | 0 | 0 | 0 | 0 | 0 | 0 | 0 | 0 | 0 | 0 | 0 | 0 | 0 | 0 |
| 2021 | Jets | 0 | 0 | 0 | 0 | 0 | 0 | 0 | 0.0 | 0.0 | 0 | 0 | 0 | 0 | 0 | 0 | 0 | 0 | 0 | 0 | 0 | 0 | 0 | 0 | 0 | 0 | 0 |
| 2022 | Jets | 3 | 0 | 5 | 2 | 3 | 0 | 0 | 0.0 | 0.0 | 0 | 0 | 0 | 0 | 0 | 0 | 0 | 0 | 0 | 0 | 0 | 0 | 0 | 0 | 0 | 0 | 0 |
| 2023 | Jets | 4 | 0 | 2 | 1 | 1 | 0 | 0 | 0.0 | 0.0 | 0 | 0 | 0 | 0 | 0 | 0 | 0 | 0 | 0 | 0 | 0 | 0 | 0 | 0 | 0 | 0 | 0 |
| NFL TO | TALS | 38 | 4 | 28 | 14 | 14 | 0 | 0 | 0.0 | 0.0 | 1 | 0 | 0 | 0 | 0 | 1 | 0 | 0 | 0 | 0 | 0 | 0 | 0 | 0 | 0 | 0 | 0 |

2023 GAME-BY-GAME REGULAR-SEASON STATISTICS (JETS)

| | | | | 21 | <i>J</i> | | | | | LIL | | | | | | | | | | JUL | וטו | | | | | | | | |
|---------|-------------|-----|----|----|----------|-----|-------|-----|-----|-----|---|-----|------|------|-----|-----|----|-------|-----|-----|-----|---|----|----|----|-----|---|------|--------|
| | | | | | | T | ACKLI | ES | | | | NI | ERCE | PTIC | ONS | | | 0. Fl | UMB | | | | ST | | | MIS | C | | |
| DATE | OPPONENT | P/S | TK | S | Α | SK | YDS | TFL | YDS | QBH | N | ٥ ١ | YDS | LG ' | TD | PD | FF | FR | TD | YDS | TK | S | Α | FF | FR | S | Α | W/L | SCORE |
| 09/17 | at Cowboys | | | | | | | | | | | | DID | NOT | PLA | Υ | | | | | | | | | | | | L | 10-30 |
| 09/24 | Patriots | | | | | | | | | | | | DID | NOT | PLA | ١Y | | | | | | | | | | | | L | 10-15 |
| 10/01 | Chiefs | | | | | | | | | | | | DID | NOT | PLA | ŀΥ | | | | | | | | | | | | L | 20-23 |
| 10/08 | at Broncos | | | | | | | | | | | | DID | NOT | PLA | ŀΥ | | | | | | | | | | | | W | 31-21 |
| 10/15 | Eagles | | | | | | | | | | | | DID | NOT | PLA | ŀΥ | | | | | | | | | | | | W | 20-14 |
| 10/29 | at Giants | | | | | | | | | | | | PRAC | TICE | SQL | JAD | | | | | | | | | | | | W | 13-10+ |
| 11/06 | Chargers | Р | 0 | 0 | 0 | 0.0 | 0.0 | 0 | 0 | 0 | | 0 | 0 | 0 | 0 | 0 | 0 | 0 | 0 | 0 | 0 | 0 | 0 | 0 | 0 | 0 | 0 | L | 6-27 |
| 11/12 | at Raiders | Р | 1 | 1 | 0 | 0.0 | 0.0 | 0 | 0 | 0 | | 0 | 0 | 0 | 0 | 0 | 0 | 0 | 0 | 0 | 0 | 0 | 0 | 0 | 0 | 0 | 0 | L | 12-16 |
| 11/19 | at Bills | Р | 0 | 0 | 0 | 0.0 | 0.0 | 0 | 0 | 0 | | 0 | 0 | 0 | 0 | 0 | 0 | 0 | 0 | 0 | 0 | 0 | 0 | 0 | 0 | 0 | 0 | L | 6-32 |
| 11/24 | Dolphins | Р | 1 | 0 | 1 | 0.0 | 0.0 | 0 | 0 | 0 | | 0 | 0 | 0 | 0 | 0 | 0 | 0 | 0 | 0 | 0 | 0 | 0 | 0 | 0 | 0 | 0 | L | 13-34 |
| 12/03 | Falcons | | | | | | | | | | | | DID | NOT | PLA | ١Y | | | | | | | | | · | | | L | 8-13 |
| 12/10 | Texans | | | | | | | | | | | | DID | NOT | PLA | ŀΥ | | | | | | | | | | | | W | 30-6 |
| 12/17 | at Dolphins | | | | | | | | | | | | DID | NOT | PLA | ŀΥ | | | | | | | | | | | | L | 0-30 |
| 12/24 | Commanders | | | | | | | | | | | | DID | NOT | PLA | ŀΥ | | | | | | | | | | | | W | 30-28 |
| 12/28 | at Browns | | | | | | | | | | | | DID | NOT | PLA | ١Y | | | | | | | | | | | | L | 20-37 |
| 01/07 | at Patriots | | | | | | | | | | | | DID | NOT | PLA | ŀΥ | | | | | | | | | | | | W | 17-3 |
| 2023 TO | TALS | 4-0 | 2 | 1 | 1 | 0.0 | 0.0 | 0 | 0 | 0 | | 0 | 0 | 0 | 0 | 0 | 0 | 0 | 0 | 0 | 0 | 0 | 0 | 0 | 0 | 0 | 0 | 6-10 | |

^{+ -} Overtime



ETS

- TAKEOFF
- » 13th-year offensive lineman who entered the League as a first-round selection (9th overall) by DAL (2011).
- Signed with the Jets as a free agent during the 2024 offseason.
- » H\u00e1s appeared in 161 games (all starts) for DAL, primarily at left tackle, earning First Team All-Pro honors twice and eight Pro Bowl selections (2013-19, 2021).
- » Pronounciàtion: TIÉ-rin

IETS.

FLIGHT PATH

2023 • DAL • GP|GS|DNP|IA: 13|13|1|3 • 1|1

Appeared in 13 games (all starts) at left tackle • Appeared and started in one playoff game • Allowed just one sack in 847 snaps played • Named to his third AP Second Team All-Pro team.

2022 • DAL • 4|4|0|0 • 2|2

Started the season on injured reserve • Appeared in the final four games of the season (all starts) at right tackle • Appeared and started in two playoff games.

2021 • DAL • 11|11|0|5 • 1|1

Appeared in 11 games (all starts) at left tackle • Appeared and started at left tackle in one playoff game.

2020 • DAL • 2|2|0|2

Appeared in two games (both starts) at left tackle before being placed on injured reserve prior to Week Five.

2019 • DAL • 13|13|1|2 • 2|2

Appeared in 13 games (all starts) at left tackle • Started in two playoff games at left tackle • Allowed just one sack all season.

2018 • DAL • 13|13|3|0 • 2|2

Appeared in 13 games (all starts) at left tackle • Appeared and started in two playoff games • Did not allow a single sack all season.

2017 • DAL • 13|13|2|0

Appeared in 13 games (all starts) at left tackle • Named to his fifth consecutive Pro Bowl.

2016 • DAL • 13|13|3|0 • 1|1

Appeared in 13 games (all starts) at left tackle • Started in one playoff game • Selected to his second AP First Team All-Pro team and his fourth consecutive Pro Bowl.

2015 • DAL • 16|16|0|0

Appeared in every game (all starts) at left tackle • Named to his second AP Second Team All-Pro team and his third consecutive Pro Bowl.

2014 • DAL • 16|16|0|0 • 2|2

Appeared in every game (all starts) at left tackle • Started in two playoff games • Named to his first AP First Team All-Pro team and second straight Pro Bowl.

2013 • DAL • 16|16|0|0

Appeared in every game (all starts) at left tackle • AP Second Team All-Pro • Named to his first Pro Bowl.

2012 • DAL • 15|15|1|0

Appeared in 15 games (all starts) at left tackle.

2011 • DAL • 16|16|0|0

Appeared in every game (all starts) at right tackle • Named to the PFWA All-Rookie team.

| | | | T' | YRON SMITH'S NFL REGULAR SEASON STATISTICS |
|--------|---------|-----|-----|--|
| DATE | TEAM | GP | GS | |
| 2011 | Cowboys | 16 | 16 | |
| 2012 | Cowboys | 15 | 15 | |
| 2013 | Cowboys | 16 | 16 | |
| 2014 | Cowboys | 16 | 16 | |
| 2015 | Cowboys | 16 | 16 | |
| 2016 | Cowboys | 13 | 13 | |
| 2017 | Cowboys | 13 | 13 | |
| 2018 | Cowboys | 13 | 13 | |
| 2019 | Cowboys | 13 | 13 | |
| 2020 | Cowboys | 2 | 2 | |
| 2021 | Cowboys | 11 | 11 | |
| 2022 | Cowboys | 4 | 4 | |
| 2023 | Cowboys | 13 | 13 | |
| NFL TO | TALS | 161 | 161 | |

| | | | | TYRON SMITH'S NFL POSTSEASON STATISTICS |
|--------|---------|----|----|---|
| DATE | TEAM | GP | GS | |
| 2014 | Cowboys | 2 | 2 | |
| 2016 | Cowboys | 1 | 1 | |
| 2018 | Cowboys | 2 | 2 | |
| 2021 | Cowboys | 1 | 1 | |
| 2022 | Cowboys | 2 | 2 | |
| 2023 | Cowboys | 1 | 1 | |
| NFL TO | TALS | 9 | 9 | |



TAKEOFF

TAKEOFF

Nookie cornerback who was selected by the New York Jets in the fifth round of the 2024 NFL Draft.

BEFORE THE NFL

- BEFORE THE NFL
 In 16 Canadian Football League games with the Toronto Argonauts (2023), has registered 53 tackles, five interceptions, and added three tackles on special teams.

 Believed to be the first CFL player drafted by an NFL team without college experience.



TAKEOFF

- Third-year linebacker who entered the NFL as a third-round selection by MIN (2021).
 Signed to the New York Jets practice squad prior to the start of the 2022 season.
 In 24 career games with MIN (2021) and the Jets (2022-present), has registered eight tackles on special teams Has spent time on the practice squad with the Jets (2022).
- » Pronounced sir-ROT

FLIGHT PATH

2023 • Jets • GP|GS|DNP|IA: 14|0|0|2

Appeared in 14 games, primarily on special teams • Recorded seven special teams tackles and one tackle on defense.


2022 • Jets • 1|0|0|0

Spent the season on the practice squad • Appeared in one game after being elevated • Registered a special teams tackle.

2021 • MIN • 9|0|0|8

Appeared in nine games on special teams.

| | | C | HAZZ | SUF | RRA | TT'S | NFL F | REGI | ULAR | SEA | SON | I DE | ENS | SIVE | ST | ΑT | STI | CS | | | | | | | | |
|--------------|---------|----|------|-----|-----|------|--------|------|------|-----|-----|-------|-----|------|----|----|------|-----|---|-----|---|----|----|----|-----|----|
| | | | | | | | TACKLE | S | | | | NTERO | Нен | ONS | | | 0. F | UMB | | | | ST | | | MIS | C. |
| DATE | TEAM | GP | GS | TK | S | A TF | | SK | YDS | QBH | NO | YDS | LG | TD | PD | FF | FR | TD | | TK | S | A | FF | FR | S | Α |
| 2021 2022 | Vikings | 9 | 0 | 0 | 0 | 0 (| 0 | 0.0 | 0.0 | 0 | 0 | 0 | 0 | 0 | 0 | 0 | 0 | 0 | 0 | 0 | 0 | 0 | 0 | 0 | 0 | 0 |
| 2022 | Vikings | 0 | 0 | 0 | 0 | 0 | 0 0 | 0.0 | 0.0 | 0 | 0 | 0 | 0 | 0 | 0 | 0 | 0 | 0 | 0 | 0 | 0 | 0 | 0 | 0 | 0 | 0 |
| 2022 | Jets | 1 | 0 | 0 | 0 | 0 (| 0 0 | 0.0 | 0.0 | 0 | 0 | 0 | 0 | 0 | 0 | 0 | 0 | 0 | 0 | 1 | 1 | 0 | 0 | 0 | 0 | 0 |
| 2022 | TOTAL | 1 | 0 | 0 | 0 | 0 | 0 | 0.0 | 0.0 | 0 | 0 | 0 | 0 | 0 | 0 | 0 | 0 | 0 | 0 | - 1 | 1 | 0 | 0 | 0 | 0 | 0 |
| 2023 | Jets | 14 | 0 | - 1 | 0 | 1 (| 0 0 | 0.0 | 0.0 | 0 | 0 | 0 | 0 | 0 | 0 | 0 | 0 | 0 | 0 | 7 | 6 | 1 | 0 | 0 | 0 | 0 |
| NFL TO | TALS | 24 | 0 | 1 | 0 | 1 | 0 | 0.0 | 0.0 | 0 | 0 | 0 | 0 | 0 | 0 | 0 | 0 | 0 | 0 | 8 | 7 | 1 | 0 | 0 | 0 | 0 |
| | | | | | | | | | | | | | | | | | | | | | | | | | | |



TAKEOFF

- Third-year wide receiver entered the NFL as an undrafted free agent with TB (2019).
- Signed to the New York Jets practice squad in Week 17 of the 2022 season.
- In 25 career games (one start) for GB (2020-21), has totaled 80 yards and a touchdown on seven receptions Averaged 18.9 yards on 14 kickoff returns and added five special teams tackles • Has spent time on the practice squad with GB (2019) and the Jets (2022).

 3 Has appeared in two postseason games, both with GB (2020), and has averaged 21.5 yards on two kickoff returns.



FLIGHT PATH

2023 • Jets • GP|GS|DNP|IA: 3|0|0|0

Appeared in three games, recording two catches for 13 yards.

2022 • GB, Jets

After starting the season on injured reserve with GB, was waived before signing to the Jets practice squad in Week 17 for the final two weeks.

2021 • GB • 10|0|0|2

Appeared in 10 games, missing the final three weeks and the postseason on injured reserve • Totaled 14 yards on two

receptions • Averaged 19.4 yards on five kickoff returns • Added two special teams tackles.

2020 • GB • 15|1|0|1 • 2|0


Appeared in 15 games, including his first-career start • Totaled 66 yards and a touchdown on five receptions . Averaged 18.6 yards on nine kickoff returns • Added three special teams tackles • Made his postseason debut as he appeared in both postseason contests and averaged 21.5 yards on two kickoff returns.

Signed to the practice squad for the entire season.

OF NOTE

SAVE FERRIS: Led Ferris State in receptions, yards and touchdowns from 2016-17 with 61 receptions for 906 yards and six touchdowns (2017) despite an injury and 47 catches for 1,017 yards and five TDs (2016).

MALIK TAYLOR'S NFL REGULAR SEASON RUSHING/RECEIVING STATISTICS RECEIVING DATE TEAM NO. AVG. LG AVG. GP GS YDS. TD NO. YDS LG TD **Packers** 2019 0 0 0 0 0.0 0 0 0 0 0.0 0 0 2020 **Packers** 15 5 66 13.2 26 1 9 9.0 9 0 2021 **Packers** 10 0 2 0 0 0 0 0 14 7.0 7 0.0 2023 0 6.5 0 Jets 3 13 0 0 0.0 0 0 **NFL TOTALS** 28 93 10.3 26 0



TAKEOFF

- 13th-year quarterback who was originally selected by the Baltimore Ravens in the sixth round (180th overall) of the 2011 NFL Draft.
- Signed with the New York Jets as a free agent during the 2024 offseason.
- In 92 career games (58 starts) with BLT (2011-14), BUF (2015-17), CLV (2018), LAC (2019-20), HST (2021), and NYG (2022-23), has completed 61.7% of his passes for 12,135 yards, 65 touchdowns, and 29 interceptions for an 88.3 rating Added 2,268 yards and 19 touchdowns on 404 carries.
- Has appeared and started in one postseason game, throwing for 134 yards and an interception, while adding 27 yards on the feet.

14/17

FLIGHT PATH

2023 • NYG • GP|GS|DNP|IA: 11|5|0|4

Appeared in 11 games (five starts) • Completed 64.4% of his passes for 1,341 yards, five touchdowns, and three interceptions for an 89.1 passer rating • Added 197 rushing yards on 38 rushes.

2022 • NYG • 3|0|13|1

Appeared in three games • Threw for 58 yards, one touchdown, and one interception • Added 70 yards on five rushes.

2021 • HST • 6|6|5|0

Appeared in six games (all starts) • Completed 60.7% of his passes for 966 yards, five touchdowns, and five interceptions for a 76.7 rating • Rushed for 151 yards and three touchdowns on 19 carries, converting on 71.4% of his third down rushes.

2020 • LAC • 2|1|9|5

Appeared in two games (one start), recording 208 yards ● Added seven yards on the feet.

2019 • LAC • 8|0|8|0

Appeared in eight games, throwing for 33 yards and a touchdown, while rushing for seven yards.

2018 • CLV • 4|3|12|0

Appeared in four games (three starts) • Completed 49.4% of his passes for 473 yards, two touchdowns, and two interceptions • Ran for 125 yards and a touchdown on 16 rushes.

2017 • BUF • 16|15|1|0 • 1|1

Appeared in every game (15 starts) • Completed 61.3% of his passes for 2,933 yards, 14 touchdowns, and five interceptions, for an 85.5 passer rating • Ran for 427 yards and four touchdowns.

2016 • BUF • 15|15|1|0

Appeared in 15 games (all starts) • Completed 61.7% of his passes for 3,023 yards, 17 touchdowns, and six interceptions • Added a career-high 580 rushing yards and a career-high six touchdowns on 95 carries.

2015 • BUF • 14|14|0|2

Appeared in 14 games (all starts) • Completed 63.7% of his passes for a career-high 3,035 yards, a career-high 20 touchdowns, and six interceptions • Rushed for 568 yards and four touchdowns on a career-high 104 rushes.

2014 • BLT • 1|0|15|0

Appeared in one game, recording four rushes for -3 yards.

2013 • BLT • 3|0|13|0

Appeared in three games, recording two yards and one interception, in addition to 64 rushing yards on eight rushes.

2012 • BLT • 7|0|9|0

Appeared in seven games, recording 179 yards and one interception, while rushing for 73 yards and one touchdown.

2011 • BLT • 3|0|13|0

Appeared in three games, recording one pass for 18 yards, while adding two rushing yards on one carry.

| | | | | | ILGUL | ar sea | 120N | A9 | SINU/ | UUS | IIINU | PIAI | 19116 | | | | | |
|---------|----------|------|-------|-------|-------|--------|-------|-----------|-------|-----|-------|-------|-------|-----|-------|------|----|----|
| | | | | | | | PASSI | NG | | | | | | | RUS | HING | | |
| DATE TE | EAM G | P GS | ATT. | CMP. | PCT. | YDS | AVG. | TD | INT. | LG | SK | LST | RATE | NO. | YDS. | AVG. | LG | TD |
| 2011 R | Ravens | 3 0 | 1 | 1 | 100.0 | 18 | 18.0 | 0 | 0 | 18 | 2 | 3 | 118.8 | 1 | 2 | 2.0 | 2 | 0 |
| 2012 R | Ravens | 7 0 | 29 | 17 | 58.6 | 179 | 6.2 | 0 | 1 | 25 | 3 | 30 | 62.3 | 14 | 73 | 5.2 | 28 | 1 |
| 2013 R | Ravens | 3 0 | 5 | 1 | 20.0 | 2 | 0.4 | 0 | 1 | 2 | 0 | 0 | 0.0 | 8 | 64 | 8.0 | 25 | 0 |
| 2014 R | Ravens | 1 0 | 0 | 0 | 0.0 | 0 | 0.0 | 0 | 0 | 0 | 0 | 0 | 0.0 | 4 | -3 | -0.8 | 0 | 0 |
| 2015 B | ills 1 | 4 14 | 380 | 242 | 63.7 | 3,035 | 8.0 | 20 | 6 | 63 | 36 | 212 | 99.4 | 104 | 568 | 5.5 | 31 | 4 |
| 2016 B | ills 1 | 5 15 | 436 | 269 | 61.7 | 3,023 | 6.9 | 17 | 6 | 84t | 42 | 192 | 89.7 | 95 | 580 | 6.1 | 49 | 6 |
| 2017 B | ills 1 | 5 14 | 420 | 263 | 62.6 | 2,799 | 6.7 | 14 | 4 | 47 | 46 | 256 | 89.2 | 84 | 427 | 5.1 | 32 | 4 |
| 2018 B | Browns | 4 3 | 85 | 42 | 49.4 | 473 | 5.6 | 2 | 2 | 47t | 13 | 81 | 64.5 | 16 | 125 | 7.8 | 24 | 1 |
| 2019 C | Chargers | 8 0 | 6 | 4 | 66.7 | 33 | 5.5 | 1 | 0 | 14t | 0 | 0 | 120.1 | 10 | 7 | 0.7 | 9 | 0 |
| 2020 C | Chargers | 2 1 | 30 | 16 | 53.3 | 208 | 6.9 | 0 | 0 | 37 | 2 | 1 | 75.4 | 6 | 7 | 1.2 | 4 | 0 |
| | | 6 6 | 150 | 91 | 60.7 | 966 | 6.4 | 5 | 5 | 52 | 13 | 119 | 76.7 | 19 | 151 | 7.9 | 30 | 3 |
| 2022 G | iants | 3 0 | 8 | 6 | 75.0 | 58 | 7.3 | 1 | 1 | 19t | 3 | 18 | 94.8 | 5 | 70 | 14.0 | 32 | 0 |
| 2023 G | Giants 1 | 1 5 | 180 | 116 | 64.4 | 1,341 | 7.5 | 5 | 3 | 80t | 17 | 94 | 89.1 | 38 | 197 | 5.2 | 31 | 0 |
| TOTALS | 9 | 2 58 | 1,730 | 1,068 | 61.7 | 12,135 | 7.0 | 65 | 29 | 84T | 177 | 1,006 | 88.3 | 404 | 2,268 | 5.6 | 49 | 19 |

| | | | YROD T | AYLO | R'S NF | L POS | TSEA | SON P | ASSI | NG/R | USH | ING S | STATI | STICS | | | | | |
|--------|---|---|--------|------|--------|-------|------|-------|------|------|-----|-------|-------|-------|---|------|-------|----|----|
| | | | | | | | | PASS | NG | | | | | | | RUS | SHING | | |
| DATE | TEAM GP GS ATT. CMP. PCT. YDS AVG. TD INT. LG SK LST R Ravens 0 | | | | | | | | | | | | | | | YDS. | AVG. | LG | TD |
| 2011 | Ravens | 0 | 0 | 0 | 0 | 0.0 | 0 | 0.0 | 0 | 0 | 0 | 0 | 0 | 0.0 | 0 | 0 | 0.0 | 0 | 0 |
| 2012 | Ravens | 0 | 0 | 0 | 0 | 0.0 | 0 | 0.0 | 0 | 0 | 0 | 0 | 0 | 0.0 | 0 | 0 | 0.0 | 0 | 0 |
| 2014 | Ravens | 0 | 0 | 0 | 0 | 0.0 | 0 | 0.0 | 0 | 0 | 0 | 0 | 0 | 0.0 | 0 | 0 | 0.0 | 0 | 0 |
| 2017 | Bills | 1 | 1 | 37 | 17 | 45.9 | 134 | 3.6 | 0 | 1 | 16 | 2 | 15 | 44.2 | 7 | 27 | 3.9 | 9 | 0 |
| 2022 | Giants | 0 | 0 | 0 | 0 | 0.0 | 0 | 0.0 | 0 | 0 | 0 | 0 | 0 | 0.0 | 0 | 0 | 0.0 | 0 | 0 |
| TOTALS | | 1 | 1 | 37 | 17 | 45.9 | 134 | 3.6 | 0 | 1 | 16 | 2 | 15 | 44.2 | 7 | 27 | 3.9 | 9 | 0 |

300-YARD PASSING GAMES (2): REGULAR SEASON

| DATE | TEAM | NO. | YDS. | AVG. | LG | TD |
|----------|----------|-----|------|------|-----|----|
| 12/24/16 | DOLPHINS | 26 | 329 | 12.7 | 53 | 3 |
| 12/31/23 | RAMS | 27 | 319 | 11.8 | 80t | 1 |

2023 GAME-BY-GAME REGULAR-SEASON STATISTICS (GIANTS)

| | | | LUL | .o un | **** D I | UAIIIL | IILG | OLAH | OLA | COIL | UIA | | (airii | , | | | | | |
|---------|---------------|------|-----|-------|----------|--------|------|---------|-------|--------|--------|-------|---------|-----|--------|----|----|------|--------|
| | | | | | | | PA | SSING | | | | | | | RUSHII | NG | | | |
| DATE | OPPONENT | P/S | ATT | CMP | YDS | PCT | Y/A | Y/C | TD | INT | LG | SK/YD | RATE | ATT | YDS | LG | TD | W/L | SCORE |
| 09/10 | Cowboys | Р | 2 | 2 | 6 | 100.0 | 3.0 | 3.0 | 0 | 0 | 9 | 0/0 | 79.2 | 0 | 0 | 0 | 0 | L | 0-40 |
| 09/17 | at Cardinals | | | | | | | DID NOT | ΓPLA | Y (NON | I-INJU | IRY) | | | | | | W | 31-28 |
| 09/21 | at 49ers | Р | 1 | 0 | 0 | 0.0 | 0.0 | 0.0 | 0 | 0 | 0 | 0/0 | 39.6 | 1 | 2 | 2 | 0 | L | 12-30 |
| 10/02 | Seahawks | Р | 0 | 0 | 0 | 0.0 | 0.0 | 0.0 | 0 | 0 | 0 | 0/0 | 0.0 | 0 | 0 | 0 | 0 | L | 3-24 |
| 10/08 | at Dolphins | Р | 12 | 9 | 86 | 75.0 | 7.2 | 9.6 | 0 | 0 | 20 | 1/3 | 94.4 | 3 | 14 | 9 | 0 | L | 16-31 |
| 10/15 | at Bills | S | 36 | 24 | 200 | 66.7 | 5.6 | 8.3 | 0 | 0 | 31 | 3/15 | 80.8 | 5 | 24 | 7 | 0 | L | 9-14 |
| 10/22 | Commanders | S | 29 | 18 | 279 | 62.1 | 9.6 | 15.5 | 2 | 0 | 42 | 4/29 | 116.9 | 8 | 25 | 20 | 0 | W | 14-7 |
| 10/29 | Jets | S | 7 | 4 | 8 | 57.1 | 1.1 | 2.0 | 0 | 0 | 4 | 2/7 | 62.2 | 5 | 33 | 17 | 0 | L | 10-13+ |
| 11/05 | at Raiders | | | | | | | IN | JUREI | RESE | RVE | | | | | | | L | 6-30 |
| 11/12 | at Cowboys | | | | | | | IN | JUREI | RESE | RVE | | | | | | | L | 17-49 |
| 11/19 | at Commanders | | | | | | | IN. | JURED | RESE | RVE | | | | | | | W | 31-19 |
| 11/26 | Patriots | | | | | | | IN. | JURED | RESE | RVE | | | | | | | W | 10-7 |
| 12/11 | Packers | | | | | | | DID NOT | Γ PLA | Y (NON | I-INJU | IRY) | | | | | | W | 24-22 |
| 12/17 | at Saints | Р | 4 | 2 | 13 | 50.0 | 3.3 | 6.5 | 0 | Ò | 8 | 0/0 | 57.3 | 0 | 0 | 0 | 0 | L | 6-24 |
| 12/25 | at Eagles | Р | 16 | 7 | 133 | 43.8 | 8.3 | 19.0 | 1 | 1 | 69t | 0/0 | 68.0 | 2 | 21 | 15 | 0 | L | 25-33 |
| 12/31 | Rams | S | 41 | 27 | 319 | 65.9 | 7.8 | 11.8 | 1 | 1 | 80t | 6/35 | 87.3 | 6 | 40 | 31 | 0 | L | 25-26 |
| 01/07 | Eagles | S | 32 | 23 | 297 | 71.9 | 9.3 | 12.9 | 1 | 1 | 46 | 1/5 | 98.0 | 8 | 38 | 14 | 0 | W | 27-10 |
| 2023 TO | DTALS | 11-5 | 180 | 116 | 1.341 | 64.4 | 7.5 | 11.6 | 5 | 3 | 80T | 17/94 | 89.1 | 38 | 197 | 31 | 0 | 6-11 | |

^{+ -} Overtime



1315

TAKEOFF

» Rookie defensive lineman who signed with the Jets as an undrafted free agent (2024).

BEFORE THE NFL

- Played three years at the University of Miami (2021-23) and appeared in 34 games, recording 64 tackles, 23.5 tackles for loss, and 6.0
- In 2023, as a junior at Miami, played and started all 10 games, totaling 19 tackles, 3.5 tackles for loss, and one sack.
 As a sophomore with the Hurricanes (2022), saw action in all 12 games (nine starts) and finished the year with 24 tackles, 10.5 tackles for loss, and three sacks Earned All-ACC Honorable Mention recognition.
 As a freshman (2021), played in nine games and finished with 21 tackles and tied for the team lead with 7.5 tackles for loss.

| | | LE | ONA | RD | TA | YLC |)R II | I'S C | OLI | LEGE | DEF | ENS | IVE | ST/ | ATIS | TIC | S | | | | | | | | | | |
|--------|------------|----|-----|----|----|------|-------|-------|-----|------|-----|-----|------|-----|------|-----|----|------|-------|-----|----|---|----|----|---|-----|---|
| | | | | | | | TAC | OKLES | } | | | IN | HERC | ΕPT | ONS | | | 0. F | JJMI: | } | | | SТ | | | MIS | C |
| DATE | TEAM | GP | GS | TK | S | Α | TFL | YDS | SK | YDS | QBH | NO | YDS | LG | TD | PD | FF | FR | TD | YDS | TK | S | Α | FF | | S | Α |
| 2021 | Miami (FL) | 9 | 0 | 21 | 7 | 14 | 9.5 | 19.0 | 2.0 | 6.0 | 0 | 0 | 0 | 0 | 0 | 1 | 0 | 0 | 0 | 0 | 0 | 0 | 0 | 0 | 0 | 0 | 0 |
| 2022 | Miami (FL) | 12 | 9 | 24 | 11 | 13 | 10.5 | 38.0 | 3.0 | 20.0 | 6 | 1 | 4 | 4 | 0 | 0 | 0 | 0 | 0 | 0 | 0 | 0 | 0 | 0 | 0 | 0 | 0 |
| 2023 | Miami (FL) | 13 | 10 | 19 | 7 | 12 | 3.5 | 11.0 | 1.0 | 6.0 | 1 | 0 | 0 | 0 | 0 | 0 | 0 | 0 | 0 | 0 | 0 | 0 | 0 | 0 | 0 | 0 | 0 |
| TOTALS | | 34 | 19 | 64 | 25 | 39 2 | 23.5 | 68.0 | 6.0 | 32.0 | 7 | 1 | 4 | 4 | 0 | 1 | 0 | 0 | 0 | 0 | 0 | 0 | 0 | 0 | 0 | 0 | 0 |



IETS

TAKEOFF

- » Eighth-year defensive tackle who was selected by SF in the first round (third overall) of the 2017 NFL Draft.
- » Signed with the New York Jets as an unrestricted free agent (2022).
- In 99 career games (30 starts) for SF (2017-20), LV (2021), and the Jets (2022-present), has registered 186 tackles, including 28 for loss, 15.0 sacks, 45 quarterback hits, 108 QB pressures, three passes defensed, two forced fumbles, and one fumble recovery.
- » Has appeared in four career postseason games with SF (2019) and LV (2021), and registered five tackles, two for loss, a sack, and two quarterback pressures.



FLIGHT PATH

2023 • Jets • GP|GS|DNP|IA: 17|0|0|0

Appeared in every game • Recorded 31 tackles, seven tackles for loss, a career high 5.0 sacks, six quarterback hits, one pass defensed, and 17 QB pressures.

2022 • Jets • 17|0|0|0

Appeared in 17 games as part of a defense that finished fourth in total defense, allowing 4.8 yards per play, the second-best total in the NFL, and as part of a pass rush that produced a 30.6% pressure rate, seventh-best in the League • Registered 26 tackles, two tackle for loss, 0.5 sacks, four quarterback hits, and eight QB pressures.

2021 • LV • 17|0|0|0

Appeared in all 17 regular season games • Registered 34 tackles as well as single-season bests in sacks (3.5), quarterback hits (12), passes defensed (two) and forced fumbles (two) • Appeared in one postseason game and registered one tackle.

2020 • SF • 2|2|0|0

Limited to two games, both starts, before being placed on injured reserve in Week Three • Registered two tackles.

2019 • SF • 16|3|0|0

Appeared in 16 games (three starts) • Registered 21 tackles, three for loss, 2.0 sacks, and six quarterback hits • Made his playoff debut as the team advanced to Super Bowl LIV • In the postseason, recorded four tackles and a sack.

2018 • SF • 16|13|0|0

Appeared in 16 games (13 starts) • Registered 31 tackles, three for loss, one sack, and six quarterback hits.

2017 • SF • 14|12|0|0

Appeared in 14 games (12 starts) • Registered a single-season high 41 tackles, including 10 tackles for loss • Added 3.0 sacks, 11 quarterback hits, and one fumble recovery.

OFF THE FIELD

THÉ DÉFENSIVE LINE: After the passing of his older sister, Ella, in January 2018, Thomas began dedicating his life to sharing Ella's story, working with nonprofit organizations to raise awareness and secure funds for mental health and suicide prevention work • He and his family – mother, Martha, and father, Chris – founded The Defensive Line (https://thedefensiveline.org/) to honor Ella and bring a message of hope and help to other at-risk young people with their stated mission, "To end the epidemic of youth suicide, especially for people of color, by transforming the way we communicate and connect about mental health."

"I just really want people to know, it's OK to not be OK, that all the feelings you're feeling throughout the day, you know, whether you're feeling sad, depressed, anxious, angry – these are feelings of the human experience," Thomas said in a CNN piece. "At the time I started speaking of it, I hadn't come to terms with it, I really hadn't accepted it at the time."

WALTER PAYTON MAN OF THE YEAR: As the Co-Founder of the nonprofit The Defensive Line, Solomon Thomas has not only committed financially to the causes he believes in, but he also actively contributes his time, energy, and mind to the growth and success of his organization. His public speaking always centers around the hopefulness he carries and the belief he has that everyone has extraordinary value and deserves to live healthy lives. His message is positive and uplifting, and he shares it in public as much as he does privately with those around him. He doesn't push, but he offers insight and experience, sharing a kind of wisdom that people crave and thrive on. The work with The Defensive Line has included a partnership with The Super Football Conference in New Jersey to speak with high school students about mental health, the 988 campaign with Dak Prescott and the American Foundation for Suicide Prevention, and an educational panel for all of Paramount Global in October.

Solomon has consistently demonstrated a generous and quiet giving mentality, donating to many organizations over the years, including: The Golden Heart Foundation, Boys and Girls Club of Tracy Kipp Minnesota, Champion Charities Foundation, American Foundation for Suicide Prevention, Hui Aloha Kiholo, Mississippi Rapid Response Coalition, 22 And You Foundation, My Brother's Keeper, Blue Dragon, and many others. When a member of the 49ers staff lost everything in the Paradise Fires, Solomon supported them financially.

Additionally, he has hosted a Youth Football Camp for middle and high school footballers in his hometown to learn from elite coaches and players providing a once in a lifetime experience for these young people. This season, for the holidays, Solomon hosted a Turkey Giveaway in partnership with Interfaith Food Pantry Network in Morris Plains, NJ, and will host a Shop with a Jock Christmas shopping spree with Boys and Girls Club of Hoboken which will provide the kids with a gift card from Walmart.

OF NOTE

IN THE CARDS: Thomas appeared in 27 games over three seasons at Stanford and registered 101 tackles, 11.5 sacks, 25.5 tackles for loss, four fumble recoveries, and two touchdowns • As a senior, was named a Third Team All-America by the Associated Press and earned First Team All-Pac-12 honors and the Morris Trophy award, voted on by opposing Pac-12 offensive linemen after recording 62 tackles, 8.0 sacks, 15 TFLs and 2 FRs.

STATS PACK

SACK RATE: Among players with at least 100 pass rush snaps as an interior lineman, defensive lineman Solomon Thomas registered the seventh best sack rate last season (2023).

| SACK RATE | INTERIOR PASS RUSHERS (M | IN. 100 PASS RU | ISH SNAPS AS I | NT. DL) |
|-------------------|--------------------------|-----------------|----------------|---------|
| Player | Team | Snaps | Sacks | Pct. |
| Jihad Ward | NYG | 136 | 5.0 | 3.68% |
| Denico Autry | TEN | 195 | 7.0 | 3.59% |
| Quinton Jefferson | Jets | 188 | 6.0 | 3.19% |
| Michael Danna | KC | 154 | 4.5 | 2.92% |
| Justin Madubuike | BLT | 442 | 11.5 | 2.60% |
| Dayo Odeyingbo | IND | 157 | 4.0 | 2.55% |
| Solomon Thomas | Jets | 211 | 5.0 | 2.37% |
| DaQuan Jones | BUF | 106 | 2.5 | 2.36% |
| Ed Oliver | BUF | 417 | 9.5 | 2.28% |
| Devonte Wyatt | GB | 236 | 5.0 | 2.12% |

(according to Next Gen Stats)

| | | S | OLOMO | ON T | HON | IAS | ' NF | L RE | GUL | AR S | EASC |) N C | DEFE | NSI | VE | STA | TIS | STIC | S | | | | | | | | |
|--------|---------|----|-------|------|-----|-----|------|-------|------|------|------|-------|-------|-----|-----|-----|-----|------|-----|-----|----|---|----|----|----|-----|---|
| | | | | | | | TAC | CKLES | | | | II | NTERC | ЕРП | ONS | | | 0. F | UMB | | | | ST | | | MIS | C |
| DATE | TEAM | GP | GS | TK | S | Α | TFL | YDS | SK | YDS | QBH | NO | YDS | LG | TD | PD | FF | FR | TD | YDS | TK | S | A | FF | FR | S | Α |
| 2017 | 49ers | 14 | 12 | 41 | 34 | 7 | 10 | 23 | 3.0 | 9.0 | 11 | 0 | 0 | 0 | 0 | 0 | 0 | 1 | 0 | 0 | 0 | 0 | 0 | 0 | 0 | 0 | 0 |
| 2018 | 49ers | 16 | 13 | 31 | 24 | 7 | 3 | 10 | 1.0 | 2.0 | 6 | 0 | 0 | 0 | 0 | 0 | 0 | 0 | 0 | 0 | 0 | 0 | 0 | 0 | 0 | 0 | 0 |
| 2019 | 49ers | 16 | 3 | 21 | 15 | 6 | 3 | 10 | 2.0 | 9.0 | 6 | 0 | 0 | 0 | 0 | 0 | 0 | 0 | 0 | 0 | 0 | 0 | 0 | 0 | 0 | 0 | 0 |
| 2020 | 49ers | 2 | 2 | 2 | 0 | 2 | 0 | 0 | 0.0 | 0.0 | 0 | 0 | 0 | 0 | 0 | 0 | 0 | 0 | 0 | 0 | 0 | 0 | 0 | 0 | 0 | 0 | 0 |
| 2021 | Raiders | 17 | 0 | 34 | 17 | 17 | 3 | 18 | 3.5 | 19.5 | 12 | 0 | 0 | 0 | 0 | 2 | 2 | 0 | 0 | 0 | 0 | 0 | 0 | 0 | 0 | 0 | 0 |
| 2022 | Jets | 17 | 0 | 26 | 13 | 13 | 2 | 3 | 0.5 | 1.0 | 4 | 0 | 0 | 0 | 0 | 0 | 0 | 0 | 0 | 0 | 0 | 0 | 0 | 0 | 0 | 0 | 0 |
| 2023 | Jets | 17 | 3 | 31 | 15 | 16 | 7 | 31 | 5.0 | 33.0 | 6 | 0 | 0 | 0 | 0 | 1 | 0 | 0 | 0 | 0 | 0 | 0 | 0 | 0 | 0 | 0 | 0 |
| NFL TO | TALS | 99 | 33 | 186 | 118 | 68 | 28 | 95 | 15.0 | 73.5 | 45 | 0 | 0 | 0 | 0 | 3 | 2 | 1 | 0 | 0 | 0 | 0 | 0 | 0 | 0 | 0 | 0 |


| | | 5 | SOLO | MO | N | di(| AMC | S' NI | FL P | OSTS | SEAS | ON I | DEFE | NSI | VE S | STA | TIS | TICS | | | | | | | | | |
|--------|---------|----|------|----|---|-----|-----|-------|------|------|------|------|-------|------------|------|-----|-----|------|------|-----|----|---|----|----|----|-----|----|
| | | | | | | | T/ | ACKLE | S | | | | NTERO | H21 | ONS | | | 0. F | JMI: | } | | | ST | | | MIE | sc |
| DATE | TEAM | GP | GS | TK | S | A | TFL | YDS | SK | YDS | QBH | ИО | YDS | LG | TD | PD | FF | FR | TD | YDS | TK | S | A | FF | FR | S | Α |
| 2019 | 49ers | 3 | 0 | 4 | 4 | 0 | 2 | 13 | 1.0 | 11.0 | 1 | 0 | 0 | 0 | 0 | 0 | 0 | 0 | 0 | 0 | 0 | 0 | 0 | 0 | 0 | 0 | 0 |
| 2021 | Raiders | 1 | 0 | 1 | 1 | 0 | 0 | 0 | 0.0 | 0.0 | 0 | 0 | 0 | 0 | 0 | 0 | 0 | 0 | 0 | 0 | 0 | 0 | 0 | 0 | 0 | 0 | 0 |
| NFL TO | TALS | 4 | 0 | 5 | 5 | 0 | 2 | 13 | 1.0 | 11.0 | 1 | 0 | 0 | 0 | 0 | 0 | 0 | 0 | 0 | 0 | 0 | 0 | 0 | 0 | 0 | 0 | 0 |

2023 GAME-BY-GAME REGULAR-SEASON STATISTICS (JETS)

| | TACKLES INTERCEPTIONS O. FUMB ST MISC | | | | | | | | | | | | | | | | | | | | | | | | | | | |
|---------|---------------------------------------|------|----|----|----|-----|-------|-----|-----|-----|----|------|------|-----|----|----|------|-----|-----|----|---|-----|----|----|-----|---|------|--------|
| | | | | | | IΑ | CKLES | • | | | IN | IEKC | :P11 | ON2 | | | U. F | UMB | | | 1 | Ĭ | | | MIS | C | | |
| DATE | OPPONENT | P/S | TK | S | Α | SK | YDS | TFL | YDS | QBH | ИО | YDS | LG | TD | PD | FF | FR | TD | YDS | TK | S | A F | FF | FR | S | Α | W/L | SCORE |
| 09/11 | Bills | Р | 1 | 1 | 0 | 0.0 | 0.0 | 0 | 0 | 0 | 0 | 0 | 0 | 0 | 0 | 0 | 0 | 0 | 0 | 0 | 0 | 0 | 0 | 0 | 0 | 0 | W | 22-16+ |
| 09/17 | at Cowboys | Р | 2 | 2 | 0 | 1.0 | 7.0 | 1 | 7 | 1 | 0 | 0 | 0 | 0 | 0 | 0 | 0 | 0 | 0 | 0 | 0 | 0 | 0 | 0 | 0 | 0 | L | 10-30 |
| 09/24 | Patriots | Р | 2 | 2 | 0 | 0.0 | 0.0 | 1 | 1 | 0 | 0 | 0 | 0 | 0 | 0 | 0 | 0 | 0 | 0 | 0 | 0 | 0 | 0 | 0 | 0 | 0 | L | 10-15 |
| 10/01 | Chiefs | Р | 1 | 1 | 0 | 0.0 | 0.0 | 1 | 0 | 0 | 0 | 0 | 0 | 0 | 0 | 0 | 0 | 0 | 0 | 0 | 0 | 0 | 0 | 0 | 0 | 0 | L | 20-23 |
| 10/08 | at Broncos | Р | 0 | 0 | 0 | 0.0 | 0.0 | 0 | 0 | 0 | 0 | 0 | 0 | 0 | 0 | 0 | 0 | 0 | 0 | 0 | 0 | 0 | 0 | 0 | 0 | 0 | W | 31-21 |
| 10/15 | Eagles | Р | 2 | 0 | 2 | 0.0 | 0.0 | 0 | 0 | 0 | 0 | 0 | 0 | 0 | 0 | 0 | 0 | 0 | 0 | 0 | 0 | 0 | 0 | 0 | 0 | 0 | W | 20-14 |
| 10/29 | at Giants | Р | 1 | 0 | 1 | 0.0 | 0.0 | 0 | 0 | 0 | 0 | 0 | 0 | 0 | 0 | 0 | 0 | 0 | 0 | 0 | 0 | 0 | 0 | 0 | 0 | 0 | W | 13-10+ |
| 11/06 | Chargers | Р | 2 | 0 | 2 | 0.5 | 2.5 | 0 | 0 | 1 | 0 | 0 | 0 | 0 | 0 | 0 | 0 | 0 | 0 | 0 | 0 | 0 | 0 | 0 | 0 | 0 | L | 6-27 |
| 11/12 | at Raiders | Р | 3 | 1 | 2 | 1.0 | 8.0 | 1 | 8 | 1 | 0 | 0 | 0 | 0 | 0 | 0 | 0 | 0 | 0 | 0 | 0 | 0 | 0 | 0 | 0 | 0 | L | 12-16 |
| 11/19 | at Bills | Р | 1 | 1 | 0 | 0.0 | 0.0 | 0 | 0 | 0 | 0 | 0 | 0 | 0 | 0 | 0 | 0 | 0 | 0 | 0 | 0 | 0 | 0 | 0 | 0 | 0 | L | 6-32 |
| 11/24 | Dolphins | Р | 4 | 1 | 3 | 0.5 | 4.5 | 0 | 0 | 1 | 0 | 0 | 0 | 0 | 0 | 0 | 0 | 0 | 0 | 0 | 0 | 0 | 0 | 0 | 0 | 0 | L | 13-34 |
| 12/03 | Falcons | Р | 4 | 1 | 3 | 0.0 | 0.0 | 1 | 4 | 0 | 0 | 0 | 0 | 0 | 0 | 0 | 0 | 0 | 0 | 0 | 0 | 0 | 0 | 0 | 0 | 0 | L | 8-13 |
| 12/10 | Texans | Р | 2 | 2 | 0 | 1.0 | 9.0 | 1 | 9 | 1 | 0 | 0 | 0 | 0 | 0 | 0 | 0 | 0 | 0 | 0 | 0 | 0 | 0 | 0 | 0 | 0 | W | 30-6 |
| 12/17 | at Dolphins | Р | 3 | 2 | 1 | 1.0 | 2.0 | 1 | 2 | 1 | 0 | 0 | 0 | 0 | 0 | 0 | 0 | 0 | 0 | 0 | 0 | 0 | 0 | 0 | 0 | 0 | L | 0-30 |
| 12/24 | Commanders | S | 1 | 0 | 1 | 0.0 | 0.0 | 0 | 0 | 0 | 0 | 0 | 0 | 0 | 0 | 0 | 0 | 0 | 0 | 0 | 0 | 0 | 0 | 0 | 0 | 0 | W | 30-28 |
| 12/28 | at Browns | S | 2 | 1 | 1 | 0.0 | 0.0 | 0 | 0 | 0 | 0 | 0 | 0 | 0 | 0 | 0 | 0 | 0 | 0 | 0 | 0 | 0 | 0 | 0 | 0 | 0 | L | 20-37 |
| 01/07 | at Patriots | S | 0 | 0 | 0 | 0.0 | 0.0 | 0 | 0 | 0 | 0 | 0 | 0 | 0 | 1 | 0 | 0 | 0 | 0 | 0 | 0 | 0 | 0 | 0 | 0 | 0 | W | 17-3 |
| 2023 TO | TALS | 17-3 | 31 | 15 | 16 | 5.0 | 33.0 | 7 | 31 | 6 | 0 | 0 | 0 | 0 | 1 | 0 | 0 | 0 | 0 | 0 | 0 | 0 | 0 | 0 | 0 | 0 | 7-10 | |







IETS

TAKEOFF

- » Second-year offensive lineman who was selected by the New York Jets in the second round of the 2023 NFL Draft.
- » Has appeared in 16 career games (14 starts) for the Jets, making starts at both right guard and center.

2022 a loto

FLIGHT PATH

2023 • Jets • GP|GS|DNP|IA: 16|14|0|1

Made his NFL debut in the Week One victory vs. BUF • Made his first-career start Week Three vs. NE, starting at right guard • Appeared in 16 games, making 14 starts at right guard and center.

IETS.

OF NOTE

JETS CONNECTION: Growing up, received guidance and coaching from fellow Fort Wayne native, Jason Fabini ● A former Jets fourth-round pick, Fabini played eight of his 11 NFL seasons with the Jets, starting 114 games with them. "He coached me from fifth grade through my senior year of high school," Tippmann said of Fabini. "He helped me with my transition from college to the NFL."

ETS

STATS PACK

STANDOUT ROOKIE: Among the active centers in 2023, over a third in the League (12 of 32) were selected in the first or second round. Those 12 centers averaged a Pro Football Focus (PFF) run block grade of 66.3 and a pass blocking efficiency of 97.2 during their rookie seasons, both below the marks of rookie center Joe Tippmann.

| | JOE TIPPM | IANN VS. S | SELECT ROO | KIE CENTERS R | OOKIE SEASONS | |
|-----------------------------------|--------------|--------------|------------|---------------------------|---------------------------------------|--|
| Player Joe Tippmann Average | Team Jets | Year 2023 | Round 2 | Run Grade 67.4 66.3 | Pass Block Efficiency 97.9 97.2 | |

| | | | JO | DE TIPPMANN'S NFL REGULAR SEASON STATISTICS |
|--------|------|----|----|---|
| DATE | TEAM | GP | GS | |
| 2023 | Jets | 16 | 14 | |
| NFL TO | TALS | 16 | 14 | |



IETS

TAKEOFF


» Rookie quarterback who entered the League as a fifth-round draft selection by the Jets (2024).

BEFORE THE NFL

Spent one season at the University of Louisville (2018) prior to transferring to Florida State University (2019-23).

- Five-year standout at Florida State where he appeared in 47 games (38 starts) for the Seminoles, totaling 8,644 yards (633-for-1,013 passing), 65 touchdowns, and 19 interceptions on 62.0% passing Ranks second in program history with 8,644 passing yards and 28 wins as starting quarterback and holds FSU career records for touchdown responsibility, total offense, quarterback rushing yards and quarterback rushing touchdowns Only player in franchise history to rush for at least seven touchdowns in four straight seasons, accumulate more than 50 passing touchdowns and at least 12 rushing touchdowns, and have three different streaks of at least 120 passes without an interception.
- » As a senior with the Seminoles (2023), he started the season's first 11 games before a season-ending injury where he threw for 2,755 yards, 20 touchdowns and only two interceptions Named ACC Player of the Year and ACC Offensive Player of the Year.
- » As a junior at FSU (2022), started all 13 games, recording 3,214 yards (226-for-353 passing) with 24 touchdowns and five interceptions Added 417 yards and seven touchdowns on 82 rushing attempts, accounting for a total of 32 touchdowns (tied for FSU's third-highest single-season total).
- » As a sophmore with the Seminoles (2021), played in 10 games (eight starts), completing 122 of 194 passing attempts for a total of 1,539 yards and 15 touchdowns, while adding 530 rushing yards and seven touchdowns on 134 carries Ranked fifth in ACC in completing percentage and was one of four ACC players to pass for more than 1,500 yards and rush for more than 500 yards Also he was named FSU Offensive MVP and a Seminole Scholar.
- As a freshman at FSU (2020), he appeared in seven games (six starts), completing 72 of 131 passing attempts for 1,056 yards and six touchdowns while rushing 559 yards and seven touchdowns on 97 carries His 559 rushing yards broke FSU's single-season record for quarterback rushing yards Also, his average of 5.76 yards per carry was highest in the ACC and third-highest nationally among quarterbacks Travis' averge of 14.67 yards per completion ranked second in ACC and eighth nationally He ended the season scoring at least one rushing touchdown in six straight games played, breaking FSU's record for consecutive games with a rushing touchdown by a quarterback.
- » In 2019, appeared in each of final four games and completed six of 11 passing attempts for a total of 79 yards He rushed 23 times for 228 yards and three touchdowns and caught one pass for 18 yards.
- » Played in three games at Louisville (2018), before being redshirted and trasfering to FSU Travis was four-for-14 for 71 passing yards with one touchdown and gained 40 yards on eight carries.

| | | | JOF | RDAN | I TRAV | IS' CO | LLEGE | PASSI | NG/RL | JSHII | NG ST | ATIS | TICS | 3 | | | | | |
|--------|-------------|---|-----|------|--------|--------|-------|-------|-------|-------|-------|------|------|-----|-----|-------|------|----|----|
| | | | | | | | | PA | SSING | | | | | | | RUS | HING | | |
| DATE | TEAM | G | P | GS | ATT. | CMP. | PCT. | YDS | AVG. | TD | INT. | LG | SK | LST | NO. | YDS. | AVG. | LG | TD |
| 2018 | Louisville | | 3 | 0 | 14 | 4 | 28.6 | 71 | 5.1 | 1 | 1 | 31 | 3 | 10 | 8 | 40 | 5.0 | 25 | 0 |
| 2019 | Florida St. | | 4 | 0 | 11 | 6 | 54.5 | 79 | 7.2 | 0 | 0 | 63 | 1 | 5 | 23 | 228 | 9.9 | 66 | 3 |
| 2020 | Florida St. | | 7 | 6 | 130 | 72 | 55.4 | 1,056 | 8.1 | 6 | 6 | 68 | 12 | 79 | 91 | 520 | 5.7 | 88 | 7 |
| 2021 | Florida St. | • | 0 | 8 | 194 | 122 | 62.9 | 1,539 | 7.9 | 15 | 6 | 75 | 25 | 179 | 134 | 530 | 4.0 | 53 | 7 |
| 2022 | Florida St. | • | 3 | 13 | 353 | 226 | 64.0 | 3,214 | 9.1 | 24 | 5 | 78 | 15 | 117 | 82 | 417 | 5.1 | 71 | 7 |
| 2023 | Florida St. | • | 3 | 11 | 324 | 207 | 63.9 | 2,755 | 8.5 | 20 | 2 | 80 | 14 | 123 | 73 | 176 | 2.4 | 20 | 7 |
| TOTALS | | , | 0 | 38 | 1,026 | 637 | 62.1 | 8,714 | 8.5 | 66 | 20 | 80 | 70 | 513 | 411 | 1,911 | 4.6 | 88 | 31 |
| , | · | | | | | | | | | | | | | | | | | | |



ET5

TAKEOFF

» Rookie offensive lineman who signed with the Jets as an undrafted free agent (2024).

BEFORE THE NFL

- BEFORE THE NFL
 Played six years split between Iowa Western CC (2018), Texas (2020), Louisiana Monroe (2021), Rutgers (2022), and Louisville
- (2023).
 As a senior at Rutgers (2022), played in 10 games (eight starts) at left tackle following the 2021 season where he started nine games at left tackle at Louisiana Monroe He was also a member of the Big 12 Commissioner's Honor Roll.

| | | | | WILLIE TYLER'S COLLEGE STATISTICS |
|--------|------------|----|----|-----------------------------------|
| DATE | TEAM | GP | GS | |
| 2020 | Texas | 1 | 0 | |
| 2021 | ULM | 10 | 9 | |
| 2022 | Rutgers | 10 | 8 | |
| 2023 | Louisville | 12 | 12 | |
| TOTALS | 3 | 33 | 29 | |
| | | | | |



1 # K7

TAKEOFF

» First-year running back who signed to the New York Jets practice squad prior to the start of the 2023 season.

Pronounced: ex-ZAYVE-ee-uhn

ETS

2023 • HST, PIT, Jets

FLIGHT PATH

Spent time with HST, PIT, and the Jets • Signed to the Jets practice squad prior to Week 1.

BEFORE THE NFL

» Spent four years at Wyoming (2018-21) prior to transferring to Arizona State (2022), totaling three 1,000+ rushing yard seasons and 22

games with 100+ rushing yards.

Appeared in 42 games for Wyoming, rushing for 3,180 yards on 626 carries and 19 touchdowns, finishing his career as the second-Page 10 Appeared in 42 games for Wyoming, rushing for 3, 180 yards on 626 carries and 19 touchdowns, finishing his career as the second-leading rusher in program histroy ■ Ranked No. 1 in the Mountain West and No. 16 in the nation in rushing yards per game, averaging 110.0 yards per game and 5.6 yards per carry on the seasons (2022) ■ Ranked No. 3 in the Mountain West and No. 27 in the nation in all-purpose yards per game, averaging 131.00 yards (2022) ■ Earned First Team All-Mountain West honors (2021) ■ Named to the Associated Press All-Bowl Team (2021) ■ Named the NOVA Home Loans Arizona Bowl Offensive MVP after rushing for 204 yards and one touchdown while averaging 7.8 yards per carry (2021).

Transferred to Arizona State in the Spring of 2022 as a graduate student ■ Caught 37 passes for 287 yards (3.5 average) and 16 touchdowns at Arizona State, while recording 1481 all-purpose yards ■ Led Sun Devils with 1,481 all purpose yards after appearing in 10 games (2022) ■ Rushed for a touchdown in gight-straight games the most by a Sun Devil since Cam Marshall in 2011 ■ One of three

games (2022) • Rushed for a touchdown in eight-straight games, the most by a Sun Devil since Cam Marshall in 2011 • One of three Pac-12 running backs with over 1,000 rushing yards (2022) • Most rushing touchdowns (16) in the Pac-12 (2022).



TAKEOFF

- » Fourth-year offensive lineman who was selected by the New York Jets in the first round (14th overall) of the 2021 NFL Draft.
- In 27 career games (all starts), all with the Jets (2021-present), has played left guard, right guard, left tackle, and right tackle, making
- Suffered a season-ending injury Week Five of the 2023 season.

14/17

FLIGHT PATH

2023 • Jets • GP|GS|DNP|IA: 5|5|0|0

Started the Week One victory vs. BUF at right guard • Started Week Two at DAL • Started Week Three vs. NE and Week Four vs. KC at right tackle • Suffered a season ending injury Week Five.

2022 • Jets • 7|7|0|0

Limited to seven games (all starts) before being placed on injured reserve (10/25) • After switching to right guard prior to the start of the season due to injuries, started at left tackle (Week Four), and then at right tackle (Week Five) for the remainder of his season • One of seven players with 50+ snaps at three different OL positions in 2022.

2021 • Jets • 16|16|0|0

Started all 16 games he played at left guard, missing one game on reserve/COVID • Named to the PFWA All-Rookie Team • Part of an offensive line that helped block for 5.2 yards per carry over the final eight weeks of the season, the second-best average in the League, while also decreasing their pressure allowed percentage from 32.4% to 25.6% • Among the 16 rookie offensive linemen with at least 500 snaps, was tied for the second fewest sacks allowed with just two, while he also ranked sixth in run block grade and tied for fourth in fewest penalties committed (according to Pro Football Reference).

OFF THE FIELD

NAMED TO HONOR: Born Solomon Alijah Tucker, he started going by Alijah Vera-Tucker to show respect to his mom and stepdad and to be more connected to his little sisters, whose last names are Vera • Once he got to college, he legally changed his last name to Vera-Tucker.

"I grew up in two households all my life and just being able to show appreciation to the Vera family and the Tucker family at the same time has always been a passion of mine," Vera-Tucker told USC team website. "Having those two names instead of one, it feels like I have more power. And it feels like I'm closer to each family."

STATE CHAMPION: Part of the 2016 Class 5-AA state champion as a senior at Bishop O'Dowd (CA) HS playing offensive tackle and defensive end.

OF NOTE

HORSE POWER: Four-year offensive lineman who played in 31 games (19 starts), seeing time at left guard (926 snaps), left tackle (426 snaps) and right guard (139 snaps) • Earned the Morris Trophy as the Pac-12 top offensive lineman, and All-Pac-12 First Team as a senior and the team's Offensive Lineman of the Year as a junior (2019) • As a junior (2020), named a team captains his semborary spaces (2010) to left tackle, playing the position for the first time since high school and started in all six games • During his sophomore season (2019), started in all 13 games and was named the team's Offensive Lineman of the Year after he allowed a quarterback pressure on less than 2% of dropbacks (according to pro football focus).

STATS PACK

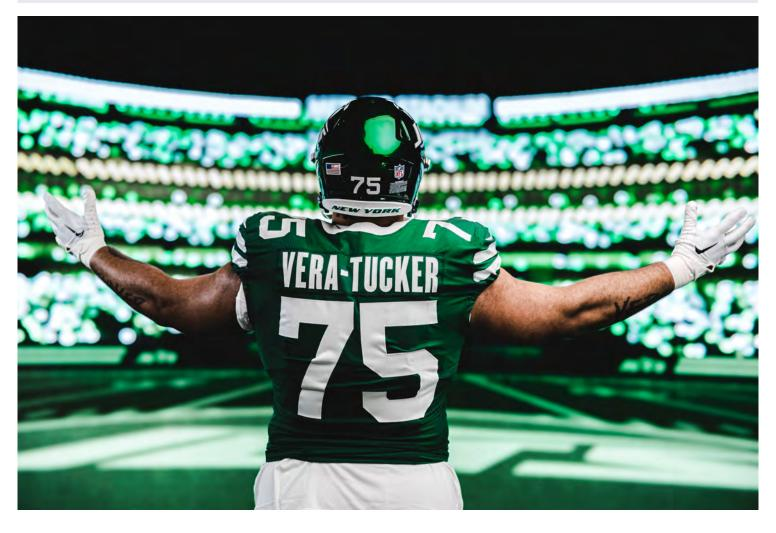
EFFECTIVELY VERSATILE: After switching from left guard (rookie season) to right guard at the start of the 2021 season, Vera-Tucker started games at both left tackle (one) and right tackle (three) due to injuries. He was one of seven players with 50+ snaps at three different OL positions that season, allowing just one sack and committing just one penalty (according to Pro Football Focus).

Among the 179 offensive line with 400+ snaps in 2022, Vera-Tucker ranked in the top 30 in Pro Football Focus run grade and snaps per penalty, and in the top third in sacks allowed percentage. Among the 36 players that played snaps at two different positions, he ranked in the top five in all three categories, including first in run grade.

| NUMBER | S AND RANKINGS (MIN. 400 SNA | APS) 2022 SEASON | |
|---------------------|------------------------------|--------------------|---------|
| Stat | No. | Overall | 2+ Pos. |
| Run Grade | 76.5 | 24th | 1st |
| Sacks Allowed Pct. | 0.36% | 52nd | 5th |
| Snaps per Penalties | 432 | 28th | 5th |

(according to Pro Football Focus)

| | | | ALIJAH | I VERA-TUCKER'S NFL REGULAR SEASON STATISTICS |
|--------|------|----|--------|---|
| DATE | TEAM | GP | GS | |
| 2021 | Jets | 16 | 16 | |
| 2022 | Jets | 7 | 7 | |
| 2023 | Jets | 5 | 5 | |
| NFL TO | TALS | 28 | 28 | |





IETS.

TAKEOFF

- » Second-year offensive lineman who was selected by the New York Jets in the fourth round of the 2023 NFL Draft.
- » Has appeared in eight games, making five starts at left tackle.

2023 e lets

FLIGHT PATH

2023 • Jets • GP|GS|DNP|IA: 8|5|2|0

Placed on reserve/injured prior to the start of the season ● Made his NFL debut Week Eight at NYG, appearing on special teams ● Made his first career start Week 12 vs. MIA.

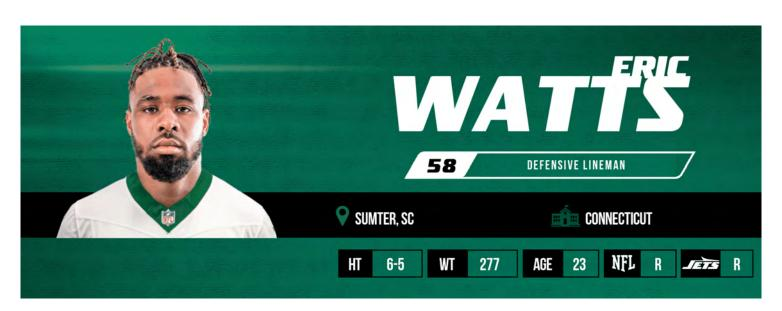
IETS.

OFF THE FIELD

STAYING HOME: A Paterson, NJ native who grew up 20 minutes from the Jets training facility, he attended Passaic Tech (NJ) HS and became one of New Jersey's most decorated offensive linemen, becoming the No. 9 overall prospect in New Jersey by ESPN and No. 10 by Rivals and 247Sports.

PITTSBURGH GRAD: Earned his bachelor's degree in administration of justice from the University of Pittsburgh.

| | | | CAR | RTER WARREN'S NFL REGULAR SEASON STATISTICS |
|--------|------|----|-----|---|
| DATE | TEAM | GP | GS | |
| 2023 | Jets | 8 | 5 | |
| NFL TO | TALS | 8 | 5 | |



1315


TAKEOFF

» Rookie defensive lineman who signed with the Jets as an undrafted free agent (2024).

BEFORE THE NFL

- Played four years at the University of Connecticut from 2019 to 2023, where he appeared in 47 games recording 153 total tackles (65 solo), four forced fumbles, three blocks, and one pass defended.
 Named to the 2023 Reese's Senior Bowl Watch List and the 2023 East-West Shrine Bowl 1000.
- » Set career-highs as a junior (2022) with 49 tackles (19 solo) in 13 games Led the Huskies in sacks with 7.0 and tackles for a loss with 10.0 on the season Also forced two fumbles and blocked two field goals.
- Appeared in 10 games as a sophmore with the Huskies, totaling 40 tackles (17 solo), six for loss, and a 0.5 sack, one fumble recovery, and eight quarterback pressures.

| | | ERIC | WV | 411 | 9. PI | ULLE | GE D | EFE | VSIVI | E S | IATE | SIII | CS | | | | | | | | | | | | |
|------|----------------------|---|---|---|---|---|---|--|--|--|---|---|--|---|--|---|--|---|---|--|--|--|---|--|--|
| | | | | | ΤA | CKLES | | | | ΙN | TERC | ЕРТ | ONS | ; | | 0. F | UMB | | | | SТ | | | MIS | C |
| EAM | GP GS | TK | S | Α | TFL | YDS | SK | YDS | QBH | NO | YDS | LG | TD | PD | FF | FR | TD | YDS | TK | S | Α | FF | FR | S | Α |
| Conn | 12 1 | 30 | 11 | 19 | 0.5 | 1.0 | 0.0 | 0.0 | 0 | 0 | 0 | 0 | 0 | 0 | 0 | 0 | 0 | 0 | 0 | 0 | 0 | 0 | 0 | 0 | 0 |
| Conn | 10 9 | 40 | 18 | 22 | 7.0 | 8.0 | 1.5 | 1.0 | 8 | 0 | 0 | 0 | 0 | 0 | 0 | 1 | 0 | 0 | 0 | 0 | 0 | 0 | 0 | 0 | 0 |
| Conn | 13 13 | 49 | 19 | 30 | 10.0 | 50.0 | 7.0 | 36.0 | 9 | 0 | 0 | 0 | 0 | 0 | 2 | 0 | 0 | 0 | 0 | 0 | 0 | 0 | 0 | 0 | 0 |
| Conn | 12 12 | 34 | 17 | 17 | 6.5 | 25.0 | 2.0 | 10.0 | 1 | 0 | 0 | 0 | 0 | 1 | 2 | 0 | 0 | 0 | 0 | 0 | 0 | 0 | 0 | 0 | 0 |
| | 47 35 | 153 | 65 | 88 | 24.0 | 84.0 | 10.5 | 47.0 | 18 | 0 | 0 | 0 | 0 | 1 | 4 | 1 | 0 | 0 | 0 | 0 | 0 | 0 | 0 | 0 | 0 |
| (| Conn Conn Conn | Conn 12 1 Conn 10 9 Conn 13 13 Conn 12 12 | Conn 12 1 30 Conn 10 9 40 Conn 13 13 49 Conn 12 12 34 | Conn 12 1 30 11 Conn 10 9 40 18 Conn 13 13 49 19 Conn 12 12 34 17 | Conn 12 1 30 11 19 Conn 10 9 40 18 22 Conn 13 13 49 19 30 Conn 12 12 34 17 17 | EAM GP GS TK S A TFL Conn 12 1 30 11 19 0.5 Conn 10 9 40 18 22 7.0 Conn 13 13 49 19 30 10.0 Conn 12 12 34 17 17 6.5 | EAM GP GS TK S A TFL YDS Conn 12 1 30 11 19 0.5 1.0 Conn 10 9 40 18 22 7.0 8.0 Conn 13 13 49 19 30 10.0 50.0 Conn 12 12 34 17 17 6.5 25.0 | Conn 12 1 30 11 19 0.5 1.0 0.0 Conn 10 9 40 18 22 7.0 8.0 1.5 Conn 13 13 49 19 30 10.0 50.0 7.0 Conn 12 12 34 17 17 6.5 25.0 2.0 | EAM GP GS TK S A TFL YDS SK YDS Conn 12 1 30 11 19 0.5 1.0 0.0 0.0 Conn 10 9 40 18 22 7.0 8.0 1.5 1.0 Conn 13 13 49 19 30 10.0 50.0 7.0 36.0 Conn 12 12 34 17 17 6.5 25.0 2.0 10.0 | EAM GP GS TK S A TFL YDS SK YDS QBH Conn 12 1 30 11 19 0.5 1.0 0.0 0.0 0 Conn 10 9 40 18 22 7.0 8.0 1.5 1.0 8 Conn 13 13 49 19 30 10.0 50.0 7.0 36.0 9 Conn 12 12 34 17 17 6.5 25.0 2.0 10.0 1 | CAM GP GS TK S A TFL YDS SK YDS QBH NO Conn 12 1 30 11 19 0.5 1.0 0.0 0.0 0 0 0 Conn 10 9 40 18 22 7.0 8.0 1.5 1.0 8 0 Conn 13 13 49 19 30 10.0 50.0 7.0 36.0 9 0 Conn 12 12 34 17 17 6.5 25.0 2.0 10.0 1 0 | FAM GP GS TK S A TFL YDS SK YDS QBH NO YDS Conn 12 1 30 11 19 0.5 1.0 0.0 0.0 0 0 0 0 Conn 10 9 40 18 22 7.0 8.0 1.5 1.0 8 0 0 Conn 13 13 49 19 30 10.0 50.0 7.0 36.0 9 0 0 Conn 12 12 34 17 17 6.5 25.0 2.0 10.0 1 0 0 | CAM GP GS TK S A TFL YDS SK YDS QBH NO YDS LG Conn 12 1 30 11 19 0.5 1.0 0.0 0.0 0 | EAM GP GS TK S A TFL YDS SK YDS QBH NO YDS LG TD Conn 12 1 30 11 19 0.5 1.0 0.0 0.0 0 | EAM GP GS TK S A TFL YDS SK YDS QBH NO YDS LG TD PD Conn 12 1 30 11 19 0.5 1.0 0.0 0.0 0 | FAM GP GS TK S A TFL YDS SK YDS QBH NO YDS LG TD PD FF Conn 12 1 30 11 19 0.5 1.0 0.0 0.0 0 | EAM GP GS TK S A TFL YDS SK YDS QBH NO YDS LG TD PD FF FR Conn 12 1 30 11 19 0.5 1.0 0.0 0.0 0 | FAM GP GS TK S A TFL YDS SK YDS QBH NO YDS LG TD PD FF FR TD Conn 12 1 30 11 19 0.5 1.0 0.0 0 | EAM GP GS TK S A TFL YDS SK YDS QBH NO YDS LG TD PD FF FR TD YDS Conn 12 1 30 11 19 0.5 1.0 0.0 0 | FAM GP GS TK S A TFL YDS SK YDS QBH NO YDS LG TD PD FF FR TD YDS TK Conn 12 1 30 11 19 0.5 1.0 0.0 0 | FAM GP GS TK S A TFL YDS SK YDS QBH NO YDS LG TD PD FF FR TD YDS TK S Conn 12 1 30 11 19 0.5 1.0 0.0 0 | FAM GP GS TK S A TFL YDS SK YDS QBH NO YDS LG TD PD FF FR TD YDS TK S A Conn 12 1 30 11 19 0.5 1.0 0.0 0 | FAM GP GS TK S A TFL YDS SK YDS QBH NO YDS LG TD PD FF FR TD YDS TK S A FF Conn 12 1 30 11 19 0.5 1.0 0.0 0 | FAM GP GS TK S A TFL YDS SK YDS QBH NO YDS LG TD PD FF FR TD YDS TK S A FF FR Conn 12 1 30 11 19 0.5 1.0 0.0 0 | FAM GP GS TK S A TFL YDS SK YDS QBH NO YDS LG TD PD FF FR TD YDS TK S A FF FR S Conn 12 1 30 11 19 0.5 1.0 0.0 0 |



IETS

TAKEOFF

- » Seventh-year wide receiver who entered the NFL as a first-round selection (seventh overall) by LAC (2017).
- » Signed with the New York Jets as a free agent during the 2024 offseason.
- » In 88 games (62 starts) for LAC, has recorded 4,806 yards and 31 touchdowns on 309 receptions, while adding 34 yards and one touchdown on 10 rushes.
- » In two playoff games (both starts), has recorded 110 yards on seven receptions.

IETS.

FLIGHT PATH

2023 • LAC • GP|GS|DNP|IA: 3|3|0|0

Appeared in three games (all starts), before being placed on injured reserve prior to Week Four • Recorded 249 yards and one touchdown on 19 receptions • Added three yards on one rush.

2022 • LAC • 13|13|0|4

Appeared in 13 games (all starts) • Recorded 895 yards and four touchdowns on 63 receptions, the second-most in a season in his career.

2021 • LAC • 16|14|0|0

Appeared in every game (14 starts) • Recorded a career-high 1,146 receiving yards and nine touchdowns on a career-high 76 receptions • Career-high 5.5 yards after catch per reception (min. 20 receptions) • Career-long 72-yard reception Week 5 vs. CLV in addition to a career-high 165 receiving yards • Career-high 415 yards after catch • Recorded second 1,000+ receiving yard season.

2020 • LAC • 15|11|0|1

Appeared in 15 games (11 starts) • Recorded 756 receiving yards and five touchdowns on 48 receptions • Averged 15.8 yards per reception, the second best mark in his career • Added one yard on one rush.

2019 • LAC • 15|15|0|1

Appeared in 15 games (all starts) • Registered his first 1,000+ receiving yard season • Recorded 1,001 yards and two touchdowns on 49 receptions • Career-high 20.4 yards per reception • Added two yards on one rush.

2018 • LAC • 16|5|0|0

Appeared in every game (five starts) • Recorded 664 yards and a career-high 10 touchdowns on 43 receptions • Tied for the sixth-most touchdowns in the League • Added 28 yards and one touchdown on seven rushes • One of three players in the League to record at least 10 receiving touchdowns and one rushing touchdown.

2017 • LAC • 10|1|6|0

Appeared in 10 games (one start) • Recorded 95 yards on 11 receptions.

JET'S

OFF THE FIELD

For the Kids: Hailing from Santee, South Carolina, Williams has been heavily involved with the youth in his hometown, hosting an annual community day and football camp, including a backpack giveaway with school supplies. Speaking to reporters at his third football camp in July of 2021, Williams said, "When I was growing up, I didn't have that person in the community to look up to, so I just want to be the example for the kids letting them know that you can make it out of this town and be great."

JETS.

STATS PACK

TOP RECEIVER: Since entering the League in 2017, Mike Williams has recorded 4,806 receiving yards on 309 receptions and 31 touchdowns for an average of 15.6 yards per reception, the sixth-best average in the NFL during that span.

| | YARDS I | PER RECEPTI | ON SINCE 2017 | | |
|----------------|---------|-------------|-----------------|----------|-------|
| Player | Team | Rec. | Rec. Yards | Yds/Rec. | Col6 |
| George Pickens | PIT | 115 | 1,941 | 16.9 | Data6 |
| Gabe Davis | BUF | 163 | 2,730 | 16.7 | |
| Rashid Shaheed | NO | 74 | 1,207 | 16.3 | |
| Kenny Golladay | NYG | 226 | 3,670 | 16.2 | |
| A.J. Brown | PHI | 379 | 5,947 | 15.7 | |
| Mike Williams | Jets | 309 | 4,806 | 15.6 | |

(according to TruMedia)

| | | MIKE | WILLIA | MS' NFL | REGULAR | SEASON | RUSHIN | G/RECE | IVING ST | ATISTICS | | | |
|--------|----------|------|--------|---------|---------|--------|--------|--------|----------|----------|-------|-----|----|
| | | | | | REC | EIVING | | | | RU | SHING | | |
| DATE | TEAM | GP | GS | NO. | YDS. | AVG. | LG | TD | NO. | YDS. | AVG. | LG | TD |
| 2017 | Chargers | 10 | 1 | 11 | 95 | 8.6 | 20 | 0 | 0 | 0 | 0.0 | 0 | 0 |
| 2018 | Chargers | 16 | 5 | 43 | 664 | 15.4 | 55t | 10 | 7 | 28 | 4.0 | 19t | 1 |
| 2019 | Chargers | 15 | 15 | 49 | 1,001 | 20.4 | 56 | 2 | 1 | 2 | 2.0 | 2 | 0 |
| 2020 | Chargers | 15 | 11 | 48 | 756 | 15.8 | 64t | 5 | 1 | 1 | 1.0 | 1 | 0 |
| 2021 | Chargers | 16 | 14 | 76 | 1,146 | 15.1 | 72t | 9 | 0 | 0 | 0.0 | 0 | 0 |
| 2022 | Chargers | 13 | 13 | 63 | 895 | 14.2 | 55 | 4 | 0 | 0 | 0.0 | 0 | 0 |
| 2023 | Chargers | 3 | 3 | 19 | 249 | 13.1 | 49t | 1 | 1 | 3 | 3.0 | 3 | 0 |
| NFL TO | TALS | 88 | 62 | 309 | 4,806 | 15.6 | 72T | 31 | 10 | 34 | 3.4 | 19T | 1 |

| | | MIK | (E WILL | IAMS' NE | L POSTS | EASON RL | JSHING/ | RECEIVI | NG STAT | ISTICS | | | |
|--------|----------|-----|---------|----------|---------|----------|---------|---------|---------|--------|-------|----|----|
| | | | | | REC | EIVING | | | | RUS | SHING | | |
| DATE | TEAM | GP | GS | NO. | YDS. | AVG. | LG | TD | NO. | YDS. | AVG. | LG | TD |
| 2018 | Chargers | 2 | 2 | 7 | 110 | 15.7 | 28 | 0 | 0 | 0 | 0.0 | 0 | 0 |
| 2022 | Chargers | 0 | 0 | 0 | 0 | 0.0 | 0 | 0 | 0 | 0 | 0.0 | 0 | 0 |
| NFL TO | TALS | 2 | 2 | 7 | 110 | 15.7 | 28 | 0 | 0 | 0 | 0.0 | 0 | 0 |

2023 GAME-BY-GAME REGULAR-SEASON STATISTICS (CHARGERS)

| | | | | REC | EIVING | | | | RUS | SHING | | | | |
|---------|-------------|-----|-----|------|--------|------|----------|-------|------|-------|----|----|------|--------|
| DATE | OPPONENT | P/S | NO. | YDS. | AVG. | LG | TD | NO. | YDS. | AVG. | LG | TD | W/L | SCORE |
| 09/10 | Dolphins | S | 4 | 45 | 11.3 | 24 | 0 | 0 | 0 | 0.0 | 0 | 0 | L | 34-36 |
| 09/17 | at Titans | S | 8 | 83 | 10.4 | 20 | 0 | 1 | 3 | 3.0 | 3 | 0 | L | 24-27+ |
| 09/24 | at Vikings | S | 7 | 121 | 17.3 | 49t | 1 | 0 | 0 | 0.0 | 0 | 0 | W | 28-24 |
| 10/01 | Raiders | | | | | INJU | JRED RES | SERVE | | | | | W | 24-17 |
| 10/16 | Cowboys | | | | | INJU | JRED RES | SERVE | | | | | L | 17-20 |
| 10/22 | at Chiefs | | | | | INJU | JRED RES | SERVE | | | | | L | 17-31 |
| 10/29 | Bears | | | | | INJU | JRED RES | SERVE | | | | | W | 30-13 |
| 11/06 | at Jets | | | | | INJU | JRED RES | SERVE | | | | | W | 27-6 |
| 11/12 | Lions | | | | | INJU | JRED RES | SERVE | | | | | L | 38-41 |
| 11/19 | at Packers | | | | | INJU | JRED RES | SERVE | | | | | L | 20-23 |
| 11/26 | Ravens | | | | | INJU | JRED RES | SERVE | | | | | L | 10-20 |
| 12/03 | at Patriots | | | | | INJU | JRED RES | SERVE | | | | | W | 6-0 |
| 12/10 | Broncos | | | | | INJU | JRED RES | SERVE | | | | | L | 7-24 |
| 12/14 | at Raiders | | | | | INJU | JRED RES | SERVE | | | | | L | 21-63 |
| 12/23 | Bills | | | | | INJU | JRED RES | SERVE | | | | | L | 22-24 |
| 12/31 | at Broncos | | | | | INJU | JRED RES | SERVE | | | | | L | 9-16 |
| 01/07 | Chiefs | | | | | INJU | JRED RES | SERVE | | | | | L | 12-13 |
| 2023 TO | DTALS | 3-3 | 19 | 249 | 13.1 | 49T | 1 | 1 | 3 | 3.0 | 3 | 0 | 5-12 | |

^{+ -} Overtime



IETS

TAKEOFF

- » Sixth-year linebacker who entered the NFL as a third-round selection by JAX (2019).
- » Claimed by the New York Jets at final cutdowns prior to the start of the 2021 season.

Signed a contract extension prior to the start of free agency (2023).

- » In 66 career games (53 starts) for JAX (2019-20) and the Jets (2021-present), has registered 409 tackles, 39 tackles for loss, 7.0 sacks, 14 quarterback hits, 29 QB pressures, 17 passes defensed, and five forced fumbles Added five tackles and a forced fumble on special teams.
- » Named 2023 Curtis Martin Team MVP in addition to earning First Team All-Pro honors.

IETS

FLIGHT PATH

2023 • JETS • GP|GS|DNP|IA: 17|17|0|0

Started every game • Recorded 139 tackles, 10 passes defensed, 15 tackles for loss, one interception, 2.0 sacks, 11 QB pressures, four quarterback hits • Became the second player in Jets history to record 10+ tackles, two tackles for loss, one forced fumble, two passes defensed, and a quarterback hit in a single game Week Four vs. KC • AFC Player of the Month for October • Set career highs in tackles, tackles for loss, QB pressures, and passes defensed • Voted 2023 Curtis Martin Team MVP by his teammates • Earned First Team All-Pro honors.

2022 • JETS • 15|15|0|2

Started all 15 games he played as part of a defense that finished fourth in total defense, allowing 4.8 yards per play, the second-best total in the NFL, and as part of a run defense that allowed the 10th-lowest yards per carry (4.2) • Registered 106 tackles, his second consecutive 100+ tackle season • Posted single-season best in sacks (3.0), tackles for loss (12), quarterback hits (six), and QB pressures (eight).

2021 • JETS • 16|13|0|1

Claimed (JAX) by the Jets at roster reductions prior to the start of the season • Appeared in 16 games (13 starts), a single-season best in both • Registered his first 100+ tackle season, finishing second on the team with 107 tackles • Also posted two sacks, five passes defensed, three forced fumble, and nine tackles for loss, all single-season bests • Joined C.J. Mosley as eight linebacker tandems to each record 100+ tackles • Finished as one of five players with 100+ tackles, nine TFLs, and five+ PDs in 2021 • Added three tackles on special teams.

2020 • JAX • 7|0|0|5

Limited to seven games after spending the first four weeks on injured reserve and inactive for final four weeks • Registered nine tackles and a pass defensed on defense, and two tackles and one forced fumble on special teams.

2019 • JAX • 11|8|0|2

Appeared in 11 games (eight starts) before missing the final three weeks on injured reserve • Registered 48 tackles, while his 4.4 tackles per game ranked in the top 10 among rookie linebackers.

OFF THE FIELD

BROS TO PROS: After his brother, Quinnen, was selected by the Jets as the third-overall pick in the 2019 NFL Draft, Quincy didn't have to wait long to hear his name called, selected by JAX in the third round • The Williams' are just the fifth brother combination selected in the same draft since 2006, joining Terrell/Tremaine Edmunds (2018), Chris/David Carter (2011), Kenny/David Irons (2007), and Pat/Paul McQuistan (2006) • Additionally, the brothers became teammates in 2021, and joined Larry and Robert Woods (1975-76) as the only brothers to play together with the Jets in the regular season.

In the Week Four matchup vs. TEN (10/03/21), both brothers recorded sacks, the first set of brothers to both record sacks for the same team in the same game, a feat they later duplicated in Week 12 at HST (11/28/21).

JETS.

OF NOTE

RÁRÉ ŘAČER: After his selection, 98th overall (third round) by JAX, he became the highest drafted player from Murray State following a senior season that saw him named First Team All-Ohio Valley Conference and ranked second in the FCS with 7.1 solo tackles per game.

STATS PACK

FIRST TEAM ALL PRO: Linebacker Quincy Williams, named the 2023 Curtis Martin Team MVP by his teammates, was selected as a First Team All-Pro last season (2023), becoming the only First Team All-Pro on defense that joined his team via waiver claim since 2000. Williams recorded single-season highs in tackles, tackles for loss, pressures, and passes defensed, along with the first interception and fumble recovery of his career.

| | FIRST TEAM ALL PRO W | AIVER CLAIMS | SINCE 2000 | | |
|---------------------------|----------------------|--------------|------------------|----------------|--|
| Player Quincy Williams | Pos. LB | Team Jets | All-Pro First | Season 2023 | |
| Braxton Berrios | Returner | Jets | First | 2021 | |
| Brett Kern | Р | TEN | First | 2019 | |
| (according to TruMedia) | | | | | |

ONE OF SIX: With his 139 tackles, 15 tackles for loss, and 10 passes defensed last season (2023), Quincy Wiliams is one of six players since 2015 to record at least 100 tackles, 10 tackles for loss, and 10 passes defensed in a single season.

| | 100+ TACKLES, 1 | 0+ TFLS, AND 10+ | PDS | | |
|-------------------------|-----------------|------------------|---------|------|-----|
| Player | Team | Season | Tackles | TFLs | PDs |
| Quincy Williams | Jets | 2023 | 139 | 15 | 10 |
| Bobby Okereke | NYG | 2023 | 149 | 11 | 10 |
| Demario Davis | NO | 2019 | 111 | 11 | 12 |
| Deion Jones | ATL | 2017 | 138 | 10 | 10 |
| Lavonte David | TB | 2015 | 147 | 10 | 13 |
| D'Qwell Jackson | IND | 2015 | 150 | 10 | 10 |
| (according to TruMedia) | | | | | |

TOP OF THE LEAGUE: Last season (2023), Williams' 10 passes defensed were tied for the second-most among linebackers and the most in a season by a linebacker in franchise history. Additionally, 13 of Williams' 15 tackles for loss came against the run, tied for the most of any player in the League and tied for the sixth-most in a single-season since 2008.

Over his first three seasons with the Jets, Williams has recorded 100+ tackles in each. His active streak of three consecutive seasons is tied for the 10th-longest in the League.

| | | | QUINCY | WII | LLIA | MS' | NFL | REG | iUL | AR SI | EASO | N D | EFE | VSIV | /E \$ | STA | TIS | TIC | S | | | | | | | | |
|--------|---------|----|--------|-----|------|-----|-----|------|-----|-------|------|-----|-------|------|-------|-----|-----|------|-----|-----|----|---|-----|------|----|-----|---|
| | | | | | | | TAC | KLES | | | | 11 | NTERC | ЕРТ | ONS | | | 0. F | UMB | | | { | T | | | MIS | C |
| DATE | TEAM | GP | GS | TK | S | A | TFL | YDS | SK | YDS | QBH | NO | YDS | LG | TD | PD | FF | FR | TD | YDS | TK | S | A I | FF I | FR | S | Α |
| 2019 | Jaguars | 11 | 8 | 48 | 30 | 18 | 2 | 6 | 0.0 | 0.0 | 0 | 0 | 0 | 0 | 0 | 0 | 0 | 0 | 0 | 0 | 0 | 0 | 0 | 0 | 0 | 0 | 0 |
| 2020 | Jaguars | 7 | 0 | 9 | 5 | 4 | 1 | 2 | 0.0 | 0.0 | 0 | 0 | 0 | 0 | 0 | 1 | 0 | 0 | 0 | 0 | 2 | 0 | 2 | 1 | 0 | 0 | 0 |
| 2021 | Jets | 16 | 13 | 107 | 70 | 37 | 9 | 37 | 2.0 | 19.0 | 4 | 0 | 0 | 0 | 0 | 5 | 3 | 0 | 0 | 0 | 3 | 3 | 0 | 0 | 0 | 0 | 0 |
| 2022 | Jets | 15 | 15 | 106 | 74 | 32 | 12 | 26 | 3.0 | 21.0 | 6 | 0 | 0 | 0 | 0 | 1 | 0 | 0 | 0 | 0 | 0 | 0 | 0 | 0 | 0 | 0 | 0 |
| 2023 | Jets | 17 | 17 | 139 | 95 | 44 | 15 | 41 | 2.0 | 10.0 | 4 | 1 | 11 | 11 | 0 | 10 | 2 | 1 | 0 | 0 | 0 | 0 | 0 | 0 | 0 | 0 | 0 |
| NFL TO | TALS | 66 | 53 | 409 | 274 | 135 | 39 | 112 | 7.0 | 50.0 | 14 | 1 | 11 | 11 | 0 | 17 | 5 | 1 | 0 | 0 | 5 | 3 | 2 | 1 | 0 | 0 | 0 |
| | | | | | | | | | | | | | | | | | | | | | | | | | | | |

2023 GAME-BY-GAME REGULAR-SEASON STATISTICS (JETS)

| | | | | | | TA | CKLES | | | TIEG. | | HERC | | | | | | UM: | (02) | - | S | | | MI | SC | | |
|---------|-------------|-------|-----|----|----|-----|-------|-----|-----|-------|----|------|----|----|----|----|----|-----|------|----|-----|----|----|----|----|------|--------|
| DATE | OPPONENT | P/S | TK | S | Α | SK | YDS | TFL | YDS | QBH | NO | YDS | LG | TD | PD | FF | FR | TD | YDS | TK | S A | FF | FR | S | A | W/L | SCORE |
| 09/11 | Bills | S | 10 | 9 | 1 | 0.0 | 0.0 | 1 | 0 | 0 | 0 | 0 | 0 | 0 | 1 | 0 | 0 | 0 | 0 | 0 | 0 0 | 0 | 0 | 0 | 0 | W | 22-16+ |
| 09/17 | at Cowboys | S | 7 | 7 | 0 | 0.0 | 0.0 | 0 | 0 | 0 | 0 | 0 | 0 | 0 | 1 | 0 | 0 | 0 | 0 | 0 | 0 0 | 0 | 0 | 0 | 0 | L | 10-30 |
| 09/24 | Patriots | S | 9 | 7 | 2 | 0.0 | 0.0 | 1 | 0 | 0 | 0 | 0 | 0 | 0 | 0 | 0 | 0 | 0 | 0 | 0 | 0 0 | 0 | 0 | 0 | 0 | L | 10-15 |
| 10/01 | Chiefs | S | 13 | 10 | 3 | 0.0 | 0.0 | 2 | 4 | 1 | 0 | 0 | 0 | 0 | 2 | 0 | 0 | 0 | 0 | 0 | 0 0 | 0 | 0 | 0 | 0 | L | 20-23 |
| 10/08 | at Broncos | S | 9 | 5 | 4 | 2.0 | 10.0 | 1 | 8 | 3 | 0 | 0 | 0 | 0 | 0 | 1 | 0 | 0 | 0 | 0 | 0 0 | 0 | 0 | 0 | 0 | W | 31-21 |
| 10/15 | Eagles | S | 12 | 9 | 3 | 0.0 | 0.0 | 1 | 6 | 0 | 0 | 0 | 0 | 0 | 1 | 0 | 1 | 0 | 0 | 0 | 0 0 | 0 | 0 | 0 | 0 | W | 20-14 |
| 10/29 | at Giants | S | 11 | 8 | 3 | 0.0 | 0.0 | 2 | 5 | 0 | 0 | 0 | 0 | 0 | 1 | 0 | 0 | 0 | 0 | 0 | 0 0 | 0 | 0 | 0 | 0 | W | 13-10+ |
| 11/06 | Chargers | S | 3 | 2 | 1 | 0.0 | 0.0 | 1 | 2 | 0 | 0 | 0 | 0 | 0 | 0 | 0 | 0 | 0 | 0 | 0 | 0 0 | 0 | 0 | 0 | 0 | L | 6-27 |
| 11/12 | at Raiders | S | 7 | 4 | 3 | 0.0 | 0.0 | 1 | 4 | 0 | 0 | 0 | 0 | 0 | 0 | 0 | 0 | 0 | 0 | 0 | 0 0 | 0 | 0 | 0 | 0 | L | 12-16 |
| 11/19 | at Bills | S | 10 | 6 | 4 | 0.0 | 0.0 | 1 | 3 | 0 | 0 | 0 | 0 | 0 | 0 | 0 | 0 | 0 | 0 | 0 | 0 0 | 0 | 0 | 0 | 0 | L | 6-32 |
| 11/24 | Dolphins | S | 5 | 2 | 3 | 0.0 | 0.0 | 0 | 0 | 0 | 0 | 0 | 0 | 0 | 0 | 0 | 0 | 0 | 0 | 0 | 0 0 | 0 | 0 | 0 | 0 | L | 13-34 |
| 12/03 | Falcons | S | 9 | 4 | 5 | 0.0 | 0.0 | 1 | 1 | 0 | 0 | 0 | 0 | 0 | 0 | 0 | 0 | 0 | 0 | 0 | 0 0 | 0 | 0 | 0 | 0 | L | 8-13 |
| 12/10 | Texans | S | 5 | 3 | 2 | 0.0 | 0.0 | 1 | 2 | 0 | 0 | 0 | 0 | 0 | 1 | 0 | 0 | 0 | 0 | 0 | 0 0 | 0 | 0 | 0 | 0 | W | 30-6 |
| 12/17 | at Dolphins | S | 6 | 4 | 2 | 0.0 | 0.0 | 0 | 0 | 0 | 0 | 0 | 0 | 0 | 1 | 0 | 0 | 0 | 0 | 0 | 0 0 | 0 | 0 | 0 | 0 | L | 0-30 |
| 12/24 | Commanders | S | 8 | 6 | 2 | 0.0 | 0.0 | 2 | 6 | 0 | 1 | 11 | 11 | 0 | 2 | 0 | 0 | 0 | 0 | 0 | 0 0 | 0 | 0 | 0 | 0 | W | 30-28 |
| 12/28 | at Browns | S | 7 | 5 | 2 | 0.0 | 0.0 | 0 | 0 | 0 | 0 | 0 | 0 | 0 | 0 | 1 | 0 | 0 | 0 | 0 | 0 0 | 0 | 0 | 0 | 0 | L | 20-37 |
| 01/07 | at Patriots | S | 8 | 4 | 4 | 0.0 | 0.0 | 0 | 0 | 0 | 0 | 0 | 0 | 0 | 0 | 0 | 0 | 0 | 0 | 0 | 0 0 | 0 | 0 | 0 | 0 | W | 17-3 |
| 2023 TO | TALS | 17-17 | 139 | 95 | 44 | 2.0 | 10.0 | 15 | 41 | 4 | 1 | 11 | 11 | 0 | 10 | 2 | 1 | 0 | 0 | 0 | 0 0 | 0 | 0 | 0 | 0 | 7-10 | |







ET5

TAKEOFF

- » Sixth-year defensive lineman who was selected by the New York Jets in the first round (third overall) of the 2019 NFL Draft.
- In 74 career games (70 starts) for the Jets (2019-present), has registered 253 tackles, 44 tackles for loss, 33.0 sacks, 80 quarterback hits, 194 QB pressures, one interception, 14 passes defensed, five forced fumbles, and three fumble recoveries.
 Selected to the Pro Bowl (2022) and named First Team All-Pro (2022), he has earned 2022 Curtis Martin Team Most Valuable Player
- Selected to the Pro Bowl (2022) and named First Team All-Pro (2022), he has earned 2022 Curtis Martin Team Most Valuable Player (teammates), 2021 Marty Lyons Community Service Award (community relations staff), and consecutive (2021-22) Kyle Clifton "Good Guy" Award (by Jets staff) As selected as the team's nominee for the 2021 Walter Payton Man of the Year.
 Since entering the League (2019), has produced 0.48 sacks per game and 1.09 quarterback hits per game as an interior pass rusher,
- Since entering the League (2019), has produced 0.48 sacks per game and 1.09 quarterback hits per game as an interior pass rusher, both in the top five in League among players with at least 50 games played Of the other five players in either top five (Jonathan Allen, DeForest Buckner, Aaron Donald, Cameron Heyward, and Chris Jones), his stop percentage of 6.9% is the highest and his stuff percentage of 4.7% is second.

ETS.

FLIGHT PATH

2023 • JETS • GP|GS|DNP|IA: 17|17|0|0

Started every game • Recorded 62 tackles, 11 tackles for loss, 5.5 sacks, 20 quarterback hits, 70 QB pressures, one interception, three passes defensed, one forced fumble, and one fumble recovery • Tied his single-game career-high seven QB pressures Week Three vs. NE • Named to the 2023 Pro Bowl.

2022 • JETS • 16|16|0|1

First team All-Pro who was selected to his first Pro Bowl, he was recognized by his teammates as the Curtis Martin Team Most Valuable Player and by the Jets staff as the Kyle Clifton "Good Guy" Award winner • Started all 16 games he appeared in as part of a defense that finished fourth in total defense, allowing 4.8 yards per play, the second-best total in the NFL, and a pass rush that produced a 30.6% pressure rate, seventh-best in the League • Registered single-season best in nearly every category, finishing second among interior defensive linemen in sacks (12.0) and quarterback hits (49) • Added 55 tackles, 12 tackles for loss, 49 QB pressures, four passes defensed (all single-season highs) as well as a forced fumble and fumble recovery • Named AFC Defensive Player of the Month (October) and AFC Defensive Player of the Week (Week Six).

2021 • JETS • 15|15|0|0

A Pro Bowl alternate, he was recognized as the Jets' nominee for the Walter Payton Man of the Year and named the team's Marty Lyons Community Service Award winner and the Kyle Clifton "Good Guy" Award winner • Started all 15 games, missing two on reserve/COVID • Registered 53 tackles and co-led the team with 6.0 sacks, finishing second with seven tackles for loss, 12 quarterback hits and 25 QB pressures • Added three passes defensed to match his single-season best • Among the 54 NFL defensive linemen with 500+ snaps as an interior defender this season, ranked in the top 10 in the League in stop percentage (fifth), stuff percentage (t-seventh) and sack percentages (sixth), one of only two players in the top 10 in all three.

2020 • JETS • 13|13|0|1

Started all 13 games he played before he missed the final two weeks on injured reserve • Among all NFL defensive linemen with at least 500 snaps last season ranked first in tackle percentage (10.0%), stop percentage (7.1%), and stuff percentage (7.1%) according to Next Gen Stats • Produced single-season highs in tackles (55) and forced fumbles (two), with 7.0 sacks and three passes defensed • Became the seventh DL and only the second interior DL with a multi-sack game in the first 16 games of his career in team history when he recorded 2.0 sacks vs. SF (9/20).

2019 • JETS • 13|13|0|1

Appeared in 13 games (nine starts) as a part of the League's second-ranked run defense, allowing just 3.34 yards per carry, the lowest allowed by a Jets defense in a 16-game season • Registered 31 tackles, 2.5 sacks, a pass defensed, and a fumble recovery • Finished in the top five on the team in quarterback hits and recorded seven tackles for loss (according to coaches' stats) for a defense that produced a League-high 117 tackles for zero or negative gain.

OFF THE FIELD

BROS TO PROS: After Williams was selected by the Jets as the third-overall pick in the 2019 NFL Draft, his older brother, Quincy Williams, didn't have to wait long to hear his name called, selected by JAX in the third round • The Williams are just the fifth brother combination selected in the same draft since 2006, joining Terrell/Tremaine Edmunds (2018), Chris/David Carter (2011), Kenny/David Irons (2007) and Pat/Paul McQuistan (2006) • Additionally, the brothers became teammates in 2021, and joined Larry and Robert Woods (1975-1976) as the only brothers to play together with the Jets in the regular season.

In the Week Four matchup vs. TEN (10/03/21), both Williams recorded sacks, the first set of brothers to both record sacks for the same team in the same game, a feat they later duplicated in Week 12 at HST (11/28/21).

STATS PACK

SINGLÉ SEASON BESTS: Last season (2023), Pro Bowl defensive lineman Quinnen Williams recorded new career highs in tackles, run tackles for loss, quarterback pressures, as well as his first interception. Additionally, he was top five among all interior DL in tackles, run TFLs and pressures.

| | QUINNEN W | ILLIAMS NUMBERS AND RANKS | 2023 SEASON | |
|---------------|-----------|---------------------------|---------------------|--|
| Stat | No. | Previous High | 2023 Rank (Int. DL) | |
| Games | 17 | 16 (2022) | 1 of 52 | |
| Snaps | 742 | 665 (2022) | 7th | |
| Tackles | 62 | 55 (2022) ´ | t-5th | |
| Run TFLs | 7 | 4 (2022) | t-3rd | |
| Pressures | 70 | 49 (2022) | 1st | |
| Interceptions | 1 | ` ' | 1 of 5 | |

(according to TruMedia)

PRESSURE UPFRONT: Williams finished the 2023 season with 70 quarterback pressures, tied for 15th in the League and the most by a Jet in the NGS era (since 2016).

Additionally, Williams' pressure rate (min. 300 interior pass rush snaps) of 16.4% in 2023 was the third-best in NGS history behind only Aaron Donald in the 2018 and 2019 seasons, one of which Donald was named Defensive Player of the Year.

| | HIGHEST INTERIOR PRESSURE RATE SINCE 2016 | | | | | | | | | | | | |
|------------------|---|------|-------|-------|-------|--|--|--|--|--|--|--|--|
| Player | Team | Year | Snaps | Press | Pct. | | | | | | | | |
| Aaron Donald | LAR | 2018 | 533 | 104 | 19.5% | | | | | | | | |
| Aaron Donald | LAR | 2019 | 420 | 70 | 16.7% | | | | | | | | |
| Quinnen Williams | Jets | 2023 | 408 | 67 | 16.4% | | | | | | | | |
| Aaron Donald | LAR | 2017 | 433 | 71 | 16.4% | | | | | | | | |
| Chris Jones | KC | 2018 | 420 | 67 | 16.0% | | | | | | | | |

(according to TruMedia)

In 2023, Williams tied for the seventh-most games with 5+ QB pressures (nine). Williams and Aaron Donald were the only interior defensive linemen on the list.

AGAINST THE RUN: In 2023, Williams was one of 20 players with at least 100 pass rush snaps and 100 run defense snaps to post a 10+ stop percentage against the run (13.41%) and a 15+ pressure percentage (16.09%) against the pass.

Additionally, among interior defensive linemen, his 17 stuffs against the run last season were tied for the second-most, while his stuff rate of 5.8% was the sixth-best among those with at least 100 run defense snaps. He is the only player that appears in the top 10 in both stuff rate and pressure rate among interior linemen.

| | QUINNEN WILLIAMS' NFL REGULAR SEASON DEFENSIVE STATISTICS | | | | | | | | | | | | | | | | | | | | | | | | | | |
|--------|---|----|----|-----|-----|----|-----|------|------|-------|-----|----|-------|-----|-----|----|----|------|-----|-----|----|---|----|------|----|-----|---|
| | | | | | | | ΤĄ | CKLE | S | | | I۱ | ITERC | EPT | ONS | | | 0. F | UMB | | | | ST | | | MIS | C |
| DATE | TEAM | GP | GS | TK | S | Α | TFL | YDS | SK | YDS | QBH | NO | YDS | LG | TD | PD | FF | FR | TD | YDS | TK | S | Α | FF I | FR | S | Α |
| 2019 | Jets | 13 | 9 | 28 | 15 | 13 | 4 | 22 | 2.5 | 16.0 | 6 | 0 | 0 | 0 | 0 | 1 | 0 | 1 | 0 | 0 | 0 | 0 | 0 | 0 | 0 | 0 | 0 |
| 2020 | Jets | 13 | 13 | 55 | 32 | 23 | 10 | 44 | 7.0 | 48.5 | 14 | 0 | 0 | 0 | 0 | 3 | 2 | 0 | 0 | 0 | 0 | 0 | 0 | 0 | 0 | 0 | 0 |
| 2021 | Jets | 15 | 15 | 53 | 36 | 17 | 7 | 43 | 6.0 | 50.0 | 12 | 0 | 0 | 0 | 0 | 3 | 0 | 0 | 0 | 0 | 0 | 0 | 0 | 0 | 0 | 0 | 0 |
| 2022 | Jets | 16 | 16 | 55 | 35 | 20 | 12 | 83 | 12.0 | 98.5 | 28 | 0 | 0 | 0 | 0 | 4 | 2 | 1 | 0 | 12 | 0 | 0 | 0 | 0 | 0 | 0 | 0 |
| 2023 | Jets | 17 | 17 | 62 | 39 | 23 | 11 | 53 | 5.5 | 45.0 | 20 | 1 | 7 | 7 | 0 | 3 | 1 | 1 | 0 | 0 | 0 | 0 | 0 | 0 | 0 | 0 | 0 |
| NFL TO | TALS | 74 | 70 | 253 | 157 | 96 | 44 | 245 | 33.0 | 258.0 | 80 | 1 | 7 | 7 | 0 | 14 | 5 | 3 | 0 | 12 | 0 | 0 | 0 | 0 | 0 | 0 | 0 |

2023 GAME-BY-GAME REGULAR-SEASON STATISTICS (JETS)

| TACKLES INTERCEPTIONS O. FUMB ST MISC | | | | | | | | | | | | | | | | | | | | | | | | | | | |
|---------------------------------------|-------------|-------|----|----|----|-----|-------|-----|-----|-----|-----|------|--------|-----|----|----|------|----|-----|----|-----|----|----|------|----|------|--------|
| | | | | | | ΙA | CKLES |) | | | IIN | HEKU | 37 III | 0N2 | | | U. F | | | | S | | | IVII | SU | | |
| DATE | OPPONENT | P/S | TK | S | A | SK | YDS | TFL | YDS | QBH | NO | YDS | LG | TD | PD | FF | FR | TD | YDS | TK | S A | FF | FR | S | A | W/L | SCORE |
| 09/11 | Bills | S | 5 | 2 | 3 | 0.0 | 0.0 | 1 | 5 | 1 | 0 | 0 | 0 | 0 | 0 | 0 | 1 | 0 | 0 | 0 | 0 0 | 0 | 0 | 0 | 0 | W | 22-16+ |
| 09/17 | at Cowboys | S | 6 | 5 | 1 | 0.0 | 0.0 | 2 | 4 | 0 | 0 | 0 | 0 | 0 | 0 | 0 | 0 | 0 | 0 | 0 | 0 0 | 0 | 0 | 0 | 0 | L | 10-30 |
| 09/24 | Patriots | S | 1 | 1 | 0 | 0.0 | 0.0 | 0 | 0 | 3 | 0 | 0 | 0 | 0 | 1 | 0 | 0 | 0 | 0 | 0 | 0 0 | 0 | 0 | 0 | 0 | L | 10-15 |
| 10/01 | Chiefs | S | 4 | 3 | 1 | 0.5 | 3.0 | 0 | 0 | 2 | 0 | 0 | 0 | 0 | 0 | 0 | 0 | 0 | 0 | 0 | 0 0 | 0 | 0 | 0 | 0 | L | 20-23 |
| 10/08 | at Broncos | S | 1 | 1 | 0 | 0.0 | 0.0 | 0 | 0 | 0 | 0 | 0 | 0 | 0 | 0 | 0 | 0 | 0 | 0 | 0 | 0 0 | 0 | 0 | 0 | 0 | W | 31-21 |
| 10/15 | Eagles | S | 2 | 1 | 1 | 0.0 | 0.0 | 0 | 0 | 0 | 1 | 7 | 7 | 0 | 1 | 0 | 0 | 0 | 0 | 0 | 0 0 | 0 | 0 | 0 | 0 | W | 20-14 |
| 10/29 | at Giants | S | 7 | 5 | 2 | 0.0 | 0.0 | 1 | 4 | 1 | 0 | 0 | 0 | 0 | 0 | 0 | 0 | 0 | 0 | 0 | 0 0 | 0 | 0 | 0 | 0 | W | 13-10+ |
| 11/06 | Chargers | S | 2 | 1 | 1 | 0.0 | 0.0 | 0 | 0 | 1 | 0 | 0 | 0 | 0 | 0 | 0 | 0 | 0 | 0 | 0 | 0 0 | 0 | 0 | 0 | 0 | L | 6-27 |
| 11/12 | at Raiders | S | 4 | 2 | 2 | 0.5 | 4.0 | 1 | 3 | 3 | 0 | 0 | 0 | 0 | 1 | 0 | 0 | 0 | 0 | 0 | 0 0 | 0 | 0 | 0 | 0 | L | 12-16 |
| 11/19 | at Bills | S | 6 | 2 | 4 | 1.0 | 12.0 | 2 | 13 | 1 | 0 | 0 | 0 | 0 | 0 | 0 | 0 | 0 | 0 | 0 | 0 0 | 0 | 0 | 0 | 0 | L | 6-32 |
| 11/24 | Dolphins | S | 6 | 3 | 3 | 0.0 | 0.0 | 0 | 0 | 0 | 0 | 0 | 0 | 0 | 0 | 0 | 0 | 0 | 0 | 0 | 0 0 | 0 | 0 | 0 | 0 | L | 13-34 |
| 12/03 | Falcons | S | 4 | 3 | 1 | 0.0 | 0.0 | 0 | 0 | 2 | 0 | 0 | 0 | 0 | 0 | 1 | 0 | 0 | 0 | 0 | 0 0 | 0 | 0 | 0 | 0 | L | 8-13 |
| 12/10 | Texans | S | 3 | 2 | 1 | 1.0 | 6.0 | 1 | 6 | 2 | 0 | 0 | 0 | 0 | 0 | 0 | 0 | 0 | 0 | 0 | 0 0 | 0 | 0 | 0 | 0 | W | 30-6 |
| 12/17 | at Dolphins | S | 3 | 2 | 1 | 0.5 | 4.0 | 0 | 0 | 2 | 0 | 0 | 0 | 0 | 0 | 0 | 0 | 0 | 0 | 0 | 0 0 | 0 | 0 | 0 | 0 | L | 0-30 |
| 12/24 | Commanders | S | 2 | 2 | 0 | 0.0 | 0.0 | 0 | 0 | 0 | 0 | 0 | 0 | 0 | 0 | 0 | 0 | 0 | 0 | 0 | 0 0 | 0 | 0 | 0 | 0 | W | 30-28 |
| 12/28 | at Browns | S | 3 | 2 | 1 | 0.0 | 0.0 | 1 | 2 | 0 | 0 | 0 | 0 | 0 | 0 | 0 | 0 | 0 | 0 | 0 | 0 0 | 0 | 0 | 0 | 0 | L | 20-37 |
| 01/07 | at Patriots | S | 3 | 2 | 1 | 2.0 | 16.0 | 2 | 16 | 2 | 0 | 0 | 0 | 0 | 0 | 0 | 0 | 0 | 0 | 0 | 0 0 | 0 | 0 | 0 | 0 | W | 17-3 |
| 2023 TO | TALS | 17-17 | 62 | 39 | 23 | 5.5 | 45.0 | 11 | 53 | 20 | 1 | 7 | 7 | 0 | 3 | 1 | 1 | 0 | 0 | 0 | 0 0 | 0 | 0 | 0 | 0 | 7-10 | |







ETS

TAKEOFF

- » Third-year wide receiver selected by the New York Jets in the first round (10th overall) of the 2022 NFL Draft.
- » In 34 career games (29 starts), all with the Jets (2022-23), totaled 2,145 yards receiving and seven touchdowns on 178 receptions, becoming the first player in franchise history to record 1,000+ receiving yards in each of his first two seasons.
- » Earned Offensive Rookie of the Year during his rookie season (2022) after leading all rookie receivers in receptions (83) and receiving yards (1,103).

2023 • Jets • GP|GS|DNP|IA: 17|17|0|0

FLIGHT PATH

Started every game • Recorded 1,042 yards and three touchdowns on 95 receptions • Became the fastest Jets player to reach 100 career receptions, doing so in 21 games, in addition to becoming the fasted player to reach 150 receptions • Most receiving yards through two seasons in Jets history • Became the ninth player in NFL history to record 80+ catches in each of their first two seasons, in addition to becoming the third player in Jets history to record back-to-back 80+ reception seasons • Became the 16th player in NFL history to record 1,000+ yards in each of his first two seasons.

2022 • Jets • 17|12|0|0

Named 2022 Offensive Rookie of the Year - the first OROY in franchise history - and was a Pro Bowl alternate • Appeared in 17 games (12 starts) • Became the first Jets rookie with 1,000 yards receiving, the 23rd rookie in the NFL to do so since 1970, while his total of 1,103 yards was the 10th-highest by a rookie since the merger • Recorded 95+ yards in five games, one of 14 players to do so in 2022, and was the only Jets rookie to record multiple 100+ yard receiving games in the first eight weeks of the season • Led all rookies and set team rookie records in receiving yards (1,103), receptions (83), and explosive receptions (21) • His four receiving touchdowns were also the most on the team.

JETS.

OFF THE FIELD

BASKÉTBALL IN HIS BLOOD: His father, Kenny, finished his career at Davidson as the school's seventh all-time leading scorer. Wilson was an All-Central Texas selection in basketball, after averaging 21 points per game at Lake Travis (TX) HS.

CHILDHOOD TEAMMATES: Growing up with current New York Mets third baseman Brett Baty, also a first-round pick (2019), the pair started as teammates on the Lake Travis Cavaliers youth football team and were multi-sport athletes at Lake Travis (TX) HS • Wilson was named the area's Male Athlete of the Year (2017) by the Austin American-Statesman, an award Baty won the following year.

"Garrett was one of the best basketball players I've ever seen, too," Baty told SNY.tv. "If he chose basketball, no doubt he'd be in the NBA right now."

"I'm confident he would've been in the NFL as a quarterback," Wilson said of Baty. "He was that good. He says he was just throwing it up to me, but the bombs he was throwing were 45, 50 yards and we were in sixth grade."

STATS PACK

1,000+ RECEIVING YARDS: Wide receiver Garrett Wilson surpassed 1,000 receiving yards on the season in 2023, making him the first wide receiver in Jets history and the 16th player in NFL history to record at least 1,000 yards in each of his first two seasons.

80+ RECEPTION SEASONS: With his 93 receptions in 2023 and 83 in 2022, Wilson became just the third player in franchise history to record back-to-back seasons with 80+ receptions and the ninth player in NFL history to record 80+ catches in each of his first two seasons.

| 80+ RECEPTIONS IN EA | 80+ RECEPTIONS IN EACH OF FIRST TWO SEASONS SINCE 1980 | | | | | | | | | | | | |
|-------------------------|--|---------|--|--|--|--|--|--|--|--|--|--|--|
| Name | Team | Seasons | | | | | | | | | | | |
| Garrett Wilson | Jets | 2022-23 | | | | | | | | | | | |
| Ja'Marr Chase | CIN | 2021-22 | | | | | | | | | | | |
| Amon-Ra St. Brown | DET | 2021-22 | | | | | | | | | | | |
| Justin Jefferson | MIN | 2020-21 | | | | | | | | | | | |
| Christian McCaffrey | CAR | 2017-18 | | | | | | | | | | | |
| Alvin Kamara | NO | 2017-18 | | | | | | | | | | | |
| Michael Thomas | NO | 2016-17 | | | | | | | | | | | |
| Odell Beckham Jr. | NYG | 2014-15 | | | | | | | | | | | |
| Jarvis Landry | MIA | 2014-15 | | | | | | | | | | | |
| (according to TruMedia) | | | | | | | | | | | | | |

FRANCHISE HISTORY: Additionally, Wilson's 93 receptions last season were the second-most receptions in a single season in Jets history. Wilson now owns two spots on the top 10 list.

| SINGLE-SEASON | RECEPTION LEADERS NEW YORK JETS | |
|------------------|-----------------------------------|------|
| Player | Year | Rec. |
| Brandon Marshall | 2015 | 109 |
| Garrett Wilson | 2023 | 93 |
| Al Toon | 2023 | 93 |
| Laveranues Coles | 2006 | 91 |
| Laveranues Coles | 2002 | 89 |
| Keyshawn Johnson | 1999 | 89 |
| Richie Johnson | 2000 | 88 |
| Al Toon | 1986 | 85 |
| Wayne Chrebet | 1996 | 84 |
| Keyshawn Johnson | 1998 | 83 |
| Garrett Wilson | 2022 | 83 |

(according to TruMedia)

| | GARRETT WILSON'S NFL REGULAR SEASON RUSHING/RECEIVING STATISTICS | | | | | | | | | | | | | |
|--------|--|----|----|-----|-------|-------|-----|----|-----|------|------|----|----|--|
| | | | | | RU | SHING | | | | | | | | |
| DATE | TEAM | GP | GS | NO. | YDS. | AVG. | LG | TD | NO. | YDS. | AVG. | LG | TD | |
| 2022 | Jets | 17 | 12 | 83 | 1,103 | 13.3 | 60 | 4 | 4 | 4 | 1.0 | 7 | 0 | |
| 2023 | Jets | 17 | 17 | 95 | 1,042 | 11.0 | 68t | 3 | 4 | 0 | 0.0 | 6 | 0 | |
| NFL TO | TALS | 34 | 29 | 178 | 2,145 | 12.1 | 68T | 7 | 8 | 4 | 0.5 | 7 | 0 | |

100-YARD RECEIVING GAMES (5): REGULAR SEASON


| TEAM | NO. | YDS. | AVG. | LG | TD |
|------------|--|---|---|---|---|
| at Browns | 8 | 102 | 12.8 | 31 | 2 |
| PATRIOTS | 6 | 115 | 19.2 | 54 | 0 |
| at Vikings | 8 | 162 | 20.3 | 60 | 0 |
| at Giants | 7 | 100 | 14.3 | 29 | 0 |
| TEXANS | 9 | 108 | 12.0 | 25 | 0 |
| | at Browns PATRIOTS at Vikings at Giants | at Browns 8 PATRIOTS 6 at Vikings 8 at Giants 7 | at Browns 8 102 PATRIOTS 6 115 at Vikings 8 162 at Giants 7 100 | at Browns 8 102 12.8 PATRIOTS 6 115 19.2 at Vikings 8 162 20.3 at Giants 7 100 14.3 | at Browns 8 102 12.8 31 PATRIOTS 6 115 19.2 54 at Vikings 8 162 20.3 60 at Giants 7 100 14.3 29 |

2023 GAME-BY-GAME REGULAR-SEASON STATISTICS (JETS)

| | | | | REC | EIVING | | 023100 | N O I MI | | HING | | | |
|---------|-------------|-------|-----|-------|--------|-----|--------|----------|------|------|----|--------|--------|
| DATE | OPPONENT | P/S | NO. | YDS. | AVG. | LG | TD | NO. | YDS. | AVG. | LG | TD W/L | SCORE |
| 09/11 | Bills | S | 5 | 34 | 6.8 | 14 | 1 | 0 | 0 | 0.0 | 0 | 0 W | 22-16+ |
| 09/17 | at Cowboys | S | 2 | 83 | 41.5 | 68t | 1 | 0 | 0 | 0.0 | 0 | 0 L | 10-30 |
| 09/24 | Patriots | S | 5 | 48 | 9.6 | 29 | 0 | 0 | 0 | 0.0 | 0 | 0 L | 10-15 |
| 10/01 | Chiefs | S | 9 | 60 | 6.7 | 14 | 0 | 0 | 0 | 0.0 | 0 | 0 L | 20-23 |
| 10/08 | at Broncos | S | 3 | 54 | 18.0 | 32 | 0 | 0 | 0 | 0.0 | 0 | 0 W | 31-21 |
| 10/15 | Eagles | S | 8 | 90 | 11.3 | 33 | 0 | 0 | 0 | 0.0 | 0 | 0 W | 20-14 |
| 10/29 | at Giants | S | 7 | 100 | 14.3 | 29 | 0 | 1 | 6 | 6.0 | 6 | 0 W | 13-10+ |
| 11/06 | Chargers | S | 7 | 80 | 11.4 | 31 | 0 | 0 | 0 | 0.0 | 0 | 0 L | 6-27 |
| 11/12 | at Raiders | S | 9 | 93 | 10.3 | 41 | 0 | 0 | 0 | 0.0 | 0 | 0 L | 12-16 |
| 11/19 | at Bills | S | 2 | 9 | 4.5 | 5 | 0 | 0 | 0 | 0.0 | 0 | 0 L | 6-32 |
| 11/24 | Dolphins | S | 7 | 44 | 6.3 | 11 | 1 | 0 | 0 | 0.0 | 0 | 0 L | 13-34 |
| 12/03 | Falcons | S | 3 | 50 | 16.7 | 31 | 0 | 0 | 0 | 0.0 | 0 | 0 L | 8-13 |
| 12/10 | Texans | S | 9 | 108 | 12.0 | 25 | 0 | 1 | 3 | 3.0 | 3 | 0 W | 30-6 |
| 12/17 | at Dolphins | S | 3 | 29 | 9.7 | 18 | 0 | 0 | 0 | 0.0 | 0 | 0 L | 0-30 |
| 12/24 | Commanders | S | 9 | 76 | 8.4 | 16 | 0 | 1 | -8 | -8.0 | -8 | 0 W | 30-28 |
| 12/28 | at Browns | S | 5 | 50 | 10.0 | 22 | 0 | 1 | -1 | -1.0 | -1 | 0 L | 20-37 |
| 01/07 | at Patriots | S | 2 | 34 | 17.0 | 30 | 0 | 0 | 0 | 0.0 | 0 | 0 W | 17-3 |
| 2023 TO | DTALS | 17-17 | 95 | 1,042 | 11.0 | 68T | 3 | 4 | 0 | 0.0 | 6 | 0 7-10 | |







IETS

TAKEOFF

- » Fourth-year tight end who signed with the New York Jets as an undrafted free agent (2021).
- » In 24 career games with the Jets (2021-present), has totaled 64 yards on four receptions Added five special teams tackles Spent time on the practice squad with the Jets (2021-22).
- » Pronounced: Ye-BOW-ah

2023 • Jets

FLIGHT PATH

2023 • Jets • GP|GS|DNP|IA: 5|0|0|0

Placed on reserve/injured prior to the start of the season • Activated before Week 14 vs. HST • Appeared in five games, recording two receptions for 28 yards.

2022 • Jets • 10|0|0|2

Appeared in 10 games after being elevated from the practice squad in Week Two • Registered four special teams tackles.

2021 • Jets • 9|0|0|0

Spent the first nine weeks on the practice squad before signing to the active roster in Week 10 • Appeared in nine games • Totaled 36 yards on two receptions.

ETS

OF NOTE

GRADUATE TRANSFER: As a graduate transfer from Temple to Mississippi, ranked second in receptions and receiving yards while his six touchdowns were tied for seventh among FBS tight ends.

SCHOOL RECORD: At Parkland (PA) HS, set school records for receptions (72) and receiving touchdowns in a season (14), while also establishing the mark for career receptions (119) • He was the first Parkland player to top 1,000 receiving yards in a season.

| KENNY YEBOAH'S NFL REGULAR SEASON RUSHING/RECEIVING STATISTICS | | | | | | | | | | | | | | |
|--|--|----|----|-------------------------------------|----|------|----|---|---|---|-----|---|---|--|
| RECEIVING RUSHING | | | | | | | | | | | | | | |
| DATE | TEAM | GP | GS | NO. YDS. AVG. LG TD NO. YDS. AVG. L | | | | | | | | | | |
| 2021 | Jets | 9 | 0 | 2 | 36 | 18.0 | 24 | 0 | 0 | 0 | 0.0 | 0 | 0 | |
| 2022 | Jets | 10 | 0 | 0 | 0 | 0.0 | 0 | 0 | 0 | 0 | 0.0 | 0 | 0 | |
| 2023 | Jets | 5 | 1 | 2 | 28 | 14.0 | 20 | 0 | 0 | 0 | 0.0 | 0 | 0 | |
| NFL TO | NFL TOTALS 24 1 4 64 16.0 24 0 0 0.0 0.0 0 | | | | | | | | | | | | | |



TAKEOFF

- > 13th-year kicker who entered the NFL as a sixth-round selection by LAR (2012).
- » Signéd with the New York Jets as a free agent during the 2022 offseason Re-signed with the team as an unrestricted free agent (2023).
- » In 184 career games for SL/LAR (2012-19), DAL (2020-21), and the Jets (2022-present), has scored 1,369 points, made 329 field goals, and 382 extra points Converted 83.1% of his field goals and 95.7% of his extra points Added nine special teams tackles.
- » Has appeared in four career postseason games, including Super Bowl LII Has scored 34 point, made nine field goals and seven extra points Converted 81.8% of his field goals and 100% of his extra points Added on special teams tackle in the Super Bowl, one of only five by a kicker in the Super Bowl since 2000.
- » His 329 made field goals are fifth-most among active players while his 48 makes of 50+ yards and three makes of 60+ yards rank sixth and second in NFL history respectively Has made 1.8 field goals a game for his career, the eight-best in NFL history and his 7.4 points per game are the 13th most among all kickers with at least 50 games Became the third-fastest kicker in NFL history to reach 250 field goals made, doing so in his 144th career game.
- » Pronounced: ZURR-line

JETS

FLIGHT PATH

2023 • Jets • GP|DNP|IA: 16|0|1

Appeared in 16 games • Made 35 of 38 field goals, 15 of 16 extra points, 12 field goals from 40+, and five from 50+ • Made five field goals and two extra points Week Five at DEN • Named AFC Special Teams Player of the Week for Week Five.

2022 • Jets • 17|0|0

Appeared in all 17 games, the first Jets kicker to play in 17 games in a regular season • Scored 118 points, his sixth consecutive season 100+ • Made 30 field goals and 28 extra points, converting 81.1% of his FGs and 96.6% of his XPs • At MIN (12/4), made a 60-yard field goal, the longest in franchise history and one of his six makes of 50+ yards, tied for the 10th most in the League • Added a tackle on special teams, his first since 2018.

2021 • DAL • 16|0|0 • 1

Appeared in 16 games for the third consecutive season • Connected on 29 of 35 filed goal attempts and 42 of 49 extra point attempts • Appeared in the postseason game and made his only field goal attempt and both extra point attempts.

2020 • DAL • 16|0|0

Appeared in 16 games for the second consecutive season • Made 34 of 41 field goal attempts and 33 of 36 extra point attempts • Connected on a 59-yard field goal vs. PHI (11/1), the third-longest field goal of his career • Was placed on the PUP list due to back surgery.

2019 • DAL • 16|0|0

Appeared in all 16 games • Connected on 24 of 33 field goals.

2018 • LAR • 11|0|0 • 3

Limited to 11 games after missing six weeks with and injury in the middle of the season • Connected on 27 of 31 field goals, including four of six from 50+ yards • Made his postseason debut, playing all three games including Super Bowl LIII • Made eight of 10 field goal attempts and all five extra point attempts.

2017 • LAR • 14|0|0

Named a First Team All-Pro, selected to the Pro Bowl and was Special Teams Player of the Month in both October and November • Appeared in 14 games, missing the final two games and the postseason after being placed on injured reserve (12/20) • Set single-season best in points (158), field goals (38 - tied for the second-most in the League), extra points (44), and field goal percenatge (95.0%).

2016 • LAR • 16|0|0

Appeared in 16 games • Connected on 19 of 22 field goal attempts.

2015 • SL • 16|0|0

Appeared in 14 games • Made 20 of 30 field goal attempts • Connected on a 61-yard field goal vs. MIN (11/8), the longest field goal of his career.

2014 • SL • 16|0|0

Appeared in 16 games • Connected on 24 of 30 field goal attempts.

2013 • SL • 16|0|0

Appeared in 16 games • Connected on 26 of 28 field goal attempts.

2012 • SL • 16|0|0

Appeared in 16 games • Connected on 23 of 31 field goal attempts • Connected on a 60-yard field goal vs. SEA (9/30), the second longest field goal of his career.

OF NOTE

GREG THE GRIFFON: Led the nation in field goals per game (2.30) and broke the NCAA and MIAA record with 21 consecutive field goals made • Set Western's record, with 23 field goals in a regular season and broke the school's record with a 58-yard field goal twice • He became Western's first MIAA Special Teams Player of the Year and was a three-time MIAA Special Teams Player of the Week honoree, the most by any player • He was the first Griffon kicker to be selected to the first team as a BSN First Team All-American • He led the nation with a .952 field goal percentage for any kicker with at least 12 attempts.

STATS PACK

FIÉLD GOAL PERCENTAGE: Named as a Pro Bowl alternate in 2023, kicker Greg Zuerlein finished last season (2023) tied for ninth in the League with a field goal percentage of 92.1%, making 35 field goals, tied for the second most. Of the top 10 kickers in field goal percentage, Zuerlein's average made field goal distance of 38.3 yards was the third highest.

| | FIELD GOAL PERCENTAGE 2023 SEASON | | | | | | | | | | | | | |
|------------------|-------------------------------------|-----|-----|------------|-------|--|--|--|--|--|--|--|--|--|
| Player | Team | FGA | FGM | Avg. Dist. | PCT | | | | | | | | | |
| Nick Folk | TEN | 30 | 29 | 37.31 | 96.7% | | | | | | | | | |
| Ka'imi Fairbairn | HST | 28 | 27 | 35.96 | 96.4% | | | | | | | | | |
| Brandon Aubrey | DAL | 38 | 36 | 37.92 | 94.7% | | | | | | | | | |
| Harrison Butker | KC | 35 | 33 | 37.70 | 94.3% | | | | | | | | | |
| Cameron Dicker | LAC | 33 | 31 | 39.35 | 93.9% | | | | | | | | | |
| Jake Elliott | PHI | 32 | 30 | 39.10 | 93.8% | | | | | | | | | |
| Chris Boswell | PIT | 31 | 29 | 37.31 | 93.5% | | | | | | | | | |
| Chase McLaughlin | TB | 31 | 29 | 37.97 | 93,5% | | | | | | | | | |
| Cairo Santos | CHI | 38 | 35 | 38.17 | 92.1% | | | | | | | | | |
| Greg Zuerlein | Jets | 38 | 35 | 38.34 | 92.1% | | | | | | | | | |

(according to TruMedia)

In franchise history, Zuerlein's 92.1% is the best all time, surpassing Nick Folk (2013) and Jason Myers (2018). Additionally, his 35 field goals made also set a team record, breaking Jim Turner's 1968 mark of 34.

COMING IN CLUTCH: Last season, Zuerlein converted all five attempted field goals during the last 2:00 or overtime of a game, becoming one of just two kickers in the NFL to do so (Younghoe Koo).

50+ YARD FIELD GOALS: With five made field goals from 50+ yards in 2023, Zuerlein recorded the sixth season of his career with at least five 50+ field goals made, including each of his seasons with the Jets (2022-23). He is tied for second among all players since 1970 with those six seasons, while his 49 field goals of 50+ are fifth most in the League and his 11 made as a Jet are second most in franchise history.

| TH FIVE 50+ FIELD GOALS MADE SI | NCE 1970 | |
|-----------------------------------|---|--|
| Team | Last | No. |
| ARZ | 2023 | 10 |
| Jets | 2023 | 6 |
| BLT | 2022 | 6 |
| JAX | 2023 | 5 |
| NYG | 2022 | 4 |
| | Team ARZ Jets BLT JAX | ARZ 2023 Jets 2023 BLT 2022 JAX 2023 |

(according to TruMedia)

| GREG ZUERLEIN'S NFL REGULAR SEASON KICKING STATISTICS | | | | | | | | | | | | | |
|---|---------|-----|-----|-----|------|----|-----|-----|-------|-----|-------|--|--|
| DATE | TEAM | GP | FGM | FGA | PCT. | LG | XP | XPA | PCT. | BLK | PTS | | |
| 2012 | Rams | 16 | 23 | 31 | 74.2 | 60 | 26 | 26 | 100.0 | 0 | 95 | | |
| 2013 | Rams | 16 | 26 | 28 | 92.9 | 54 | 34 | 34 | 100.0 | 0 | 112 | | |
| 2014 | Rams | 16 | 24 | 30 | 80.0 | 56 | 34 | 35 | 97.1 | 1 | 106 | | |
| 2015 | Rams | 14 | 20 | 30 | 66.7 | 61 | 26 | 28 | 92.9 | 3 | 86 | | |
| 2016 | Rams | 16 | 19 | 22 | 86.4 | 54 | 23 | 23 | 100.0 | 0 | 80 | | |
| 2017 | Rams | 14 | 38 | 40 | 95.0 | 56 | 44 | 46 | 95.7 | 0 | 158 | | |
| 2018 | Rams | 11 | 27 | 31 | 87.1 | 56 | 35 | 36 | 97.2 | 0 | 116 | | |
| 2019 | Rams | 16 | 24 | 33 | 72.7 | 58 | 42 | 42 | 100.0 | 1 | 114 | | |
| 2020 | Cowboys | 16 | 34 | 41 | 82.9 | 59 | 33 | 36 | 91.7 | 0 | 135 | | |
| 2021 | Cowboys | 16 | 29 | 35 | 82.9 | 56 | 42 | 48 | 87.5 | 0 | 129 | | |
| 2022 | Jets | 17 | 30 | 37 | 81.1 | 60 | 28 | 29 | 96.6 | 0 | 118 | | |
| 2023 | Jets | 16 | 35 | 38 | 92.1 | 55 | 15 | 16 | 93.8 | 1 | 120 | | |
| NFL TO | TALS | 184 | 329 | 396 | 83.1 | 61 | 382 | 399 | 95.7 | 6 | 1,369 | | |

| GREG ZUERLEIN'S NFL POSTSEASON KICKING STATISTICS | | | | | | | | | | | | | | | |
|---|---------|---|---|----|-------|----|---|---|-------|---|----|--|--|--|--|
| DATE | | | | | | | | | | | | | | | |
| 2017 | Rams | 0 | 0 | 0 | 0.0 | 0 | 0 | 0 | 0.0 | 0 | 0 | | | | |
| 2018 | Rams | 3 | 8 | 10 | 80.0 | 57 | 5 | 5 | 100.0 | 0 | 29 | | | | |
| 2021 | Cowboys | 1 | 1 | 1 | 100.0 | 51 | 2 | 2 | 100.0 | 0 | 5 | | | | |
| NFL TO | TALS | 4 | 9 | 11 | 81.8 | 57 | 7 | 7 | 100.0 | 0 | 34 | | | | |


| | GREG ZUERLEIN'S NFL REGULAR SEASON FIELD-GOAL ACCURACY STATISTICS | | | | | | | | | | | | | |
|--------|---|------|-------|-------|-------|---------|-------|--------|-------|-------|------|--|--|--|
| DATE | TEAM | 1-19 | PCT. | 20-29 | PCT. | 30-39 | PCT. | 40-49 | PCT. | 50+ | PCT. | | | |
| 2012 | Rams | 1-1 | 100.0 | 4-4 | 100.0 | 4-6 | 66.7 | 7-7 | 100.0 | 7-13 | 53.8 | | | |
| 2013 | Rams | 0-0 | 0.0 | 7-7 | 100.0 | 10-10 | 100.0 | 8-9 | 88.9 | 1-2 | 50.0 | | | |
| 2014 | Rams | 1-1 | 100.0 | 6-7 | 85.7 | 10-12 | 83.3 | 2-3 | 66.7 | 5-7 | 71.4 | | | |
| 2015 | Rams | 1-1 | 100.0 | 2-2 | 100.0 | 9-10 | 90.0 | 5-8 | 62.5 | 3-9 | 33.3 | | | |
| 2016 | Rams | 0-0 | 0.0 | 5-5 | 100.0 | 9-9 | 100.0 | 3-4 | 75.0 | 2-4 | 50.0 | | | |
| 2017 | Rams | 1-1 | 100.0 | 8-8 | 100.0 | 11-12 | 91.7 | 12-12 | 100.0 | 6-7 | 85.7 | | | |
| 2018 | Rams | 0-0 | 0.0 | 9-9 | 100.0 | 10-10 | 100.0 | 4-6 | 66.7 | 4-6 | 66.7 | | | |
| 2019 | Rams | 0-0 | 0.0 | 7-7 | 100.0 | 7-8 | 87.5 | 5-11 | 45.5 | 5-7 | 71.4 | | | |
| 2020 | Cowboys | 1-1 | 100.0 | 5-5 | 100.0 | 13-13 | 100.0 | 12-13 | 92.3 | 3-9 | 33.3 | | | |
| 2021 | Cowboys | 0-0 | 0.0 | 5-5 | 100.0 | 15-16 | 93.8 | 7-9 | 77.8 | 2-5 | 40.0 | | | |
| 2022 | Jets | 0-0 | 0.0 | 5-5 | 100.0 | 10-10 | 100.0 | 9-11 | 81.8 | 6-11 | 54.5 | | | |
| 2023 | Jets | 0-0 | 0.0 | 8-8 | 100.0 | 9-10 | 90.0 | 13-14 | 92.9 | 5-6 | 83.3 | | | |
| NFL TO | TALS | 5-5 | 100.0 | 71-72 | 98.6 | 117-126 | 92.9 | 87-107 | 81.3 | 49-86 | 57.0 | | | |

| GREG ZUERLEIN'S NFL POSTSEASON FIELD-GOAL ACCURACY STATISTICS | | | | | | | | | | | | | | | |
|---|--|-----|-----|-----|-------|-----|-------|-----|------|-----|-------|--|--|--|--|
| DATE | DATE TEAM 1-19 PCT. 20-29 PCT. 30-39 PCT. 40-49 PCT. 50+ F | | | | | | | | | | | | | | |
| 2017 | Rams | 0-0 | 0.0 | 0-0 | 0.0 | 0-0 | 0.0 | 0-0 | 0.0 | 0-0 | 0.0 | | | | |
| 2018 | Rams | 0-0 | 0.0 | 3-3 | 100.0 | 1-1 | 100.0 | 2-3 | 66.7 | 2-3 | 66.7 | | | | |
| 2021 | Cowboys | 0-0 | 0.0 | 0-0 | 0.0 | 0-0 | 0.0 | 0-0 | 0.0 | 1-1 | 100.0 | | | | |
| NFL TO | TALS | 0-0 | 0.0 | 3-3 | 100.0 | 1-1 | 100.0 | 2-3 | 66.7 | 3-4 | 75.0 | | | | |

2023 GAME-BY-GAME REGULAR-SEASON STATISTICS (JETS)

| | | | LULU UA | | MINIE HEU | OLAII OL | .AUUIN U | | | | | | |
|---------|-------------|----|---------|-----------|-----------|----------|------------|-----|-----------|-----|-----|------|--------|
| | | | | FIELD GOA | LS | | | EXT | RA POINTS | | | | |
| DATE | OPPONENT | | FGM | FGA | PCT | LG | XP | XPA | PCT | BLK | PTS | W/L | SCORE |
| 09/11 | Bills | Р | 3 | 3 | 100.0 | 43 | 1 | 1 | 100.0 | 0 | 10 | W | 22-16+ |
| 09/17 | at Cowboys | | | | | ON INA | CTIVE LIST | • | | | | L | 10-30 |
| 09/24 | Patriots | Р | 1 | 1 | 100.0 | 52 | 1 | 1 | 100.0 | 0 | 4 | L | 10-15 |
| 10/01 | Chiefs | Р | 1 | 2 | 50.0 | 31 | 1 | 1 | 100.0 | 0 | 4 | L | 20-23 |
| 10/08 | at Broncos | Р | 5 | 5 | 100.0 | 49 | 2 | 2 | 100.0 | 0 | 17 | W | 31-21 |
| 10/15 | Eagles | Р | 4 | 4 | 100.0 | 43 | 0 | 0 | 0.0 | 0 | 12 | W | 20-14 |
| 10/29 | at Giants | Р | 2 | 2 | 100.0 | 35 | 1 | 1 | 100.0 | 0 | 7 | W | 13-10+ |
| 11/06 | Chargers | Р | 2 | 2 | 100.0 | 47 | 0 | 0 | 0.0 | 0 | 6 | L | 6-27 |
| 11/12 | at Raiders | Р | 4 | 4 | 100.0 | 53 | 0 | 0 | 0.0 | 0 | 12 | L | 12-16 |
| 11/19 | at Bills | Р | 0 | 0 | 0.0 | 0 | 0 | 0 | 0.0 | 0 | 0 | L | 6-32 |
| 11/24 | Dolphins | Р | 0 | 0 | 0.0 | 0 | 1 | 2 | 50.0 | 0 | 1 | L | 13-34 |
| 12/03 | Falcons | Р | 2 | 2 | 100.0 | 46 | 0 | 0 | 0.0 | 0 | 6 | L | 8-13 |
| 12/10 | Texans | Р | 3 | 3 | 100.0 | 55 | 3 | 3 | 100.0 | 0 | 12 | W | 30-6 |
| 12/17 | at Dolphins | Р | 0 | 0 | 0.0 | 0 | 0 | 0 | 0.0 | 0 | 0 | L | 0-30 |
| 12/24 | Commanders | Р | 3 | 3 | 100.0 | 54 | 3 | 3 | 100.0 | 0 | 12 | W | 30-28 |
| 12/28 | at Browns | Р | 2 | 3 | 66.7 | 46 | 2 | 2 | 100.0 | 0 | 8 | L | 20-37 |
| 01/07 | at Patriots | Р | 3 | 4 | 75.0 | 40 | 0 | 0 | 0.0 | 0 | 9 | W | 17-3 |
| 2023 TO | DTALS | 16 | 35 | 38 | 92.1 | 55 | 15 | 16 | 93.8 | 0 | 120 | 7-10 | |





ZOZB SEASON IN REVIEW



NEW YORK JETS MEDIA INFORMATION

| Won 7, Lost 10 | | | | | | | | Rushing | | | No. | Yds | Avg | Long | TD |
|--|--------------------------|-------------------------------|----------------------|----------------------|---------------------|------------------|--------------------|------------------------------|------------------|-----------------|---------------------|--------------------|-----------------------|-----------------------|-------------------|
| Date | W/L | Scor | | | | pon | | B.Hall D.Cook | | | 223 67 | 994 214 | 4.5 3.2 | 83 14 | 5 0 |
| 9/11/2023 | W | 22 - 1 10 - 3 | | ¬+ | | ffalo | | Z.Wilson | | | 36 | 214 | 5.2 5.9 | 20 | 0 |
| 9/17/2023 9/24/2023 | L L | 10-3 | | | Dallas (Inglanc | | | I.Abanikanda | | | 22 | 70 | 3.2 | 12 | Ö |
| 10/01/2023 | L | 20-2 | 3 | Ka | nsās Ci | ity Ch | iefs | X.Gipson | | | 8 | 68 | 8.5 | 18 | 1 |
| 10/08/2023 10/15/2023 | W | 31 - 2 20-1 | | | Denver iladelph | | | T.Siemian M.Carter | | | 11 8 | 40 38 | 3.6 4.8 | 13 9 | 0 |
| 10/13/2023 | W | 13-1 | | | lew Yo | | | T.Boyle | | | 4 | 5 | 1.3 | 2 | Ö |
| 11/6/2023 | Ļ | 6-2 | | Los Ar | ngeles | Charg | jers | N.Bawden | | | 2 | 4 | 2.0 | 3 | 1 |
| 11/12/2023 11/19/2023 | L L | 12 - 1 6 - 3 | | at La | ıs Vega at Bu | | | A.Davis | | | 2 | 3 | 1.5 | 4 | 0 |
| 11/24/2023 | Ĺ | 13 - 3 | | | Miami | | | G.Wilson T.Conklin | | | 4 1 | 0 | 0.0 0.0 | 6 0 | 0 |
| 12/3/2023 | L | 8-1 | | | Atlant | | | Team | | | 388 | 1647 | 4.2 | 83 | 7 |
| 12/10/2023 12/17/2023 | W | 30 - 0 - 3 | _ | | Housto : Miami | | | Opponents | | | 517 | 2108 | 4.1 | 48t | 14 |
| 12/24/2023 | W | 28-2 | | shingto | | | | Receiving | | | No. | Yds | Avg | Long | TD |
| 12/28/2023 | L | 20 - 3 | | | eveland | | | G.Wilson | | | 95 | 1042 | 11.0 | 68t | 3 |
| 1/7/2024 | W | 17 - | 3 a | t New E | ngland | l Patr | iots | B.Hall | | | 76 | 591 | 7.8 | 50t | 4 |
| | I | New York . | | | Op | pon | | T.Conklin A.Lazard | | | 61 23 | 621 311 | 10.2 13.5 | 37 39 | 0 1 |
| Total First Downs | | | 260 | | | | 298 111 | X.Gipson | | | 21 | 229 | 10.9 | 36 | Ó |
| Rushing Passing | | | 77 156 | | | | 150 | J.Ruckert | | | 16 | 151 | 9.4 | 23 | Ō |
| Penalty | | | 27 | | | | 37 | D.Cook | | | 15 | 78 | 5.2 | 15 | 0 |
| 3rd Down: Made/Att | | | /235 | | | 90/ | | M.Carter | | | 15 | 68 | 4.5 | 10 | 0 |
| 3rd Down Pct. 4th Down: Made/Att | : | | 5.0% 7/29 | | | | '.2% '/16 | C.Uzomah I.Abanikanda | | | 8 7 | 58 43 | 7.3 6.1 | 19 13 | 1 0 |
| 4th Down Pct. | | 58 | 3.6% | | | 43 | .8% | J.Brownlee | | | 5 | 45 56 | 11.2 | 24 | 1 |
| Possession Avg. Total Net Yards | | | 9:01 566 | | | |):59 969 | R.Cobb | | | 5 | 39 | 7.8 | 15t | 1 |
| Avg. Per Game | | | 68.6 | | | | 9 2 .3 | N.Bawden | | | 3 | 21 | 7.0 | 8 | 0 |
| Total Plays | | | 053 | | | | 087 | K.Yeboah | | | 2 | 28 | 14.0 | 20 | 0 |
| Avg. Per Play Net Yards Rushing | | 4 | 4.3 1 647 | | | 7 | 4.6 108 | M.Taylor B.Echols | | | 2 1 | 13 18 | 6.5 18.0 | 7 18 | 0 |
| Avg. Per Game | | | 96.9 | | | | 24.0 | M.Hardman | | | 1 | 6 | 6.0 | 6 | 0 |
| Total Rushes | | _ | 388 | | | | 517 | I. Charles | | | Ö | Ö | 0 | Ö | Ö |
| Net Yards Passing Avg. Per Game | | | 2919 171.7 | | | | 861 58.3 | Team | | | | 3373 | 9.5 | 68t | 11 |
| Sacked/Yards Lost | | | 454 | | | 48/ | | Opponents | | | 313 | 3182 | 10.2 | 81t | 19 |
| Gross Yards | | | 3373 | | | | 200 | Interception | ıs | | No. | Yds | Avg | Long | TD |
| Attempts/Completic Completion Pct. | ons | 601/ 50 | 9.2% | | | 522/ 60 | .0% | J.Whitehead A.Davis | | | 4 3 | 6 66 | 1.5 22.0 | 6 51 | 0 |
| Had Intercepted | | | 15 | | | | 17 | T.Adams | | | 3 | 50 | 22.0 16.7 | 45 | 0 |
| Punts/Average | | | 48.8 41.8 | | | 93/4 | | J. Johnson | | | 1 | 37 | 37.0 | 37t | 1 |
| Net Punting Avg. Penalties/Yards | | 124/ | 41.8 '945 | | | 93/ | 10.4 780 | B.Echols | | | 1 | 30 | 30.0 | 30t | 1 |
| Fumbles/Ball Lost | | | 2/18 | | | | /10 | Q.Williams | | | 1 | 11 | 11.0 | 11 | 0 |
| Touchdowns | | | 22 7 | | | | 36 14 | Qu.Williams B.Hall | | | 1 1 | 7 5 | 7.0 5.0 | 7 5 | 0 |
| Rushing Passina | | | 11 | | | | 19 | C.Mosley | | | 1 | 0 | 0.0 | 0 | 0 |
| Returns | | | 4 | | | | 3 | D.Reed | | | 1 | 0 | 0.0 | Ö | Ö |
| Score By Periods | Q1 | Q2 Q | | Q4 | ОТ | | Pts | Team | | | 17 | 212 | 12.5 | 51 | 2 |
| Team | 47 | | 4 | 84 | 9 | | 268 | Opponents | | | 15 | 308 | 20.5 | . 99t | 2 |
| • • • | 100 | 125 5 | | 76 DAT | 0 | | 355 | Punting T.Morstead | No. 99 | Yds 4831 | Avg 48.8 | Net 41.8 | TB 8 | In Lg 36 62 | |
| Scoring G.Zuerlein | TD O | | | PAT 15/163! | FG 2 | | PTS 120 | Team | 99 | 4831 | 48.8 | 41.8 | 8 | 36 62 | |
| B.Hall | 9 | | | 0/0 | 0/0 | 1 | 56 | Opponents | 93 | 4140 | 44.5 | 40.4 | 3 | 32 65 | |
| G.Wilson | 3 | | | 0/0 | 0/0 | 0 | 18 | Punt Return | S | | Ret | FC | Yds | Avg Long | TD |
| X.Gipson R.Cobb | 2 1 | | | 0/0 0/0 | 0/0 0/0 | 0 1 | 12 8 | X.Gipson | | | 33 | 30 | 319 | 9.7 65t | 1 |
| N.Bawden | 1 | | 0 | 0/0 | 0/0 | Ó | 6 | D.Reed | | | 0 | 1 | 0 | 0.0 | 0 |
| J.Brownlee | 1 | 0 1 | Ō | 0/0 | 0/0 | 0 | 6 | Team Opponents | | | 33 48 | 31 28 | 319 535 | 9.7 65t 11.1 87t | 1 1 |
| B.Echols | 1 | | | 0/0 | 0/0 | 0 | 6 | Kickoff Retu | IKDE | | No. | Yds | _ | _ | TD |
| Br.Hall J.Johnson | 1 | | 1 1 | 0/0 0/0 | 0/0 0/0 | 0 | 6 6 | X.Gipson | 71.112 | | NO. 22 | 511 | Avg 23.2 | Long 34 | 0 |
| A.Lazard | 1 | | | 0/0 | 0/0 | ŏ | 6 | I.Abanikanda | | | 2 | 31 | 15.5 | 19 | Ö |
| C.Uzomah | 1 | | | 0/0 | 0/0 | 0 | 6 | Team | | | 24 | 542 | 22.6 | 34 | 0 |
| A.Seibert A.Davis | 0 | | 0 | 1/1 0/0 | 1/1 0/0 | 0 | 4 2 | Opponents | | | 8 | 123 | 15.4 | 25 | 0 |
| Z.Wilson | 0 | | 0 | 0/0 | 0/0 | 1 | 2 | Field Goals | | | 1-19 20 | | | 40-49 | 50+ |
| Team | 22 | | _ | 16/173 | | | 268 | G.Zuerlein | | | 0/0 | 8/8 | 9/10 | 13/ 14 | 5/6 |
| Opponents | 36 | | | 31/343 | 4/39 | 2 | 355 | A.Seibert Team | | | 0/ 0 0/ 0 | 0/0 8/8 | 1/ 1 10/ 11 | 0/ 0 13/ 14 | 0/0 5/6 |
| 2-Pt. Conversions: | | | | | | | | Opponents | | | 0/ 0 0/ 0 | | 10/ 11 4/ 16 | 6/8 | 7/ 8 |
| Sacks: B.Huff 10.0, J Thomas 5.0, J. Frankli | Johnson | 7.5, Q.Jeffer | son 6.0 | O.Willi | ams 5. | 5, S. | | Fumbles Los | | son 7, T | .Siemian | | | | |
| Holmes 1.0, A. Woods | 11-Myers 5 1.0. J. Wl | 3.5, vv. MCD0 nitehead 0.5 | . M.Cler | nons O. | .5. C.Mc | s 2.0, slev (| ر. 0.5. | Abanikanda 1 | | | | | | | |
| Team Sacks: 2.0, Tear | | | | | , | 5 | | Opponent Fu | ımble F | Recove | eries: A.D | Davis 3, J. | Johnson | 1, C. Mosley | 1, |
| 1 | | _ | | | | | | Q.Jefferson 1, | | | | | _ | | _ |
| Passing Z.Wilson | Att 368 | Cmp | Yds | Cmp9 60.19 | % Yds | | | TD TD% | In | | | Long | Sack 46/ | Lost R 340 | |
| Z.vviison T.Siemian | 368 153 | 221 86 | 2271 724 | 56.29 | | 6.2 4.7 | | 8 2.2% 2 1.3% | | | 1.9% 2.6% | 68t 30 | 46/ 8/ | 340 40 | 77.2 62.1 |
| T.Boyle | 77 | 48 | 360 | 62.39 | % | 4.7 | | 1 1.3% | | 4 5 | .2% | 36 | 9/ | 64 | 56.2 |
| T.Morstead A.Rodgers | 1 1 | 1 0 | 18 0 | 100.09 | | 18.0 | | 0 0.0% 0 0.0% | | |).0%).0% | 18 0 | 0/ 1/ | 0 10 | 118.8 39.6 |
| G.Wilson | 1 | 0 | 0 | 0.09 | % | 0.0 | | 0 0.0% | (| 0 0 | 0.0% | 0 | 0/ | 0 | 39.6 |
| Team Oppopents | 601 522 | | 3372 2197 | 59.29 | | 5.6 61 | | 11 1.8% 19 3.6% | 1: 1 | | 2.5% | 68t | 64/ 48/ | 454 221 | 70.5 76.0 |
| Opponents | 522 | 313 | 3182 | 60.09 | 70 | 6.1 | | 19 3.6% | 1 | , 3 | 3.3% | 81t | 48/ | 321 | 76.0 |

DEFENSIVE STATISTICS

| Player | Pos. | GP S | Snaps | Total | Solo | Asts | TFL | Sks | Yds (| QВН | QBP | INT | Yds | PD | FF | FR | Yds |
|----------------------------|------|------|-------|-------|------|------|-----|------|-------|-----|-----|-----|-----|----|----|----|-----|
| C.J. Mosley | LB | 17 | 1078 | 152 | 81 | 71 | 5 | 0.5 | 1.5 | 2 | 11 | 1 | - | 7 | 2 | 1 | - |
| Quincy Williams | LB | 17 | 1047 | 139 | 95 | 44 | 15 | 2.0 | 10 | 4 | 11 | 1 | 11 | 10 | 2 | 1 | - |
| Jordan Whitehead | S | 17 | 1028 | 97 | 65 | 32 | 3 | 0.5 | 6.5 | 1 | 2 | 4 | 6 | 9 | - | - | - |
| Tony Adams | S | 15 | 845 | 82 | 54 | 28 | 6 | - | - | - | 5 | 3 | 50 | 5 | - | - | - |
| D.J. Reed | CB | 15 | 951 | 76 | 62 | 14 | 2 | - | - | - | 2 | 1 | - | 9 | 1 | - | - |
| Quinnen Williams | DL | 17 | 742 | 62 | 39 | 23 | 11 | 5.5 | 45 | 20 | 70 | 1 | 7 | 3 | 1 | 1 | - |
| Sauce Gardner | CB | 16 | 1004 | 57 | 41 | 16 | 2 | - | - | - | - | - | - | 12 | 1 | - | - |
| Jermaine Johnson II | LB | 17 | 712 | 55 | 36 | 19 | 11 | 7.5 | 50 | 16 | 53 | 1 | 37 | 7 | 1 | 1 | - |
| Michael Carter II | CB | 15 | 647 | 50 | 37 | 13 | 1 | - | - | 1 | 6 | - | - | 9 | 1 | - | - |
| Jamien Sherwood | LB | 17 | 184 | 35 | 20 | 15 | 3 | - | - | - | 2 | - | - | 1 | 1 | - | - |
| Quinton Jefferson | DL | 14 | 447 | 34 | 13 | 21 | 4 | 6.0 | 20 | 13 | 23 | - | - | - | 1 | 1 | - |
| John Franklin-Myers | DL | 17 | 597 | 33 | 15 | 18 | 6 | 3.5 | 37.5 | 14 | 42 | - | - | 3 | - | - | - |
| Solomon Thomas | DL | 17 | 466 | 31 | 15 | 16 | 7 | 5.0 | 33 | 6 | 17 | - | - | 1 | - | - | - |
| Bryce Huff | DL | 17 | 460 | 29 | 19 | 10 | 10 | 10.0 | 63.5 | 21 | 68 | - | - | 1 | - | - | - |
| Micheal Clemons | DL | 16 | 353 | 27 | 14 | 13 | 2 | 0.5 | 4.5 | 1 | 13 | - | - | - | 1 | - | - |
| Ashtyn Davis | S | 17 | 213 | 25 | 14 | 11 | 3 | - | - | - | 1 | 3 | 66 | 8 | - | 2 | - |
| Adrian Amos ^{NWT} | S | 11 | 248 | 23 | 19 | 4 | - | - | - | - | - | - | - | 1 | - | - | - |
| Will McDonald IV | DL | 15 | 177 | 13 | 9 | 4 | 4 | 3.0 | 25.5 | 5 | 14 | - | - | - | 1 | - | - |
| Brandin Echols | CB | 14 | 133 | 9 | 6 | 3 | _ | - | - | - | _ | 1 | 30 | 2 | - | - | - |
| Bryce Hall | CB | 9 | 129 | 7 | 5 | 2 | _ | - | - | - | - | 1 | 5 | 2 | - | 1 | 39 |
| Al Woods | DL | 6 | 133 | 6 | 4 | 2 | 2 | 1.0 | 2 | 2 | 2 | - | - | - | - | - | - |
| Jalyn Holmes | DL | 5 | 78 | 5 | 3 | 2 | 1 | 1.0 | 5 | 1 | 2 | - | - | - | - | - | - |
| Carl Lawson | DL | 6 | 98 | 5 | 2 | 3 | - | _ | - | - | 2 | - | - | - | - | - | - |
| Bruce Hector | DL | 2 | 37 | 5 | 2 | 3 | 1 | - | - | - | - | - | - | - | - | - | - |
| Perrion Winfrey | DL | 1 | 11 | 3 | 1 | 2 | _ | - | - | - | - | - | - | - | - | - | - |
| Tanzel Smart | DL | 4 | 60 | 2 | 1 | 1 | _ | - | - | - | - | - | - | - | - | - | - |
| Tae Hayes | CB | 1 | 13 | 2 | 2 | 0 | - | _ | - | - | _ | - | - | - | - | - | - |
| Craig James ^{№™} | CB | 2 | 41 | 1 | 1 | 0 | - | _ | - | - | _ | - | - | 1 | - | - | - |
| Sam Eguavoen | LB | 15 | 12 | 1 | 1 | 0 | _ | - | - | - | _ | - | - | - | - | - | - |
| Chazz Surratt | LB | 14 | 9 | 1 | 0 | 1 | _ | - | - | - | _ | - | - | - | - | - | - |
| Team | - | - | - | - | - | _ | - | 2.0 | 17 | - | - | - | - | - | - | - | - |
| TOTALS | | | | 1,067 | 676 | 391 | 99 | 48.0 | 304.0 | 107 | 346 | 17 | 212 | 91 | 13 | 8 | 39 |

SPECIAL TEAMS STATISTICS SPECIAL TEAMS STATS

| ST Snaps | Totals | Tackles | Assists | Touchdowns: | 1 | X. Gipson vs. BUF (9/11) |
|------------|---|---|---|---|---|--|
| 391 | 12 | 9 | 3 | Blocked Punt: | 1 | J. Johnson vs. WAS (12/24) |
| 417 | 11 | 8 | 3 | Blocked Field Goal: | - | |
| 282 | 7 | 6 | 1 | Blocked FG Return: | - | |
| 233 | 7 | 6 | 1 | Blocked Extra Point: | - | |
| 260 | 5 | 3 | 2 | Forced Fumbles: | - | |
| 155 | 5 | 3 | 2 | Fumble Recoveries: | 1 | S. Eguavoen (10/8) |
| 303 | 3 | 2 | 1 | | 1 | A. Davis (12/24) |
| 147 | 2 | 2 | 0 | Successful Onside Kick: | - | |
| 114 | 2 | 1 | 1 | | | |
| 203 | 2 | 1 | 1 | ADDITION | 4 L | STATS |
| nverse 101 | 2 | 1 | 1 | Touchdowns: | 1 | B. Hall (Fum. Ret) at DEN (10/8) |
| 220 | 1 | 0 | 1 | Safety: | 3 | Penalty (B. Huff) vs. KC (10/1) |
| 184 | 1 | 1 | 0 | - | | Penalty (A. Woods) at DEN |
| | 60 | 43 | 17 | | | (10/8) |
| | (acc | cording to 1 | ru Media) | | | A. Davis vs. ATL (12/3) |
| | 417 282 233 260 155 303 147 114 203 onverse 101 220 | 391 12 417 11 282 7 233 7 260 5 155 5 303 3 147 2 114 2 203 2 onverse 101 2 220 1 184 1 | 391 12 9 417 11 8 282 7 6 233 7 6 260 5 3 155 5 3 303 3 2 147 2 2 114 2 1 203 2 1 onverse 101 2 1 220 1 0 184 1 1 | 391 12 9 3 417 11 8 3 282 7 6 1 233 7 6 1 260 5 3 2 155 5 3 2 303 3 2 1 147 2 2 0 114 2 1 1 203 2 1 1 onverse 101 2 1 1 220 1 0 1 184 1 0 | 391 12 9 3 Blocked Punt: 417 11 8 3 Blocked Field Goal: 282 7 6 1 Blocked FG Return: 233 7 6 1 Blocked Extra Point: 260 5 3 2 Forced Fumbles: 155 5 3 2 Fumble Recoveries: 303 3 2 1 147 2 2 0 Successful Onside Kick: 114 2 1 1 Successful Onside Kick: 114 2 1 1 ADDITION 10 184 1 1 0 60 43 17 | 391 12 9 3 Blocked Punt: 1 417 11 8 3 Blocked Field Goal: - 282 7 6 1 Blocked FG Return: - 233 7 6 1 Blocked Extra Point: - 260 5 3 2 Forced Fumbles: - 155 5 3 2 Fumble Recoveries: 1 303 3 2 1 1 147 2 2 0 Successful Onside Kick: - 114 2 1 1 ADDITIONAL 203 2 1 1 Touchdowns: 1 200 1 0 1 Safety: 3 184 1 1 0 60 43 17 |

KEY: TFL = Tackles for Loss, QH = Quarterback Hits, INT = Interception, PD = Pass Defensed, FF = Forced Fumbles, FR = Fumble Recovery, NWT = Not with Team

| No.Pos. | Name | 1 9/11 | | | 4 | | | | | | | | | 14 12/10 | | | | 18 | / | ME R | ROAD |
|----------------|--|--------------|--------------|-------------|--------------|-------------|--------------|--------------|----------|--------------|-----------|-----------|------------|-------------|-----------------|-------------|------------------|-------------|----------|-------------|-------------|
| 11011 031 | Hame | 3, 11 | 3, 17 | 3, 24 | 10, 1 | 10/0 | 10, 15 | 10,23 | 11,0 | 11/12 | 11,713 | 11/2- | 12/3 | 12, 10 | 12,17 | 12/27 | 12/20 | . 1, , | <u> </u> | | |
| 25 RB | Abanikanda, Israel | IA | IA | IA | IA | IA | IA | IA | IA | IA | X | DNP | DNP | X | X | X | X | X | 6 | | 8 0 |
| 22 S 0 S | Adams, Tony Amos, Adrian | S S | S X | IA S | IA S | S X | S X | S X | S X | S X | S X | S X | S N/A/T | S NWT | S .N.V.T | S NIVA/T | . S - N N N - | S -NNA/T | 15 11 | | 2 0 0 0 |
| 50 DL | Anae, Bradlee | | | | r/INJ | | | | r/INJ | r/INJ | | | r/INJ | | | | | r/INJ | 0 | | 0 0 |
| 39 CB | Barnes, Kalon | | NWT | | | PS | PS | PS | PS | PS | PS | PS | PS | PS | | | | NWT | 0 | | 0 8 |
| 53 LB | Barnes, Zaire | IA | IA | IA | IA | IA | IA | IA | Χ | Χ | IA | Χ | IA | IA | r/INJ | r/INJ | r/INJ | r/INJ | 3 | | 10 0 |
| 48 FB | Bawden, Nick | X | X | X | X | FB | X | X | X | FB | X | X | X | X | X | IA | PS* | PS* | 17 16 | 2 0 | 1 2 1 0 |
| 77 T 29 S | Becton, Mekhi Bernard-Converse, Jarrid- | RT r/PUF | RT Pr/PUI | LT Pr/PU | LT Pr/PU | LT Pr/Pl | LT JPr/Pl | LT JPIA | LT IA | LT IA | LT X | IA X | LT X | LT X | LT X | LT X | LT X | LT X | 16 8 | 16 0 0 0 | 1 0 3 0 |
| 7 QB | Boyle, Tim | PS | | | DNP | | | DNP | | DNP | X | QB | | NWT | | | | | 3 | | 0 1 |
| 32 DB | Brown, Anthony | NWT | NWT | NWT | NWT | NWT | NWT | NWT | NWT | NWT | NWT | NWT | PS | PS | PS | PS | PS | PS | 0 | 0 0 | 0 5 |
| 76 T | Brown, Duane | LT | LT | | r/INJ | | | | r/INJ | | r/INJ | | Х | Т | DNP | IA | | r/INJ | 6 | | 1 0 |
| 16 WR | Brownlee, Jason | IA | IA CB | IA | IA CB | IA CB | IA CB | X | IA | IA | X | WR | WR | IA CB | IA | WR | WR | | 6 14 | | 10 0 2 0 |
| 30 CB 32 RB | Carter II, Michael Carter, Michael | X | Х | X | Х | Х | Х | X | X X | X | IA NWT | IA NWT | X TVV/N | NWT | X NWT | CB NWT | CB NWT | X | 14 9 | | 2 0 0 0 |
| 19 WR | Charles, Irvin | ΙA | NWT | | PS | PS* | X | IA | X | X | X | X | X | Х | Х | X | X | Х | 11 | | 2 3 |
| 23 S | Clark, Chuck | r/INJ | r/INJ | r/INJ | r/INJ | r/INJ | r/INJ | r/INJ | r/INJ | r/INJ | r/INJ | r/INJ | r/INJ | r/INJ | r/INJ | r/INJ | r/INJ | r/INJ | 0 | 0 0 | 0 0 |
| 72 DL | Clemons, Micheal | Х | Χ | Х | Χ | Χ | IA | Χ | Χ | Χ | Χ | Χ | Х | X | DL | Х | Χ | Χ | 15 | | 1 0 |
| 18 WR | Cobb, Randall | X | X | WR | X | X | X | IA | IA | IA | IA | X | IA | X | X | IA | X | X | 11 | | 6 0 |
| 83 TE 33 RB | Conklin, Tyler Cook, Dalvin | TE X | TE X | TE X | TE X | TE X | X X | X | X X | X X | TE X | TE X | X | TE RB | TE X | TE X | TE DNP | TE NWT | 17 15 | | 0 0 0 0 |
| 21 S | Davis, Ashtyn | X | X | S | X | X | S | S | S | X | X | S | X | X | X | X | X | Х | 17 | | 0 0 |
| 38 S | Dean, Trey | PS | PS | PS | PS | PS | PS | PS | PS | PS | PS | PS | PS | PS | PS | PS | PS | PS | 0 | 0 0 | 0 17 |
| 64 DL | Deculus, Austin | | | | NWT | | | NWT | | | | IA | IA | IA | DNP | IA | IA | IA | 0 | | 3 0 |
| 26 CB 52 LB | Echols, Brandin Equavoen, Samuel | r/SUS PS* | S X PS* | X | X | IA X | IA X | X | X | X X | CB IA | X IA | X | X | X X | X X | X | X X | 12 15 | | 3 0 2 2 |
| 91 DL | Franklin-Myers, John | | DL P3 | DL | DL | DL | DL | DL | DL | DL | DL | DL | DL | DL | DL | DL | DL | DL | | | 0 0 |
| 1 CB | Gardner, Sauce | СВ | CB | CB | CB | CB | IA | CB | CB | CB | CB | CB | CB | CB | CB | CB | CB | CB | | 16 0 | 1 0 |
| 63 OL | Glaser, Chris | NWT | NWT | PS | DNP* | NWT | NWT | NWT | Χ | Χ | RG | NWT | | PS | PS | PS | PS | Χ | 4 | 1 1 | 0 7 |
| 82 WR | Gipson, Xavier | X | X | X | X | X | X | X | X | X | WR | X | X | X | X | WR | X | WR | 17 | | 0 0 |
| 40 CB 50 OL | Guidry, Javelin Gurman, Vitaliy | r/INJ | | | r/INJ NWT | | | | | | | | | | r/INJ T/A/IA | | | | 0 | | 0 0 0 1 |
| 20 RB | Hall, Breece | RB | RB | RB | RB | RB | RB | RB | RB | RB | RB | RB | RB | RB | RB | RB | RB | RB | | | 0 0 |
| 37 CB | Hall, Bryce | Χ | IA | IA | Χ | CB | CB | Χ | Χ | Χ | Χ | Χ | IA | IA | IA | IA | IA | IA | 10 | | 7 0 |
| 46 LB | Hall, Maalik | r/INJ | | | r/INJ | | | | r/INJ | r/INJ | | ., | r/INJ | | | r/INJ | | | 0 | | 0 0 |
| 62 OL | Hanson, Jacob | | | | NWT | | | NWT r/INJ | | PS ~/IN I | PS* | PS* | PS* | RG* | RG | RG | RG | r/INJ | 7 | | 0 6 0 0 |
| 34 CB 6 WR | Hardee, Justin Hardman Jr., Mecol | X P X | X | X | X X | IA | | | | | | | | X NWT | X NWT | X NWT | X TWM | X NWT | 11 5 | 0 0 | 1 0 |
| 27 CB | Hayes, Tae | | | | NWT | | PS | PS | PS | PS | PS | PS | PS | PS | PS | PS | PS | PS | Ō | | 0 11 |
| 98 DL | Hector, Bruce | NWT | NWT | NWT | NWT | NWT | NWT | NWT | PS | NWT | NWT | NWT | NWT | PS | PS | PS | PS* | Χ | 2 | 0 0 | 0 5 |
| 42 LS | Hennessy, Thomas | Х | Х | X | Х | X | X | X | X | X | X | X | X | X | X | X | X | X | 17 | | 0 0 |
| 97 DL 47 LB | Holmes, Jalyn Huff, Bryce | PS X | PS X | PS X | PS X | X 52 | NW I | NWT X | PS X | PS X | PS X | PS X | PS X | PS* X | PS* X | PS X | X | X X | 4 17 | | 0 12 0 0 |
| 31 CB | James, Craig | PS | PS | | NWT | | PS* | PS | PS | | NWT | | | | | | | NWT | 2 | | 0 9 |
| 70 DL | Jefferson, Quinton | | DL | DL | DL | DL | DL | DL | DL | DL | DL | DL | | DL | | | | | 14 | | 0 0 |
| 43 LB | Johnson, Caleb | PS | PS | PS | PS | PS | PS | PS | PS | | | | | | | | NWT | NWT | О | | 0 9 |
| 11 LB | Johnson, Jermaine | | LB | LB | LB | LB | LB | LB | LB | LB | LB | LB | LB | LB | LB | LB | LB | LB | | | 0 0 |
| 93 DL 36 S | Jones, Manny Jones, Tyreque | NVV I PS | PS | | PS | | | | | | | | | | | | | NWT | 0 | | 0 0 0 6 |
| 68 OL | Kelly, Dennis | | | | .NWT | | | PS | IA | X | | | | | | | | NWT | 2 | 0 0 | 1 2 |
| 81 TE | Kuntz, Zack | PS | PS | PS | PS | PS | PS | PS | PS | PS | PS | PS | PS | PS | PS | PS | DNP | | 1 | | 1 15 |
| 58 DL | Lawson, Carl | IA | Χ | Χ | Χ | IA | Χ | IA | IA | Χ | IA | IA | IA | IA | IA | Χ | IA | IA | 7 | | 10 0 |
| 10 WR | Lazard, Allen | WR | | | WR | | | | | WR | | | X | WR | | X | IA | IA | | | 1 1 |
| 41 LB 85 WR | McCrary-Ball, Marceli McCutcheon, Lance | | PS NWT | PS NWT | PS NWT | PS NWT | PS NWT | PS PS | PS PS | PS PS | PS* PS | PS PS | PS PS | PS PS | IA PS | PS* PS | PS PS | IA PS | 0 | | 2 16 0 9 |
| | McDonald IV, Will | X | IA | X | X | X | X | X | X | IA | X | X | X | X | X | X | X | X | 14 | | 3 0 |
| 60 C | McGovern, Connor | C | C | C | C | C | C | | | | | | | r/INJ | | | | | 7 | | 0 0 |
| 61 OL | Mitchell, Max | IA | IA | IA | Х | Χ | RT | RT | RG | RT | RT | RT | Χ | RT | IA | Х | Χ | Х | | | 4 0 |
| 33 CB | Moreland, Jimmy | | | | r/INJ | | | | | | | | | | | | | | 0 17 | | 0 0 |
| 5 P 57 LB | Morstead, Thomas Mosley, C.J. | X LB | X LB | X LB | X LB | X LB | X LB | X LB | X LB | X LB | X LB | X LB | X LB | X LB | X LB | X LB | X LB | X LB | 17 17 | | 0 0 0 0 |
| 45 LB | Nasirildeen, Hamsah | | | | | | | | | | | | | | | | | | 0 | | 0 0 |
| 65 OL | Newman, Xavier | NWT | NWT | NWT | NWT | PS | PS | PS* | PS* | RG* | PS | RG | NWT | PS | DNP | Χ | Χ | RG | 7 | 3 1 | 0 7 |
| | | | | | | | | | | | | | | | | | | | | | |

| | | - 1 | 2 | 3 | 4 | 5 | 6 | 8 | 9 | 10 | 11 | 12 | 13 | 14 | 15 | 16 | 17 | 18 | | | | | |
|--------|---------------------|--------|---------|---------|-------|---------|-------|-------|-------|-------|-------|-------|-------|-------|-------|-------------|-------|-------|----|-----|-----|-----|----|
| | | 11/400 | | | | | 6 | MI) | | | 1040 | 50 | | (*) | 55 | //// | | | H | OME | R | OAD | 7 |
| No. Po | s. Name | 9/11 | | | | 10/8 | | | | | | | | | | | | | GP | GS | DNP | IΑ | PS |
| | | | | | | | | | | | | | | | | | | | | | | | |
| 92 DL | Odenigbo, Ifeadi | r/IN_ | r/IN_ | l r/INJ | r/IN_ | J r/INJ | r/INJ | r/INJ | r/INJ | 0 | 0 | 0 (| 0 | 0 |
| 68 OL | Ogbuehi, Cedric | NW | [NW] | ΓPS | PS | NWT | NWT | NWT | NWT | NWT | NWT | NWT | NWT | NWT | NWT | NWT | NWT | NWT | 0 | 0 | 0 (|) | 2 |
| 62 OL | Pankey, Adam | PS | PS | PS | PS | NWT | NWT | NWT | NWT | NWT | NWT | NWT | NWT | NWT | NWT | NWT | NWT | NWT | 0 | 0 | 0 (|) | 4 |
| 31 RB | Patrick, Jacques | NW | [NW] | ΓNWT | NW | ΓNWT | NWT | NWT | NWT | 0 | 0 | 0 (|) | 0 |
| 64 OL | Poe, Jason | PS | PS | PS | PS | PS | PS | PS | NWT | NWT | NWT | 0 | 0 | 0 (| C | 7 |
| 4 CB | Reed, D.J. | CB | CB | CB | CB | IA | IA | CB | CB | CB | 15 | 15 | 0 2 | 2 | 0 |
| 8 QB | Rodgers, Aaron | QВ | r/IN_ | l r/INJ | r/IN_ | J r/INJ | IA | IA | IA | 1 | 1 | 0 3 | 3 | 0 |
| 89 TE | Ruckert, Jeremy | Χ | Χ | Χ | Χ | Χ | TE | TE | TE | Χ | Χ | TE | TE | Χ | TE | Χ | IA | r/INJ | 15 | 6 | 0 | 1 | 0 |
| 15 QB | Rypien, Brett | NW | [NW] | ΓNWΤ | NW | ΓNWΤ | NWT | DNP | IA | DNP | DNP | DNP | 0 | 0 | 4 ' | 1 | 0 |
| 71 OL | Schweitzer, Wes | Χ | X | IA | IA | Χ | Χ | RG | r/INJ | r/INJ | r/INJ | r/INJ | RG | r/INJ | r/INJ | r/INJ | r/INJ | r/INJ | 6 | 2 | 0 2 | 2 | 0 |
| 69 OL | Saffold, Rodger | NW | [NW] | ΓNWT | NW1 | ΓNWT | NWT | NWT | PS | PS | NWT | 0 | 0 | 0 (| C | 9 |
| 15 K | Seibert, Austin | NW | Г Х* | PS | NW | ΓNWT | NWT | PS | PS | 1 | 0 | 0 ' | 1 | 2 |
| 40 CB | Shelton, Nehemiah | PS | PS | PS | PS | NWT | NWT | NWT | NWT | NWT | NWT | NWT | NWT | NWT | NWT | NWT | PS | PS | 0 | 0 | 0 (|) | 6 |
| 44 LB | Sherwood, Jamien | Χ | Χ | Χ | Χ | Χ | Χ | Χ | Χ | LB | Χ | Χ | LB | Χ | Χ | Χ | Χ | LB | 17 | 4 | 0 (|) | 0 |
| 14 QB | Siemian, Trevor | NW | [NW] | ΓNWΤ | PS | PS | PS | PS | PS | PS | PS | DNP | Χ | DNP | Χ | QΒ | QΒ | QΒ | 5 | 3 | 2 (|) | 7 |
| 79 DL | Smart, Tanzel | PS | PS | NWT | PS | PS | PS | PS | X | Χ | Χ | PS* | PS | r/INJ | r/INJ | r/INJ | r/INJ | r/INJ | 5 | 0 | 0 (|) | 7 |
| 50 DL | Smith, Elerson | NW | [NW] | ΓNWT | NW | ΓNWT | Χ | PS | NWT | NWT | NWT | 0 | 0 | 0 (|) | 2 |
| 51 DL | Spencer, Marquiss | PS | PS | PS | PS | PS | PS | PS | PS | PS | PS | PS | PS | PS | PS | PS | PS | PS | 0 | 0 | 0 (|) | 16 |
| 55 LB | Surratt, Chazz | Χ | Χ | Χ | Χ | Χ | Χ | Χ | IA | IA | IA | Χ | Χ | Χ | Χ | Χ | Χ | Χ | 14 | 0 | 0 3 | 3 | 0 |
| 65 OL | Swoboda, Ryan | PS | PS | NWT | NW | ΓNWT | NWT | NWT | NWT | 0 | 0 | 0 (|) | 2 |
| 94 DL | Thomas, Solomon | Χ | Χ | Χ | Χ | Χ | Χ | Χ | Χ | Χ | Χ | Χ | Χ | Χ | Χ | DL | DL | DL | 17 | 3 | 0 (|) | 0 |
| 66 OL | Tippmann, Joe | Χ | Χ | RG | RG | RG | RG | IA | C | C | C | C | C | C | C | C | C | C | 15 | 13 | 0 ' | 1 | 0 |
| 78 G | Tomlinson, Laken | LG | LG | LG | LG | LG | LG | LG | LG | LG | LG | LG | LG | LG | LG | LG | LG | LG | 17 | 17 | 0 (|) | 0 |
| 54 T | Turner, Billy | Χ | Χ | Χ | Χ | Χ | Χ | Χ | RT | IA | IA | Χ | IA | Χ | RT | Χ | Χ | Χ | 15 | 2 | 0 3 | 3 | 0 |
| 87 TE | Uzomah, C.J. | TE | TE | Χ | TE | Χ | TE | TE | TE | TE | Χ | X | TE | r/INJ | r/INJ | r/INJ | r/INJ | r/INJ | 12 | 8 | 0 (|) | 0 |
| 35 RB | Valladay, Xazavian | PS | PS | PS | PS | PS | PS | PS | PS | PS | PS | PS | PS | PS | PS | PS | PS | PS | 0 | 0 | 0 (|) | 17 |
| 75 G | Vera-Tucker, Alijah | RG | RG | RT | RT | RT | r/INJ | r/INJ | r/INJ | 5 | 5 | 0 (|) | 0 |
| 67 T | Warren, Carter | r/IN_ | r/INJ | l r/INJ | r/IN_ | J r/INJ | DNP | Χ | DNP | Χ | Χ | LT | RT | IA | IΑ | RT | RT | RT | 8 | 4 | 2 2 | 2 | 0 |
| 3 S | Whitehead, Jordan | ı S | S | S | S | S | S | S | S | S | S | S | S | S | S | S | S | S | 16 | 16 | 0 (|) | 0 |
| 56 LB | Williams, Quincy | LB | LB | LB | LB | LB | LB | LB | LB | LB | LB | LB | LB | LB | LB | LB | LB | LB | 16 | 16 | 0 (|) | 0 |
| 95 DL | Williams, Quinnen | DL | DL | DL | DL | DL | DL | DL | DL | DL | DL | DL | DL | DL | DL | DL | DL | DL | 16 | 16 | 0 (|) | 0 |
| 17 WR | Wilson, Garrett | WR | WR | WR | WR | WR | WR | WR | WR | WR | WR | WR | WR | WR | WR | WR | WR | WR | 16 | 16 | 0 (|) | 0 |
| 2 QB | Wilson, Zach | Χ | QB | QΒ | QΒ | QΒ | QΒ | QΒ | QΒ | QΒ | QΒ | IA | IA | QΒ | QΒ | IA | IA | r/INJ | 12 | 11 | 0 4 | 4 | 0 |
| 92 DL | Winfrey, Perrion | NW | [NW] | TNWT | NW | ΓNWΤ | NWT | NWT | NWT | PS | PS | PS | PS* | r/INJ | r/INJ | r/INJ | r/INJ | r/INJ | 0 | 0 | 0 (| C | 4 |
| 96 DL | Woods, Al | Χ | Χ | Χ | IA | Χ | Χ | Χ | r/INJ | r/INJ | r/INJ | 6 | 0 | 0 ′ | 1 | 0 |
| 88 TE | Yeboah, Kenny | r/IN_ | l r/IN_ | l r/INJ | r/IN_ | J r/INJ | Χ | Χ | Χ | Χ | Χ | 5 | 0 | 0 (|) | 0 |
| 9 K | Zuerlein, Greg | Χ | IΑ | Χ | Χ | Χ | Χ | Χ | Χ | Χ | Χ | Χ | Χ | Χ | Χ | Χ | Χ | Χ | 16 | 0 | 0 ' | 1 | 0 |

PARTICIPATION KEY

| POSITION | Started |
|----------|--|
| X | Played |
| | Did Not Play |
| | Inactivé |
| PS | Practice Squad |
| * | Elevated from Practice Squad |
| | Not with Team |
| r/INJ | On Reserve/Injured List |
| | On Reserve/Physically Unable to Perform List |
| r/SUS | On Reserve/Suspended List |

|) | |
|-------|--------------------------|
| | $\underline{\mathbf{Y}}$ |
| | П |
| J | П |
| • | m |
| | ш |
|) | Z |
| ' | N |
| | ij |
| | C |
| | m |
| ' | ш |
| | N |
| | ĭ |
| | マ |
| | D |
| | J |
| | _ |
| i | _ |
| ı | Щ |
| | J |
| _ | ĺΛ |
| | AI |

| Opp. | Date | QВ | RB | ΤE | ₩R | ₩R | Æ | 5 | LG | n | RG | RT |
|---------------|---------|-----------|------|----------------------|-----------|----------|----------------------|--------|-----------|-----------------|----------------------------|-------------|
| vs. BUF | 9/11 | Rodgers | Hall | Uzomah | G. Wilson | Lazard | Conklin | Brown | Tomlinson | McGovern | McGovern Vera-TuckerBecton | Becton |
| at DAL | 9/17 | Z. Wilson | Hall | Uzomah | G. Wilson | Lazard | Conklin | Brown | Tomlinson | McGovern | Vera-TuckerBecton | Becton |
| vs. NE | 9/24 | Z. Wilson | Hall | Cobb wr | G. Wilson | Lazard | Conklin | Becton | Tomlinson | McGovern | Tippmann Vera-Tucker | Vera-Tucker |
| Vs. K∩ | 10/1 | Z. Wilson | Hall | Uzomah | G. Wilson | Lazard | Conklin | Becton | Tomlinson | McGovern | Tippmann | Vera-Tucker |
| at DEN | 10/8 | Z. Wilson | Hall | Bawden ^{FB} | G. Wilson | Lazard | Conklin | Becton | Tomlinson | McGovern | Tippmann | Vera-Tucker |
| vs. PHI | 10/15 | Z. Wilson | Hall | Uzomah | G. Wilson | Lazard | Ruckert | Becton | Tomlinson | McGovern | Tippmann Mitchell | Mitchell |
| at NYG | 10/29 | Z. Wilson | Hall | Uzomah | G. Wilson | Lazard | Ruckert | Becton | Tomlinson | McGovern | Schweitzer Mitchell | Mitchell |
| vs. LAC | 11/6 | Z. Wilson | Hall | Uzomah | G. Wilson | Lazard | Ruckert | Becton | Tomlinson | Tippmann | Mitchell | Turner |
| at LV | 11/12 | Z. Wilson | Hall | Uzomah | G. Wilson | Lazard | Bawden ^{FB} | Becton | Tomlinson | Tippmann | Newman | Mitchell |
| at BUF | 11/19 | Z. Wilson | Hall | Gipson ^{wr} | G. Wilson | Lazard | Conklin | Becton | Tomlinson | Tippmann | Glaser | Mitchell |
| vs. MIA | 11/24 | Boyle | Hall | Ruckert | G. Wilson | Brownlee | Conklin | Warren | Tomlinson | Tippmann | Newman | Mitchell |
| vs. ATL | 12/3 | Boyle | Hall | Ruckert | G. Wilson | Brownlee | Ruckert | Becton | Tomlinson | Tippmann | Schweitzer Warrer | Warren |
| vs. HST | 12/10 | Z. Wilson | Cook | Conklin | G. Wilson | Lazard | Brown [™] | Becton | Tomlinson | Tippmann | Hanson | Mitchell |
| at MIA 12/17 | 12/17 | Z. Wilson | Hall | Conklin | G. Wilson | Lazard | Ruckert | Becton | Tomlinson | Tippmann | Hanson | Turner |
| vs. WAS 12/24 | 5 12/24 | Siemian | Hall | Conklin | G. Wilson | Brownlee | Gipson ^{wr} | Becton | Tomlinson | Tippmann | Hanson | Warren |
| at CLV 12/28 | 12/28 | Siemian | Hall | Conklin | G. Wilson | Brownlee | Yeboah | Becton | Tomlinson | Tippmann | Hanson | Warren |
| at NE | 1/7 | Siemian | Hall | Conklin | G. Wilson | Brownlee | Gipson ^{wr} | Becton | Tomlinson | Tippmann Newman | | Warren |
| | | | | | | | | | | | | |

DEFENSIVE STARTERS

|) |] | ק ק | 2 | ק ק | 5 | 7 | 7 | 3 | 3 | 1 | 1 |
|---------|-------|---------------------|-----------|--------------------------|--------|--------------|-------------------------|--------------------|------|-------|-----------|
| vs. BUF | 9/11 | 9 | Jefferson | Franklin-Myers | Mosley | Qu. Williams | Amos ^s | Gardner | Reed | Adams | Whitehead |
| at DAL | 9/17 | Johnson Q. Williams | Jefferson | Jefferson Franklin-Myers | Mosley | Qu. Williams | Carter II ^{CB} | Gardner | Reed | Adams | Whitehead |
| vs. NE | 9/24 | Johnson Q. Williams | Jefferson | Jefferson Franklin-Myers | Mosley | Qu. Williams | Amos ^s | Gardner | Reed | Davis | Whitehead |
| Vs. KC | 10/1 | Johnson Q. Williams | Jefferson | Jefferson Franklin-Myers | Mosley | Qu. Williams | Carter II ^{CB} | Gardner | Reed | Amos | Whitehead |
| at DEN | 10/8 | Johnson Q. Williams | Jefferson | Jefferson Franklin-Myers | Mosley | Qu. Williams | Carter II ^{CB} | Gardner | Hall | Adams | Whitehead |
| vs. PHI | 10/15 | Johnson Q. Williams | Jefferson | Jefferson Franklin-Myers | Mosley | Qu. Williams | Carter II ^{CB} | Davis ^s | Hall | Adams | Whitehead |
| at NYG | 10/29 | Johnson Q. Williams | Jefferson | Jefferson Franklin-Myers | Mosley | Qu. Williams | Davis ^s | Gardner | Reed | Adams | Whitehead |
| vs. LAC | 11/6 | Johnson Q. Williams | Jefferson | Jefferson Franklin-Myers | Mosley | Qu. Williams | Davis ^s | Gardner | Reed | Adams | Whitehead |
| at LV | 11/12 | Johnson Q. Williams | Jefferson | Jefferson Franklin-Myers | Mosley | Qu. Williams | Sherwood | Gardner | Reed | Adams | Whitehead |
| at BUF | 11/19 | Johnson Q. Williams | Jefferson | Jefferson Franklin-Myers | Mosley | Qu. Williams | Echols ^{CB} | Gardner | Reed | Adams | Whitehead |
| vs. MIA | 11/24 | Johnson Q. Williams | Jefferson | Jefferson Franklin-Myers | Mosley | Qu. Williams | Davis ^s | Gardner | Reed | Adams | Whitehead |
| vs. ATL | 12/3 | Johnson Q. Williams | Jefferson | Jefferson Franklin-Myers | Mosley | Qu. Williams | Sherwood | Gardner | Reed | Adams | Whitehead |
| vs. HST | 12/10 | Johnson Q. Williams | Jefferson | Jefferson Franklin-Myers | Mosley | Qu. Williams | Carter II ^{CB} | Gardner | Reed | Adams | Whitehead |
| at MIA | 12/17 | Johnson Q. Williams | Jefferson | Franklin-Myers | Mosley | Qu. Williams | Clemons ^{DL} | Gardner | Reed | Adams | Whitehead |
| vs. WAS | 12/24 | Johnson Q. Williams | Thomas | Franklin-Myers | Mosley | Qu. Williams | Carter II ^{CB} | Gardner | Reed | Adams | Whitehead |
| at CLV | 12/28 | Johnson Q. Williams | Thomas | Franklin-Myers | Mosley | Qu. Williams | Carter II ^{CB} | Gardner | Reed | Adams | Whitehead |
| at NE | 1/7 | Johnson Q. Williams | Thomas | Franklin-Myers | Mosley | Qu. Williams | Sherwood | Gardner | Reed | Adams | Whitehead |
| | | | | | | | | | | | |

SEPTEMBER 2023

| Day Pos. | Player Transaction |
|----------|---|
| 12 QB | Aaron RodgersPlaced, Reserve/Injured |
| WR | Malik TaylorSigned, Practice Squad |
| LB | Caleb JohnsonReleased from Practice Squad |
| 16 WR | Irvin CharlesReleased |
| QВ | Tim Boyle Signed to Active Roster (From PS) |
| К | Austin SiebertSigned, Practice Squad |
| 20 WR | |
| DL | Tanzel SmartReleased from Practice Squad |
| 21 OL | Cedric OgbuehiSigned, Practice Squad |
| OL | Ryan SwobodaReleased from Practice Squad |
| 22 OL | Chris GlaserSigned, Practice Squad |
| RB | Xazavian Valladay .Released from Practice Squad |
| 23 OL | Duane BrownPlaced, Reserve/Injured |
| LB | Sam EguaveonSigned to Active Roster (From PS) |
| RB | Xazavian ValladaySigned, Practice Squad |
| 26 CB | Craig JamesReleased from Practice Squad |
| QB | Trevor SiemianSigned, Practice Squad |
| 30 K | Austin SeibertReleased from Practice Squad |
| DL | Tanzel SmartSigned, Practice Squad |

OCTOBER

| Day | Pos. | Player Transaction |
|-----|------|---|
| 3 | CB | Nehemiah Shelton.Released from Practice Squad |
| | OL | Chris GlaserReleased from Practice Squad |
| | OL | Cedric OgbuehiReleased from Practice Squad |
| | CB | Craig JamesSigned, Practice Squad |
| | CB | Tae HayesSigned, Practice Squad |
| | CB | Kalon BarnesSigned, Practice Squad |
| 5 | OL | Xavier NewmanSigned, Practice Squad |
| | OL | Adam PankeySigned, Practice Squad |
| 11 | OL | Alijah Vera-TuckerPlaced, Reserve/Injured |
| | WR | Irvin Charles Signed to Active Roster (From PS) |
| | OL | Dennis KellySigned, Practice Squad |
| | DL | Elerson SmithSigned, Practice Squad |
| | DL | Jalyn HolmesReleased from Practice Squad |
| 14 | CB | Justin HardeePlaced, Reserve/Injured |
| | OL | Carter WarrenActivated from Reserve/Injured |
| 18 | WR | Mecole Hardman JrTraded (KC) |
| 24 | S | Tyreque JonesReleased from Practice Squad |
| | WR | Lance McCutcheonSigned, Practice Squad |
| | DB | Jarrick Bernard-Converse Actived from Reserve/PUP |
| 31 | OL | Connor McGovernPlaced on Reserve/Injured |
| | OL | Wes SchweitzerPlaced on Reserve/Injured |
| | DL | Al WoodsPlaced on Reserve/Injured |
| | DL | Tanzel Smart Signed to Active Roster (From PS) |
| | OL | Dennis Kelly Signed to Active Roster (From PS) |
| | DL | Jalyn HolmesSigned to Practice Squad |
| | OL | Rodger SaffoldSigned to Practice Squad |
| | | |

NOVEMBER

| Day | Pos. | Player Transaction |
|-----|------|---|
| 1 | OL | Chris GlaserClaimed (DAL) |
| | DL | Bruce HectorSigned to Practice Squad |
| | DL | Elerson SmithReleased from Practice Squad |
| 6 | OL | Jason PoeReleased from Practice Squad |
| | OL | Jacob HansonSigned to Practice Squad |
| 7 | DL | Perrion WinfreySigned to Practice Squad |
| | DL | Bruce HectorReleased from Practice Squad |
| 14 | DL | Tanzel SmartReleased |
| | OL | Austin DeculusClaimed (HST) |
| | RB | Michael CarterReleased |
| 15 | DB | Craig JamesReleased from Practice Squad |
| | DL | Tanzel SmartSigned to Practice Squad |
| 19 | DL | Tanzel Smart Signed to Active Roster (From PS) |
| 20 | DL | Tanzel SmartReleased |
| 20 | QВ | Trevor SiemianSigned to Active Roster (From PS) |
| | S | Craig James Signed to Practice Squad |
| 21 | DL | Tanzel SmartSigned to Practice Squad |
| 22 | OL | Dennis KellyReleased |
| 23 | OL | Chris GlaserReleased |
| | OL | Duane BrownActivated from Reserve/Injured |
| | OL | Xavier NewmanSigned to Active Roster (From PS) |
| 27 | OL | Chris GlaserSigned to Practice Squad |
| 28 | CB | Anthony BrownSigned to Practice Squad |
| | CB | Craig JamesReleased from Practice Squad |
| | | = : |

DECEMBER

| Day | Pos. | Player Transaction |
|-----|------|--|
| 2 | OL | Xavier NewmanReleased |
| | S | Adrian AmosReleased |
| | OL | Wes Schweitzer. Activated from Reserve/Injured |
| | CB | Justin HardeeActivated from Reserve/Injured |
| 4 | DL | Perrion Winfrey Placed on Practice Squad Reserve/Injured |
| | DL | Bruce HectorSigned to Practice Squad |
| 5 | QΒ | Brett RypienSigned off SEA Practice Squad |
| | QΒ | Tim BoyleReleased |
| | OL | Xavier NewmanSigned to Practice Squad |
| | DL | Tanzel Smart Placed on Practice Squad Reserve/Injured |
| 6 | TE | Kenny Yeboah Actived from Reserve/Injured |
| | TE | C.J. UzomahPlaced on Reserve/Injured |
| 9 | OL | Jacob Hanson Signed to Active Roster (From PS) |
| | OL | Wes SchweitzerPlaced on Reserve/Injured |
| 13 | OL | Obinna EzeSigned, Practice Squad |
| 16 | LB | Zaire BarnesPlaced on Reserve/Injured |
| | OL | Xavier Newman Signed to Active Roster (From PS) |
| 19 | DL | Jalyn Holmes Signed to Active Roster (From PS) |
| | DL | Quinton Jefferson Placed on Reserve/Injured |
| | DL | Stephen JonesSigned to Practice Squad |
| | RB | Jacques PatrickSigned to Practice Squad |
| 20 | QΒ | Aaron RodgersActivated from Reserve/Injured |
| | FB | Nick BawdenReleased |
| 23 | FB | Nick BawdenSigned to Practice Squad |
| | CB | Kalon BarnesReleased from Practice Squad |
| 27 | OL | Duane BrownPlaced on Reserve/Injured |
| | TE | Zack Kuntz Signed to Active Roster (From PS) |
| | | |

K Austin Seibert.....Signed to Practice Squad

| J | AN | IUARY 2024 | M | 1A) | / |
|------------------|----------|---|-----|----------|--|
| | | Player Transaction | Day | y Pos. | Player Transaction |
| 2 | OL | Rodger SaffoldRealeased from Practice Squad | 3 | CB | Shemar Bartholomew Signed, Undrafted Free Agent |
| 3 | OL | Vitaliy GurmanSigned to Practice Squad | | | Tyler HarrellSigned, Undrafted Free Agent |
| | RB | Dalvin CookReleased | | DL | Tyreek Johnson Signed, Undrafted Free Agent |
| 6 | QB | Zach WilsonPlaced on Reserve/Injured | | DL | Braiden McGregor. Signed, Undrafted Free Agent |
| | OL | Jacob HansonPlaced on Reserve/Injured | | TE | Lincoln Sefcik Signed, Undrafted Free Agent |
| | TE | Jeremy RuckertPlaced on Reserve/Injured | | OL | Willie TylerSigned, Undrafted Free Agent |
| | OL DL | Chris Glaser Signed to Active Roster (From PS) Bruce Hector Signed to Active Roster (From PS) | | S QB | Al Blades Jr Signed, Undrafted Free Agent Peewee Jarrett Signed, Undrafted Free Agent |
| | LB | Marcelino McCrary–BallSigned to Active Roster (From PS) | | СВ | Myles Jones Signed, Undrafted Free Agent |
| | RB | Xazavian Valladay Signed to Active Roster (From | | S | Jarius Monroe Signed, Undrafted Free Agent |
| PS) | | Adzavian validady signed to Active Noster (176111 | | LB | Jackson Sirmon Signed, Undrafted Free Agent |
| 6 | | Malik TaylorSigned to Reserve/Future | | DL | Eric Watts Signed, Undrafted Free Agent |
| | | Lance McCutcheon Signed to Reserve/Future | | LB | Jimmy Ciarlo Signed, Undrafted Free Agent |
| | DL | Stephen JonesSigned to Reserve/Future | | LB | Tre Jenkins Signed, Undrafted Free Agent |
| | DL | Marquiss SpencerSigned to Reserve/Future | | OL | Brady Latham Signed, Undrafted Free Agent |
| | OL | Vitaliy GurmanSigned to Reserve/Future | | WR | Marcus RileySigned, Undrafted Free Agent |
| | RB | Jacques PatrickSigned to Reserve/Future | | DL | Leonard Taylor III Signed, Undrafted Free Agent |
| | OL | Eze ObinnaSigned to Reserve/Future | 6 | QΒ | Andrew PeasleySigned, Undrafed Free Agent |
| | CB | Tae HayesSigned to Reserve/Future | | QΒ | Colby Suits Signed, Undrafted Free Agent |
| | K | Austin SeibertSigned to Reserve/Future | | DB | Brandon Codrington Signed, Undrafted Free Agent |
| | FB | Nick BawdenSigned to Reserve/Future | | QΒ | Peewee JarrettWaived |
| | DL | Tanzel SmartSigned to Reserve/Future | | LB | Tre JenkinsWaived |
| | D | DIIADV | 47 | DL | Manny JonesWaived |
| | | RUARY | 13 | | Hamze El Zayat Signed, Undrafted Free Agent |
| _ | | Player Transaction | | RB | Maarkese Stepp Signed, Undrafted Free Agent |
| 16 | LB | Maalik HallReleased | | DL RB | Marquiss SpencerReleased Jacques PatrickReleased |
| M | ΙΛΙ | RCH | 77 | TE | Kevin Foelsch Signed, Undrafted Free Agent |
| | | | | QB | Colby SuitsReleased |
| рау 12 | | Player Transaction Chuck Clark Signed, Free Agent | 29 | ŘВ | Tarik Cohen Signed, Free Agent |
| 12 | TE | Kenny YeboahSigned, Free Agent | | RB | Markese SteppReleased |
| 13 | | CJ UzomahReleased | | UN | E |
| | OL | Jake HansonSigned, Free Agent | | | _ |
| 14 | | Thomas MorsteadSigned, Free Agent | | | Player Transaction |
| | DL | Leki Fotu Signed, Free Agent | | DL | Tyreek JohnsonReleased |
| | DL | Javon Kinlaw Signed, Free Agent | | DL OL | Takkarist McKinleySigned, Free Agent Vitaliy GurmanReleased |
| | OL | John Simpson Signed, Free Agent | 20 | OL | Kohl LevaoSigned, Free Agent |
| | QΒ | Tyrod TaylorSigned, Free Agent | 74 | CB | Tae HayesReleased |
| | OL | Morgan MosesAcquired via Trade (BLT) | | | |
| 16 | | Greg ZuerleinSigned, Free Agent | | UĽ | Y |
| 18 | | Tyron Smith Signed, Free Agent | | | Player Transaction |
| | | Mike WilliamsSigned, Free Agent | 18 | WR | Tyler HarrellPlaced, NFI |
| | DL | Solomon ThomasSigned, Free Agent | | QB | Jordan TravisPlaced, NFI |
| 26 | DL | Jalyn Holmes Signed, Free Agent | | FB | Nick BawdenPlaced, PUP |
| Δ | PR | RIL | | | Mike WilliamsPlaced, PUP |
| | | Player Transaction | | DL | Leonard TaylorPlaced, PUP |
| рау 1 | DE | Haason ReddickAcquired via Trade (PHI) | | CB | Nehemiah SheltonSigned, Free Agent |
| 25 | OL | Olu FashanuDrafted (Round One, Pick 11) | 25 | QB | Ben BryantSigned, Free Agent Haason ReddickPlaced, Reserve/Did Not Report |
| | | Malachi Corely Drafted (Round Two, Pick 65) | 77 | DL CB | Nehemiah SheltonReleased |
| 27 | | Braelon Allen Drafted (Round Four, Pick 134) | ۷/ | QВ | Ben BryantReleased |
| | QB | Jordan Travis Drafted (Round Five, Pick 171) | | СВ | Kendall Sheffield Signed, Free Agent |
| | RB | Isaiah Davis Drafted (Round Five, Pick 173) | | QB | Ben Bryant Signed, Free Agent |
| | CB | Qwan'tez StiggersDrafted (Round Five, Pick 176) | 29 | FB | Nick BawdenActivated off PUP |
| | S | Jaylen KeyDrafted (Round 7, Pick 257) | | FB | Nick BawdenReleased |
| | | | | | |

TE Anthony Firkser......Signed, Free Agent

AUGUST

| Day | Pos. | Player | Transaction |
|-----|------|-----------------|-------------------------|
| 1 | RB | Tarik Cohen | Placed, Reserve/Retired |
| 2 | TE | Kevin Foelsch | Released |
| | WR | Marcus Riley | Released |
| | WR | Brandon Smith | Signed, Free Agent |
| | CB | Tre Swilling | Signed, Free Agent |
| | WR | Isaiah Winstead | Signed, Free Agent |