

ICICI Bank – Corporate APIs

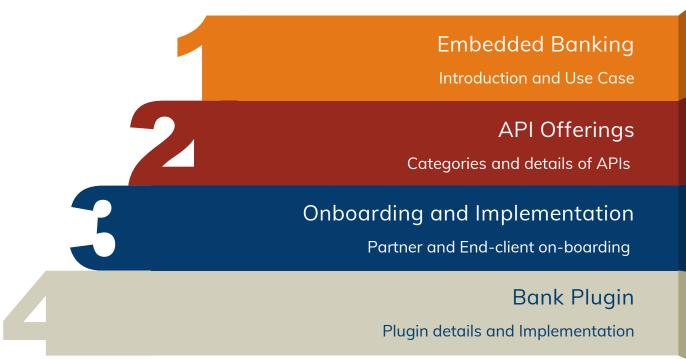
January 3, 2023

Table of Contents

ICICI Bank API Solutions

Embedded Banking

Bank Plugin





Embedded Banking API

Extending ICICI Bank services to end client (retail/corporate) through partners

Provide



Aggregate

Distribute

Experience



Provides core banking products and payment collection APIs



Fintech /Aggregator

Account opening, payments and collections APIs allows Fintech and Aggregators to offer services using their own UI



TSP / ERP service provider

Provide comprehensive banking solution suite embedded in ERP software



e-comm, platform

Provides merchants who use its online storefront product with a preintegrated deposit account, money movement capabilities and an intelligent administrative dashboard

Retail, SME, Corporates

Get modernized, contextualized, financial offerings

Incremental Revenue

Improved customer engagement

Increase cash flow with faster settlement

Comprehensive product offerings

Automation of operational tasks

Innovate or create new products or services



Use Case – Embedded Banking

Problem Statement - Unavailability of digital banking in the micro markets due to lack of technology infrastructure with societies & co-operative banks Use Case – On-boarding merchants on UPI collection services through credit societies and co-op banks



Partner

Bank provides UPI

Collection APIs to Fintech

Fintech Partner

(Vendor to Credit Societies/ Co-op banks)

Fintech partner builds technology infrastructure and extends UPI based collection solutions for Co-op banks

Partner has developed an app to onboard credit society using ICICI Bank **APIs**

E E E E E

Credit Society / Co-op. Banks

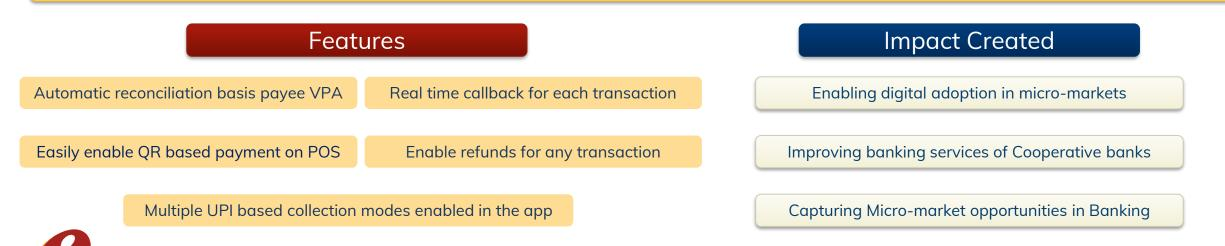
These societies and banks onboard Merchants and provide POS machines using Fintech Partner's infrastructure

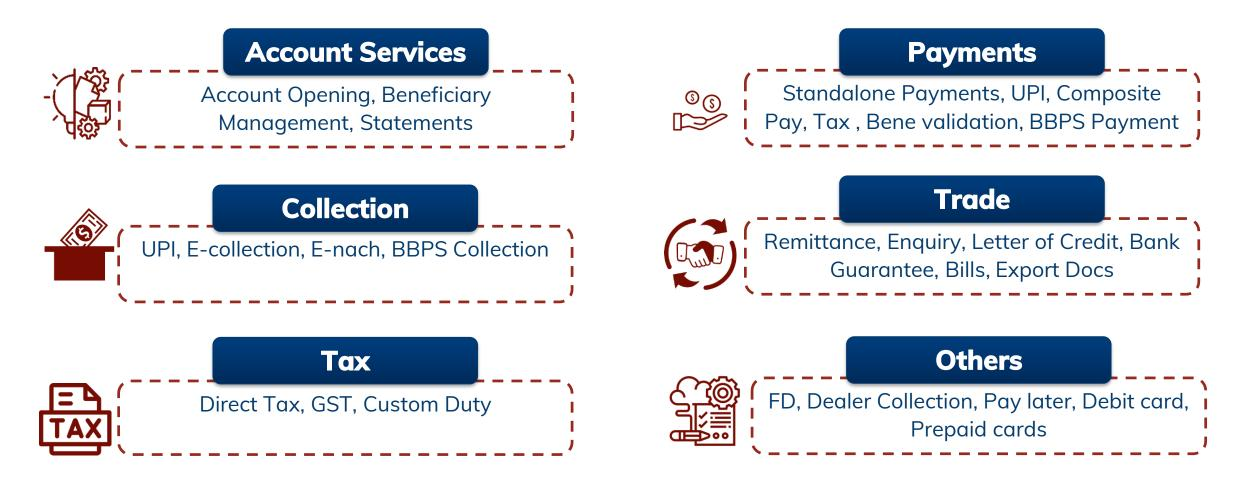


Merchants

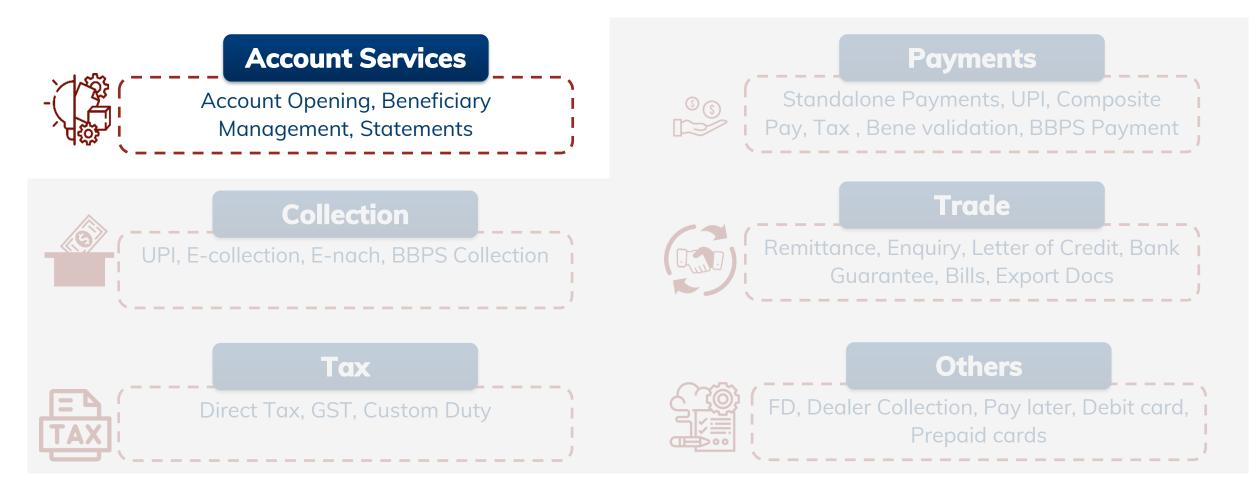
Merchants can now avail multiple UPI payment modes to collect money from their customers

In 1st year the Fintech Partner on-boarded more than 200 societies on UPI collection











1/2 Account Opening API

Redirection to ICICI Bank Portal (API Integration)

- Customer registers on Partner's portal
- Clicks on ICICI Bank's banner and get redirected to ICICI Bank Portal
- Basic customer details are pre-filled as captured from Partner's portal
- Customer can choose their own account number at the end of the journey on ICICI Bank Portal
- Account is activated after ICICI Bank Official visits the premises of the customer
- Account gets successfully opened and the same is communicated to the client



Dedicated relationship manager assigned to the company to hand hold with account opening

2/2 Account Services API

Registration

User Registration

Register a User ID to avail Internet Banking Payment API services (Existing workflows applicable)

Registration Status

Check status of user registration.

De-registration

Deregister User ID from API

Linked Account Validation

Validate accounts linked, its type and status against a user

Account Services

Bank Statement

Fetch bank statement of an account for a specific time period. Limted to 2000 transaction records.

Bank Statement Pagination

Fetch bank statement of an account in case of more than 2000 records, 200 records fetched per trigger.

Balance fetch

Fetch the balance of an account.

Mobile Fetch

Fetch mobile number linked with bank account.

Beneficiary Management

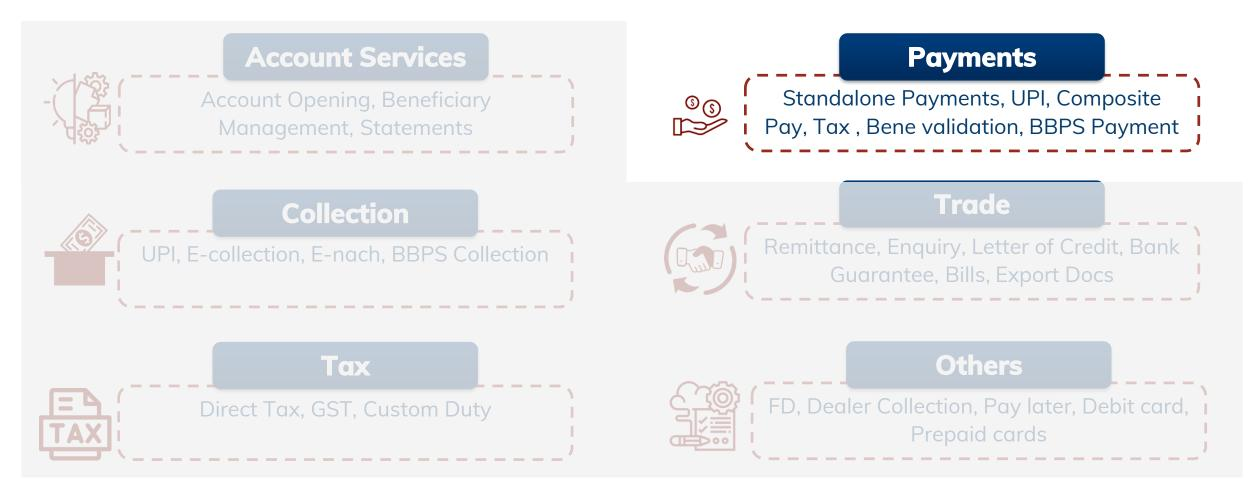
Beneficiary Registration

Register beneficiary before payment Mandatory for nodal accounts

Beneficiary Validation

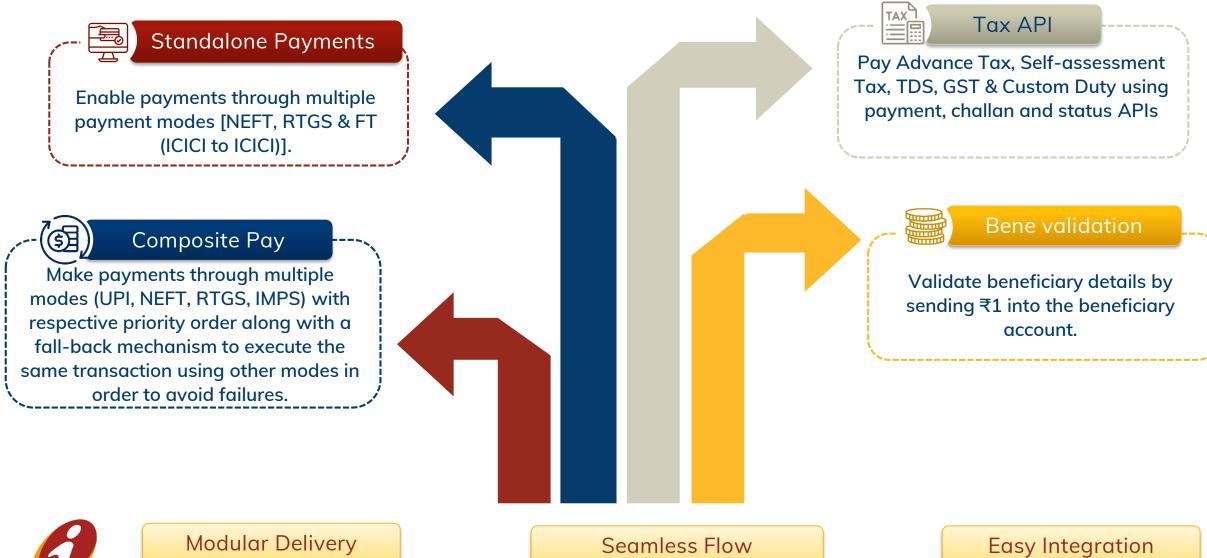
Validate beneficiary before making payment. Mandatory for merchants transacting from Nodal account.



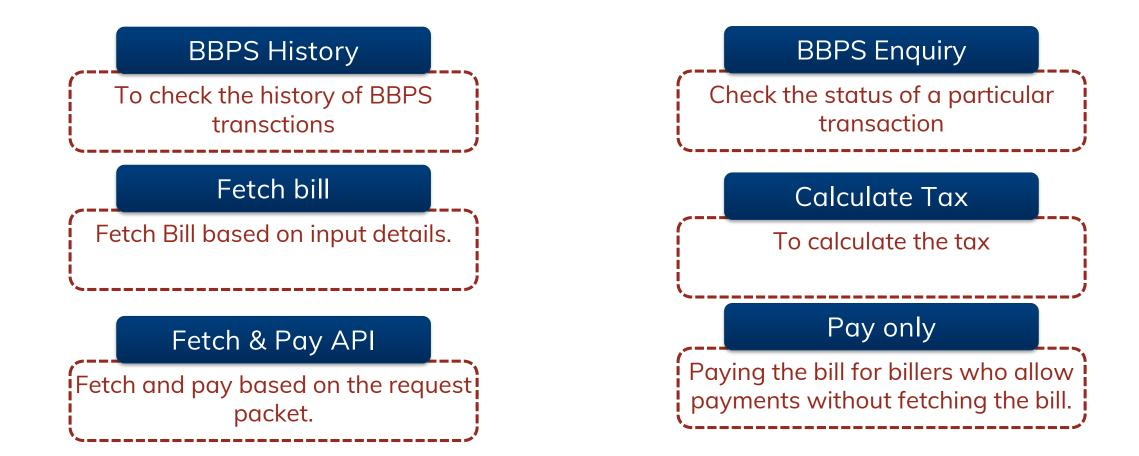




1/3 Payments API



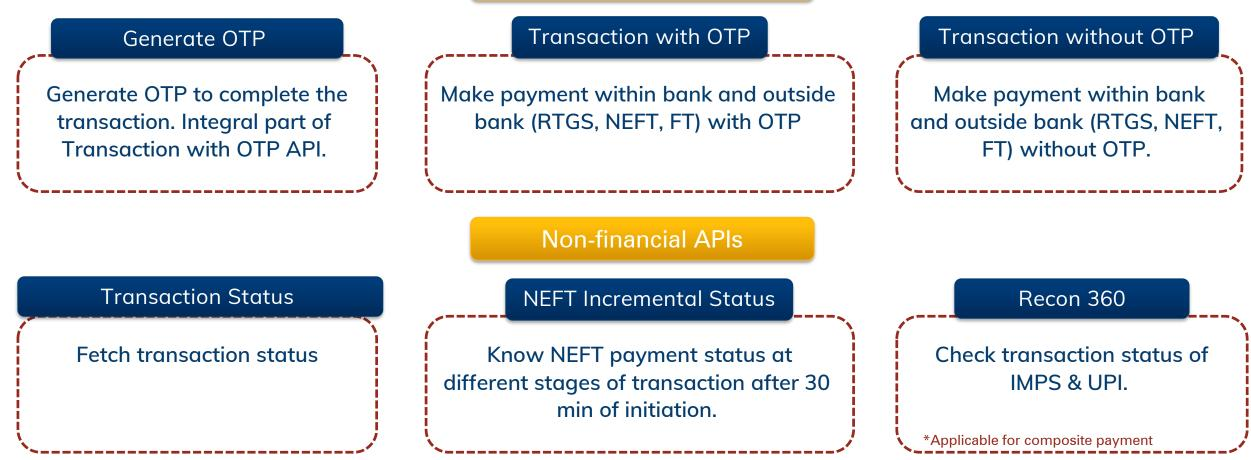
2/3 BBPS Payments API



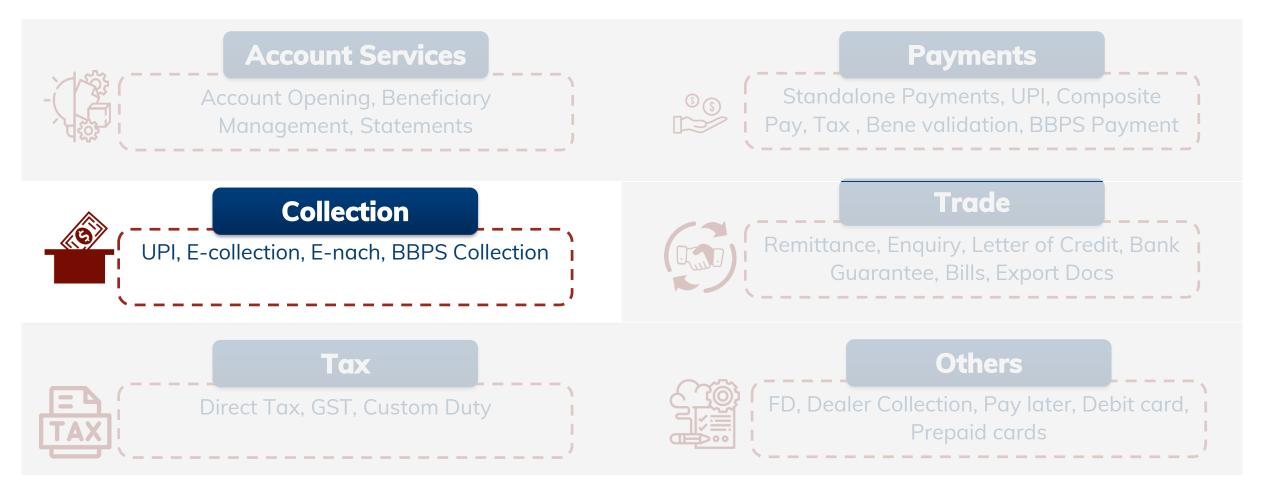


3/3 Value added Payment APIs











1/2 UPI Collection

QR/Intent API Generate QR using QR API and can choose to validate their client's accounts Collect pay API Raise collect pay request on their customer's VPA/PSP app

Transaction status API Status of transaction to merchant

DMO API Onboard your end clients & extend UPI API facilities Mandate API Manage auto-debit transactions

Cash@POS

Used by merchants to facilitate cash withdrawal via UPI Call-back API This API facilitates final transaction response posted by ICICI Bank to Merchant's callback URL Refund API Use this API to initiate refunds of the transactions

Dynamic VPA with validation

This API is to be used when customers want to make payment to merchants using dynamic VPA. Merchant to validate dynamic part of dynamic VPA at their end



2/2 Collection API

e-Collection

Collection solution to solve reconciliation of funds

Message holding capability for faster returns Real Time Decision Making for retention of funds Credit is processed for Accept Response & returned for Reject Response

Multi payment modes for receiving payment

Reconciliation made easy for corporates

Choice of receiving bank validated transactions

Enhanced reports on Credit Information

MIS available in text, excel and xml formats

Customized MIS over email, Host to Host or API channels

e-NACH

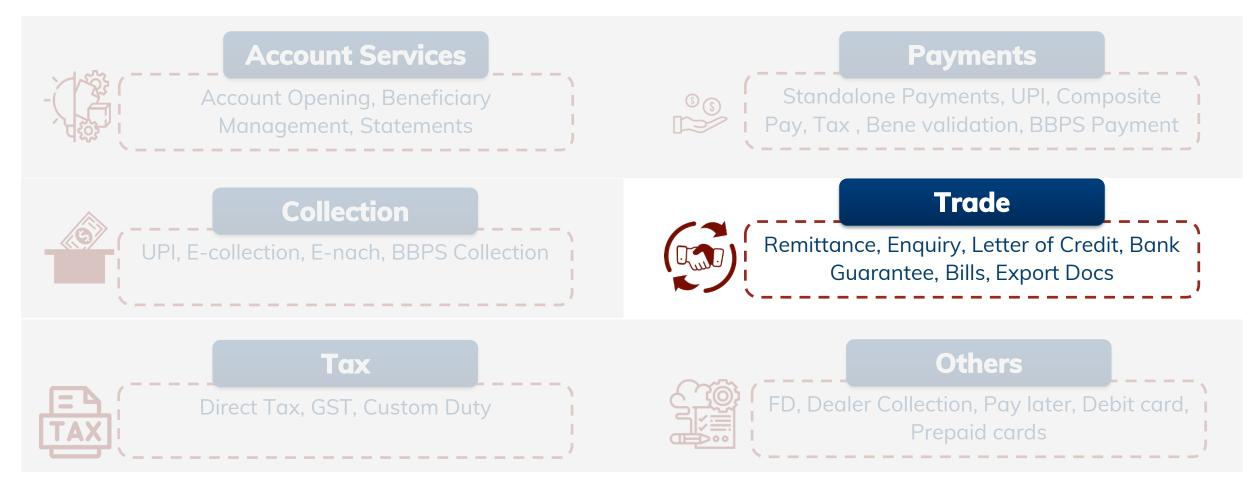
Make mandate registration for auto debit from other bank accounts

Reduce TAT by invoking E-Mandate API with Internet banking & Debit Card authentication

BBPS (BOU)

Enable any business to collect recurring bill

Smooth and easy reconciliation using NPCI dashboard and customizable MIS





Trade APIs



Outward remittance

Raise remittance request for

- Direct Import
- Advance against Import
- Non Trade remittances



LC issuance and Amendment

- Issuance limit & FD backed •
- Amendment ٠
- Tracking status •



Bill Acceptance and Payment ____

- Make payments on due date ٠
- Inquiry API Track status



Bank Guarantees

Verify BGs received by BG beneficiaries



Export Docs

- Bill Lodgment & Regularization
- Direct exports
- Advance payment ٠



Enquiry

Fetch Limit

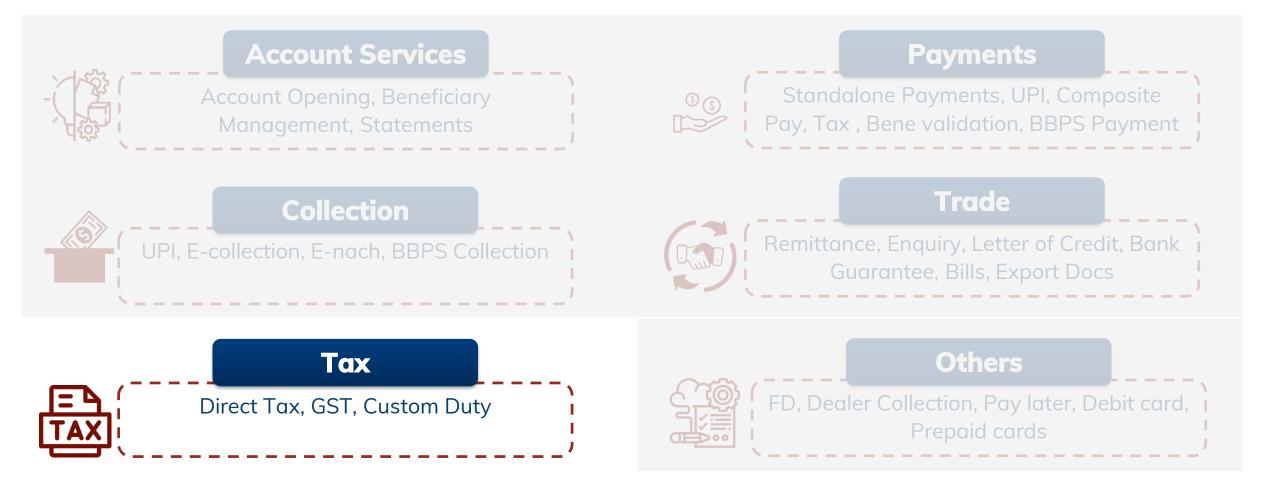
•

•

•

- FD
- **Transaction Status**







Tax APIs

Direct Tax APIs

Payment API Make direct tax payments

Challan Download API Download challan PDF for successful payments

Double Verification API

To check the status of transactions in case of time out / connection error



GST APIs

Fetch API

Retrieve all transactions created at GST portal

Payments API

To make GST payment for selected transactions retrieved using fetch

Debit Advice Download API

Download debit advice for successful payments

Refetch API

In case transactions previously retrieved once but pending for payment and not stored at customer end, they can initiate refetch request for those pending transactions

Double Verification API

To check the status of transactions in case of time out / connection error

Custom Duty APIs

Fetch API

Retrieve all transactions created at ICEGATE portal

Payments API

To make Custom Duty payment for selected transactions retrieved using fetch API

Debit Advice Download API

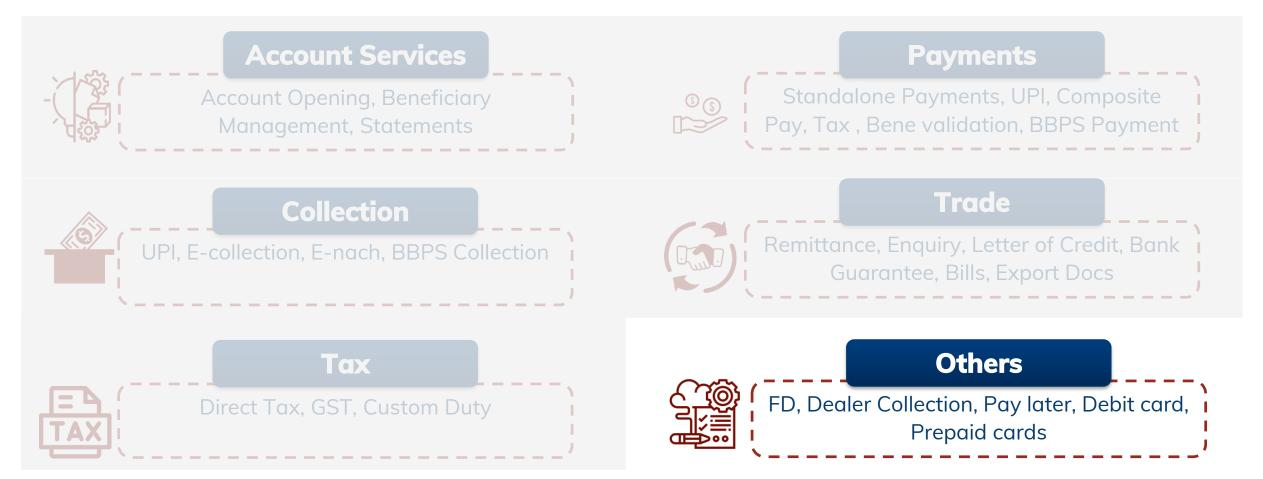
Download debit advice for successful payments

Refetch API

In case transactions previously retrieved once but pending for payment and not stored at customer end, they can initiate refetch request for those pending transactions

Double Verification API

To check the status of transactions in case of time out / connection error





Other services

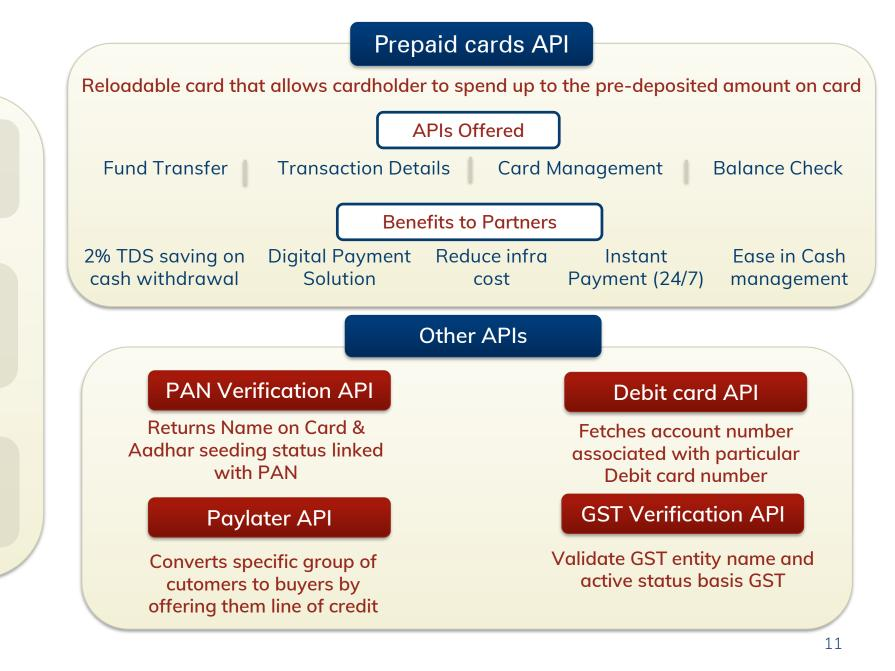
FD API

FD Create API Create different types of Fixed Deposits using FD create API

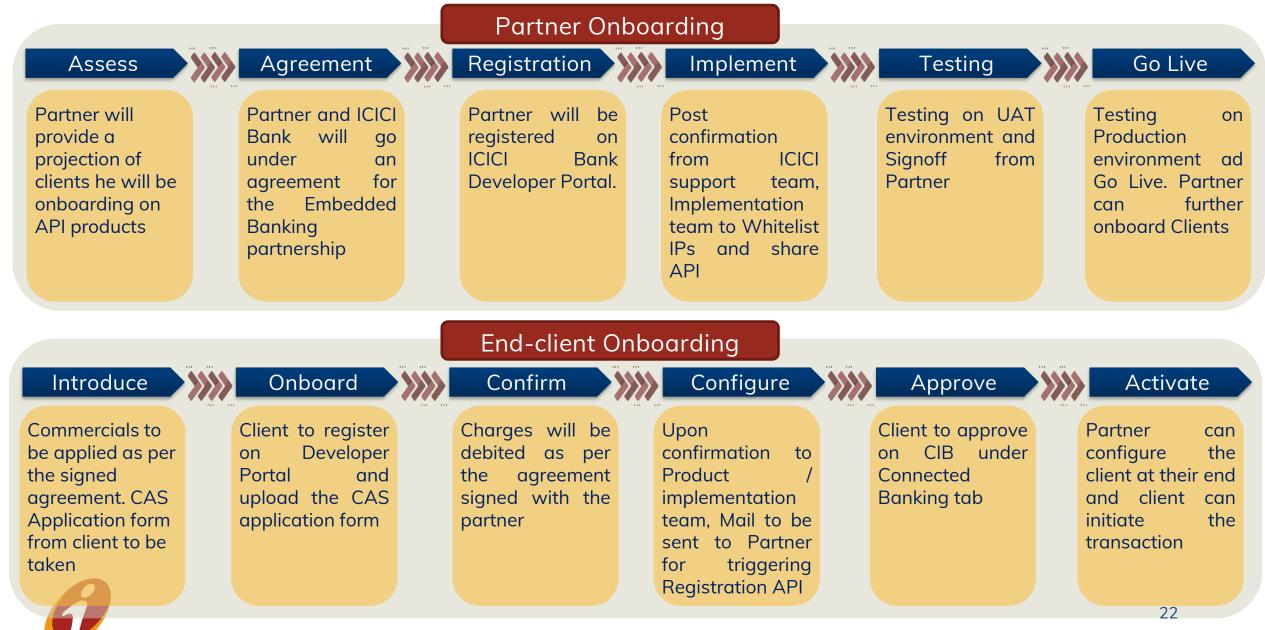
FD Fetch API Fetch all the Fixed deposits with Maturity Amount, Maturity Date & Interest Rate.

FD Liquidation API

Close the Fixed Deposits created using FD liquidation API



On-boarding and Implementation



Please get in touch with your relationship manager or <u>click here</u> and select Embedded Banking / Corporate API Suite



Bank Plugin

Bank Plugin

Plug-n-Play Banking solution to integrate with Tally

Instant paperless registration process

Real-time Plug-n-Play Banking solution

Real time API integration with Tally

Simple Do-It-Yourself onboarding process

<u> </u>	
<u> </u>	
<u> </u>	
=	

Auto-reconciliation of banking transactions in Tally Prime



Business payments directly from Tally Prime platform





Collections through virtual account no with auto-reconciliation in Tally Prime (On request)



Check Account Balance and fetch Account Statement on Tally Prime platform

...to innovate | scale | extend



Bank Plugin Implementation

Initiation	 Visit <u>www.bankplugin.com</u> & select Tally Bank Plugin Click on "Register Now" button
Registration	• Fill in the form and complete registration
Activate	Activate your subscription
Payment	Select your plan and make payment
Download	Download the plugin file and extract files
Install	 Install the plugin using "TDL and Add ons" option in Help section
Login	Login into ICICI Account from Tally and register CIB User
Experience	 Initiate payments, fetch statement and

Contact your RM or schedule a demo at your chosen time by clicking <u>here</u>



Thank you

